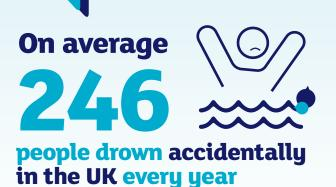
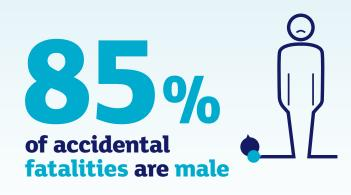
Key Water Safety Statistics...










of accidental drownings happen at coastal waters



of those who accidentally drown had no intention of entering the water



accidental drownings in the home between 2017-2019. Six of these were children under six years old





Note on data: Data is based on a three year average (2017 – 2019) from the WAID database. Accidental refers to both accidental and natural cause outcome

The Royal Society for the Prevention of Accidents

00

Key Water Safety Statistics

On average 24,6





0 0

ē

of accidental drownings

happen at coastal waters

00

 \bigcirc

• There were 29 accidental drownings

in the home between 2017-2019. Six of these were children under six years old



of those who accidentally drown had no intention entering the water





Note on data: Data is based on a three year average (2017 – 2019) from the WAID database. Accidental refers to both accidental and natural cause outcome