Mersey Gateway and Silver Jubilee Bridge statistics

**JANUARY TO MARCH 2025** 

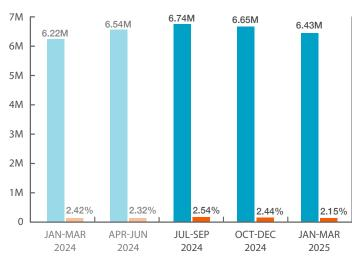
#### **DURING JANUARY TO MARCH 2025:**

- BUSIEST JANUARY MARCH PERIOD EVER 6.43 million journeys were made over the Mersey Gateway and Silver Jubilee Bridges in January March 2025, making it the busiest first quarter ever
- SILVER JUBILEE BRIDGE BREAKS NEW QUARTERLY RECORD with over 1.03 million journeys made between January March 2025
- MORE CUSTOMERS CHOOSING TO REGISTER WITH MERSEYFLOW AND USE THE AUTO TOP-UP SYSTEM THAN EVER shown by almost 94% of customers using digital or automated payment methods
- PCNs DECREASED SLIGHTLY AS A % OF OVERALL JOURNEYS over 97.8% of journeys were paid for on time

All revenue, either from tolls/charges or PCNs, contributes towards payment for the Mersey Gateway Bridge.

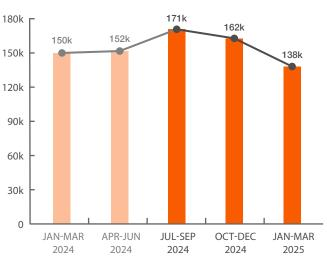
#### Year on year traffic increases

#### Total journeys and number of PCNs issued



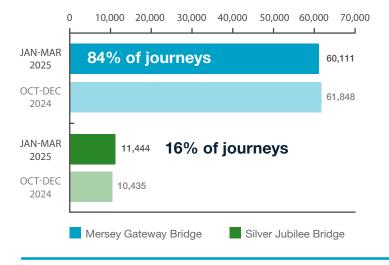
## PCNs continue to drop year on year

#### PCNs issued



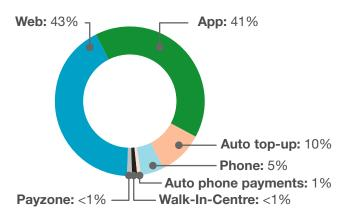
#### Bridge usage from January - March 2025

#### Average number of journeys per day



#### Payment methods January - March 2025

## Almost 94% of payments made via digital or automated channels



### Total journeys and Penalty Charge Notices (PCNs)

## Over 97.8% of customers paid their toll/charge on time

# Total journeys (2024 – 2025) October 2024: 2.34M November: 2.23M December: 2.08M January 2025: 2.05M February: 2.05M

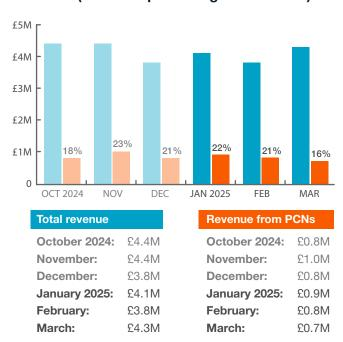
March:

(2024 – 2025)	
October 2024:	35k
November:	74k
December:	53k
January 2025:	50k

February:

March:

#### Revenue (total and percentage from PCNs)





2.33M



37k

51k

