
Axel Scheffler's H RA THE GRUFFALO and Friends Activity Pack Axel Scheffler's and Friends





Children's Books How to Draw the Gruffalo and Friends © Julia Donaldson and Axel Scheffler 2023 - Macmillan Children's Books

MACMILLAN



Look at the pictures below to learn how to draw the Gruffalo. Trace the grey lines to practise as you go.

C 4 Draw the Gruffalo's back. Then give him a 5 Add two knobbly knees. Draw them round tummy. Leave a gap for the leg. at an angle to make it look like the 1 Start by drawing two horns. These will 2 Draw two ears, with a line in each. Then 60 Gruffalo is walking. be on top of the Gruffalo's head, so leave draw the back of the Gruffalo's head. plenty of room below them. Top Tip! When drawing the Gruffalo's body, make your lines a little zigzagged. It will make him look really furry! 6 Then draw the rest of the legs and feet. 7 Draw two curved lines either side \mathfrak{Z} Now draw the head shape. This bit They look a bit like woolly socks. Leave a of the qap you left in step 6. Add is tricky! Give him a blobby nose, gap for the Gruffalo's tail. a feathery end to finish the tail. a pointed chin and a big curved jaw.





\$ Draw the Gruffalo's arms. Leave space to draw his hand under his chin.



10 Now you have the basic Gruffalo shape, add the details. Draw claws and add prickles along his back.



9 Now add the hands. Draw one finger extended, as if the Gruffalo is making a "Shh!" sound.



11 Draw the eyebrows at an angle and add two eyes. Give the Gruffalo a tuft of hair between his horns.



12 Give the Gruffalo a big grin! Then add one big tusk and some square-shaped teeth.



13 Finish your Gruffalo by adding fur and whiskers.

Practice Makes Perfect When you draw your own Gruffalo pictures, you can change the way you draw the eyebrows and eyes to show how he's feeling.



Surprised

sad



In the story, the Gruffalo has orange eyes, purple prickles and a green wart. But you can colour him in any colours you like! Top Tip!

K

Use a black felt tip to draw over the lines when you've finished colouring in the Gruffalo.

The Big Bad Mouse

Often, descriptions in the story tell you what a character looks like. Here's the description of the Big Bad Mouse that the Gruffalo's Child is scared of:



"The Big Bad Mouse is terribly strong And his scaly tail is terribly long. His eyes are like pools of terrible fire And his terrible whiskers are tougher than wire."



Finish the sentences to make up your own descriptions of the Big Bad Mouse. You can pick from the list of words below or make up your own!

			the second s	Statement of the local division in which the local division in which the local division is not the local division of the local division in the local divis	and the second	
0		0	short blue		0	
0	0			0	0	

The Big Bad Mouse

The Big Bad Mouse has

_____ ears.

has _____ eyes.

GRUFFALO

The Big Bad Mouse

has _____ fur.

The Big Bad Mouse's tail is _____.

The Big Bad Mouse has

Now, draw your version of the Big Bad Mouse, using your new descriptions.




Is your Big Bad Mouse more or less seary than the one in the story?



A Perfect Potion

Can you find the ingredients thrown into the witch's cauldron by the cat, the dog, the bird and the frog?



Iow to Draw the Gruffalo and Friends © Julia Donaldson and Axel Scheffler 2023 – Macmillan Children's Books



Ocean Animals

The snail and the whale see lots of animals in the ocean. Bring the watery world to life by filling the page with lots of ocean animals.









To GEORGE

The Kindest Giant

The animals give George a crown for being the kindest giant in town. Draw and colour to finish the crown. You could add sparkly gems, patterns or a velvet lining – it's up to you!





Animal Chaos


The wise old man tells the little old lady to bring four animals into her home! Add colour to bring them to life. can you imagine what it would be like living with so many animals in your house?

Monkey Puzzle

Axel Scheffler drew lots of versions of the butterfly before landing on the one you see in the picture book.



Can you finish the other half of the butterfly below? The wings should match.



MACMILLAN

Children's Books



How to Draw the Gruffalo and Friends © Julia Donaldson and Axel Scheffler 2023 – Macmillan Children's Books

nything! Sketch it es below.	Children's Boo
2 Who are your characters?	7 Where do they go?
4	8 What happens next? 9
6	10 How does the story end? Top Tip!
	your drawings into a mini book, like I sometimes do!
r	4

How to Draw the Gruffalo and Friends © Julia Donaldson and Axel Scheffler 2023 – Macmillan Children's Books