






When Ruth Mary the tooth fairy is on her adventure, she meets lots of jungle animals! Can you colour in this picture of the snappy, hungry crocodile?










Make a Tooth Fairy Wand

Ruth Mary the tooth fairy has a magical wand. Follow these instructions and make your very own tooth fairy wand!







You will need:

A pencil

Tracing paper

A glow stick

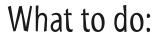
Coloured card

Safety scissors

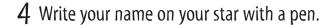
Sticky tape

A pen

Glue



- Use a pencil to trace this star onto tracing paper. Glue it onto a piece of card and then use your safety scissors to carefully cut it out to make a stencil.
- 2 Draw around the stencil onto another piece of coloured card.
- 3 Carefully cut out your star.



- 5 To make the wand, use sticky tape to fix your star to the end of a glow stick.
- 6 Bend the stick to make your wand glow.



