# 🚺 Irish Life



# Solvency and Financial Condition Report Irish Life Group Limited 2022

Helping people build better futures

# CONTENTS



## SUMMARY

Α.	BUSINESS AND PERFORMANCE	5
A.1	Business	5
A.2	Underwriting Performance	7
A.3	Investment Performance	7
A.4	Performance of other activities	7
A.5	Any other information	7
В.	SYSTEM OF GOVERNANCE	8
B.1	General Information on the System of Governance	8
B.2	Fit and proper requirements	15
B.3	Risk management system including the own risk and solvency assessment	16
B.4	Internal control system	21
B.5	Internal audit function	22
B.6	Actuarial Function	22
B.7	Outsourcing	22
B.8	Any Other Information	22
c.	RISK PROFILE	23
C.1	Underwriting risk	24
C.2	Market risk	25
C.3	Credit risk	27
C.4	Liquidity risk	28
C.5	Operational risk	29
C.6	Other material risks	30
C.7	Any other information	30
D.	VALUATION FOR SOLVENCY PURPOSES	31
D.1	Assets	31
D.2	Technical provisions	40
D.3	Other liabilities	42
D.4	Alternative methods for valuation	48
D.5	Any other information	48

Ε.	CAPITAL N	ANAGEMENT	49
E.1	Own Fund	S	49
E.2	Solvency ( risk modu	Capital Requirement split by le	54
E.3		ation based sub-module in ation of the Solvency Capital ent	56
E.4		s between standard formula Iternal model used	56
E.5	Capital Re	oliance with the Minimum quirement and non-compliance olvency Capital Requirement	56
E.6	Any other	information	56
GLO	SSARY		57
APP	ENDIX		59
Appe	endix 1	Web addresses for ILG insurance subsidiaries' SFCRs	59
Арре	endix 2	Balance Sheet	60
Appe	endix 3	Premiums, claims, expenses by line of business (non life)	62
Appe	endix 4	Premiums, claims, expenses by line of business (life)	63
Appe	endix 5	Impact of long term guarantees measures and transitionals	64
Арре	endix 6	Own Funds	65
Арре	endix 7	Solvency Capital requirement for groups using the standard formula and partial internal model	66
Арре	endix 8	Undertakings in the scope of the group	67

SUMMARY



## Purpose of the solvency and financial condition report

This report will help you better understand our regulatory capital and financial position following the European-wide Solvency II regulations introduced on 1 January 2016. To help your understanding, the appendices to this report also detail seven specific Quantitative Reporting Templates (QRTs) in the predefined format required under the regulations. The specifics of these templates are discussed in more detail across various sections of this report including sections A.2 (Underwriting Performance), A.3 (Investment Performance), D (Valuation for Solvency Purposes) and E (Capital Management).

It also covers how we are run, as well as a description of our business and performance, system of governance, risk profile, valuation for Solvency II purposes and our approach to capital management.

## **Company Information**

Effective 1 January 2021, Irish Life Group Limited ('the Company', 'ILG', 'we') became a regulated Solvency II insurance holding company. The Company is the parent company of a group of Irish companies ('the Group'), including two insurance companies whose principal activity during the year was the transacting of long-term life and health assurance. In addition, the Company owns a number of service companies, brokerages and other related companies.

## **Business and Performance Summary**

We have detailed our financial performance in section A (Business and Performance).

The Company is a holding company and conducts no insurance business itself. It operates through a number of subsidiary companies based in Ireland. These subsidiary companies are separately regulated by the Central Bank of Ireland (CBI). The Company's main source of income is dividend receipts from its subsidiaries, along with loan interest received and income from its invested assets.

The Company does not prepare consolidated financial statements. Where financial statement data is required under the Solvency II regulations, it will provide aggregated data prepared on a Canadian International Financial Reporting Standards (C-IFRS) basis for the companies within ILG.

There are no material differences between the scope of the data provided under C-IFRS and the scope of the Group as determined under Article 335 of the Delegated Regulation for Solvency II reporting.

We calculate our Solvency Capital Requirement (SCR) using the standard formula set by the European Insurance and Occupational Pensions Authority (EIOPA). We control and report solvency capital in line with the capital management and metrics detailed in section E (Capital Management). The table below summarises our year end position.

The ratio of the Company's available capital to its regulatory SCR was 177% at 31 December 2022 (2021: 168%).

€m	2022	2021
Tier 1 - unrestricted	2,007	2,323
Tier 2	-	-
Tier 3	2	3
Available Own Funds (before foreseeable dividends and adjustments)	2,009	2,326
Foreseeable dividends, distributions and charges	(125)	(89)
Total eligible Own Funds to meet the Group SCR	1,884	2,237
Solvency Capital Requirement (SCR)	1,066	1,331
Solvency ratio	177%	168%
Total eligible Own Funds to meet the Group SCR	1,884	2,237
Deductions for participations in other financial undertakings	(54)	(30)
Exclude Tier 3 for MCR eligible Own Funds	(2)	(3)
Total eligible Own Funds to meet the Group MCR	1,827	2,204
Minimum Capital Requirement (MCR)	480	599
Minimum Capital Ratio	381%	368%

**Note:** all tables in this document use units of millions and thousands. Because we have rounded the figures, the totals in the tables may not equal the sum of the components exactly. The Company (through its subsidiaries) has approval to apply a Volatility Adjustment (VA) to certain lines of business. The table below shows the impact on the Company's solvency ratio of this:

At 31 December	2022 Solvency Ratio	2021 Solvency Ratio
Base	177%	168%
Base with no volatility adjustment	171%	167%

The Company's financial performance on a C-IFRS basis resulted in a consolidated unaudited profit for the financial year, after taxation, of €238m (2021: €207m).

## Major business events during 2022

On 1 October 2022, the section 13 portfolio transfer of Irish Life Ark Dublin DAC business, formerly Ark Life Assurance DAC ("Ark Life"), to the Company's subsidiary Irish Life Assurance plc ("ILA") completed, and was integrated into the Retail Life division of ILA from this date. This was approved by the High Court on September 6th. This follows the purchase of 100% economic interest in Ark Life on 1 November 2021 by the Company (via it's subsidiary ILHAWK Limited). The Company had provided third party administration services through its subsidiary Irish Life Financial Services Ltd ("ILFS") for over 8 years to Ark Life customers. Irish Life Investment Managers Ltd ("ILIM"), a sister company in the GWL group, was also the appointed investment manager for Ark Life policies.

## Business and Performance Summary in the Subsidiary Companies

## Irish Life Assurance plc (ILA)

After tax, the financial performance generated a profit for the financial year (excluding profits from the participating funds) of  $\in$ 140m (2021:  $\in$ 167m). The profit for the current financial year is driven by favourable experience on the insurance and unit-linked business.

The individual and small business customer sales marginally decreased in 2022 to €1,820m (2021: €1,888m). Annual Premium Equivalent (APE) sales also marginally decreased to €293m (2021: €299m) due to market volatility and customer sentiment.

The corporate customer sales increased by 65% to €1,644m (2021: €997m), APE sales increased to €535m (2021: €378m). This was mainly due to strong DC, PRB and annuity sales as well as incremental DC back- book growth.

## Irish Life Health dac (ILH)

In 2022, ILH generated a profit after tax of €30.7m, a marginal decrease on 2021 profit after tax of €30.9m.

## System of governance summary

You can find out more about our governance process in section B. (System of Governance).

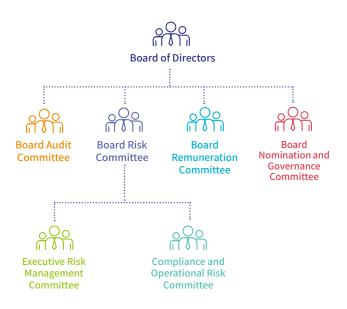
The Board of Directors is responsible for the governance and oversight of all of operations and risks of the Group.

The Board is supported in its oversight and decision-making responsibilities by four governance committees and two executive management committees. The committees critical to the governance structure are set out below. Control functions support the executive committees and the Board Risk and Audit Committees.

The Board of Directors of ILG is responsible for the governance and oversight of all the Group's operations and risks. The Board is accountable for establishing and maintaining policies at Irish Life Group level, and for ensuring that these group policies are applied to Irish Life Group's subsidiaries as appropriate. Each Irish Life Group subsidiary implements its own governance structures as appropriate to the entity.

The committees critical to the governance structure are set out below.

## **Governance Structure**



## **Risk Profile Summary**

ILG's risk profile reflects the consolidated risk profiles of its subsidiary companies, including its regulated insurance subsidiaries: Irish Life Assurance and Irish Life Health.

The risk profiles of the main insurance subsidiaries are described in SFCRs for the individual companies, which are available from their websites. A list of web addresses is available in Appendix 1.

ILG's Board-approved Risk Appetite Framework is reviewed annually and sets out the ILG's risk appetite, including limits against specific exposures linked to ILG's defined preferences for each risk. ILG categorise its risk exposures under major risk headings. The SCR, split by risk category, is as follows:

€m	End 2022	End 2021
Market risk	601	879
Life Underwriting risk	665	765
Health Underwriting risk	213	266
Counterparty risk	49	45
Operational risk	108	86
Non-Life	-	0
Diversification	(422)	(531)
Gross SCR	1,214	1,510
Intangible asset risk	0	3
Loss absorbing capacity of deferred tax (restricted)	(151)	(177)
Loss absorbing capacity of technical provisions	(12)	(21)
Adjustment due to Ring-fenced Funds	3	6
Capital Requirement for non- insurance entities (consolidated using the adjusted equity method)	11	9
Group SCR	1,066	1,331

There was a decrease in the SCR over 2022. Although new business led to an increase in the SCR, this was more than offset by the impact of market movements (particularly equity and interest rates) and release of capital as existing business runs off.

Section C. (Risk Profile) provides further information.

## **Risk Management Model**

The Board oversees the management of all risks across the Group. A comprehensive risk management framework has been put in place for the Group and subsidiary companies.

The framework includes a documented Enterprise Risk Management Policy.

We manage risk using a three lines of defence model.

#### > The first line of defence

This is the business divisions and they are the ultimate owners of the risk. Primarily responsible for day-to-day Enterprise Risk Management (ERM) operations within the established ERM Framework, they identify, measure, manage, monitor and report risk.

## > The second line of defence

This is the oversight function - including the Risk, Compliance, Actuarial and Finance Functions. The Risk Function oversees the ERM framework, using it to challenge the compliance of the first line of defence.

## > The third line of defence

This is Internal Audit. This team carries out independent risk assessments of the internal risk control framework and the oversight provided by the second line of defence.

You can find out more in section B.3.2 (Risk management model - three lines of defence).

## Valuation for solvency purposes

The main focus of Solvency II reporting is the financial strength (capital resources) of the Company. An analysis of the valuation of the Group's assets and liabilities per the Solvency II balance sheet is provided in section D (Valuation for Solvency Purposes).

For the purposes of reporting on business performance, the Company is part of the Lifeco group that reports results prepared in accordance with C-IFRS.

## **Capital management summary**

The aim of the Company's Capital Management Operating Policy is to ensure the Company has sufficient capital, reserves and liquidity to meet its liabilities as they fall due and to meet regulatory solvency requirements. The policy is reviewed annually and approved by the Board.

We prepare our returns on a consolidated basis, using the consolidation methodology set out in the Solvency II regulations. For the financial consolidation, all companies in the Group are consolidated using Method 1.

We are required to report on any periods of non-compliance with the Minimum Capital Requirement (MCR) and significant noncompliance with the SCR during the reporting period. There have been no periods of non-compliance with the MCR or with the SCR during the 2022 reporting period.

The ratio of the Company's available capital to its regulatory SCR was 177% at 31 December 2022 (2021: 168%) indicating capital resources were in excess of the regulatory minimum.

Further details of how the Company manages its capital can be found in section E (Capital Management).

The Board reviewed and approved this report on 16 May 2023.

**Declan Bolger,** Chief Executive Officer, Irish Life Group

# **A.** BUSINESS AND PERFORMANCE

This section describes our organisational structure and financial performance over the last financial year.

## A.1 BUSINESS

## **Company name**

Irish Life Group Limited

Name and contact details of the supervisory authority who is responsible for financial supervision of the company:

Central Bank of Ireland New Wapping Street North Wall Quay Dublin 1.

We are a wholly owned subsidiary of Canada Life Limited, a U.K. registered company. The supervisory authority of Canada Life Limited is the Prudential Regulation Authority (PRA).

The contact details for the PRA are: 20 Moorgate London, EC2R 6DA.

## Name and contact details of the external auditor of the Company is:

Deloitte Ireland LLP Chartered Accountants and Statutory Audit Firm Deloitte & Touche House Earlsfort Terrace Dublin 2.

## **About Irish Life Group Limited**

The Company is a member of the Great-West Lifeco group of companies, one of the world's leading life assurance organisations.

Great-West Lifeco (Lifeco) and its subsidiaries, including The Great-West Life Assurance Company (GWL), have approximately \$2.5 trillion Canadian dollars in consolidated assets under administration and at the end of 2022 had approximately 31,000 employees worldwide and are members of the Power Financial Corporation Group of companies. GWL is a wholly owned subsidiary of Lifeco which is incorporated in Canada and listed on the Toronto Stock Exchange.

Lifeco is the indirect parent company of The Canada Life Group (U.K.) Limited (CLG). CLG is the parent company of Canada Life Limited (CLL) which is a U.K. based insurance company.

CLL acquired Irish Life Group Limited in 2013. The Irish Life Group has a number of subsidiaries, and is subject to Solvency II group supervision as the insurance holding company for ILA and Irish Life Health.

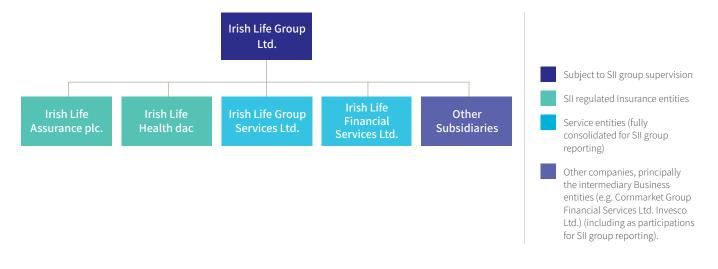
Irish Life Investment Managers Limited, Canada Life Asset Management Limited and Setanta Asset Management Limited are sister companies within CLG. They provide the Group with asset management services and expertise.

Below is a simplified diagram of how our parent company is organised.



We are the largest life and pensions group in Ireland, serving over 1.3 million customers. We also have a 21% share of the Irish health insurance market serving 0.5 million customers. The Irish Life brand is one of the most established and recognised financial brands in Ireland. Our strong brand is thanks to our large distribution network, product innovation, flexibility and strong investment performance.

Below is a simplified diagram of our organisation group structure showing ILG's direct and indirect holdings:



## A.1.2 Business Overview

## Solvency II regulated undertakings of ILG

As an intermediate holding company, ILG does not prepare consolidated financial statements. Where financial statement data is required under the Solvency II regulations, it will provide aggregated data prepared on a Canadian IFRS (C-IFRS) basis for the companies within the Group. There are no material differences between the scope of the group data used for C-IFRS and the scope of the group consolidated data as determined under Article 335 of the Delegated Regulations for Solvency II reporting.

## Irish Life Assurance plc (ILA)

ILA is the largest life and pensions group in Ireland, servicing over 1.3 million customers. The Irish Life brand is one of the most established and recognised financial brands in Ireland. Its brand strength is based on a large distribution network, product innovation, flexibility and strong investment performance. ILA operates through two main divisions one focused on individual life assurance, pensions and investments for individual customers and the other focused on life assurance and pension products for employers and affinity groups. ILA's market share in 2022 was circa 38% (2021: 34%). ILA is regulated by the CBI.

## Irish Life Health dac (ILH)

The principal activity of ILH is the transaction of health insurance business in Ireland. ILH's aim is to give customers an innovative and compelling alternative to the other health insurance offerings in the marketplace. ILH is regulated by the CBI.

## Significant Business Events during the year

On 1 October 2022, the section 13 portfolio transfer of Irish Life Ark Dublin DAC business, formerly Ark Life Assurance DAC ("Ark Life"), to the Company's subsidiary Irish Life Assurance plc ("ILA") completed, and was integrated into the Retail Life division of ILA from this date. This was approved by the High Court on September 6th. This follows the purchase of 100% economic interest in Ark Life on 1 November 2021 by the Company (via it's subsidiary ILHAWK Limited). The Company had provided third party administration services through its subsidiary Irish Life Financial Services Ltd ("ILFS") for over 8 years to Ark Life customers. Irish Life Investment Managers Ltd ("ILIM"), a sister company in the GWL group, was also the appointed investment manager for Ark Life policies.

## ILG Intra-group Transactions during 2022

ILG has a number of intra-group transactions, principally intragroup outsourcing agreements and loans conducted on an arm's length basis.

ILG subsidiaries have a number of outsourcing agreements with each other. These include financial, legal and IT services, commission arrangements, human resource management, risk management and facilities management functions. The provision and oversight of these services is governed by subsidiary outsourcing policies.

## **ILG Capital Transactions during 2022**

All major capital transactions have been covered under Significant Business Events above.

## A.2 UNDERWRITING PERFORMANCE

An analysis of gross written premiums by business in Ireland is shown in the following table.

Name of Subsidiary	Main Line of Business	2022 €m	2021 €m
Irish Life Assurance	Unit -linked and corporate risk	7,103	7,005
Irish Life Health	Health Insurance	600	583
Ark Life	Unit -linked business	60	15
ILG Total	Gross written premiums	7,763	7,603

The performance of the subsidiaries and their individual lines of business is analysed in the SFCR reports for each subsidiary. Web addresses are available in Appendix 1.

## A.3 INVESTMENT PERFORMANCE

The Company's consolidated investment income is shown below:

Asset Class €m	Net Investment Income	Gains and Losses	2022 Total	Net Investment Income	Gains and Losses	2021 Total
Equity and Unit Trust	561	(4,485)	(3,924)	490	6,605	7,095
Fixed Income	245	(3,489)	(3,244)	237	(431)	(194)
Derivatives	(1)	(671)	(672)	(1)	(233)	(234)
Mortgages	118	(96)	22	106	(3)	103
Property	3	(30)	(27)	2	(3)	(1)
Cash and Deposits	_	56	56	(32)	(36)	(68)
Grand Total	926	(8,715)	(7,789)	802	5,899	6,701

The investment performance of the subsidiaries and their individual lines of business is analysed in the SFCR reports for each subsidiary. Web addresses are available in Appendix 1.

## **A.4** PERFORMANCE OF OTHER ACTIVITIES

As the holding company for the activities of the Irish undertakings, ILG performs no other activities. There are no items to note.

## **A.5** ANY OTHER INFORMATION

No other items to note.

# **B.** SYSTEM OF GOVERNANCE

This section describes the structures, systems and processes we have put in place to direct and control our operations and risks so we can balance the interests of our many stakeholders.

## **B.1** BUSINESS

## B.1.1 Governance structure

The Company operates a three lines of defence risk governance model. In this model, the first line of defence against risk is the business functions. The second line of defence is the oversight and control functions of the business which control, monitor and report risks within the group risk governance structure. The third line of defence is the independent assurance provided by the Internal Audit function.

Responsibility for the ILG system of governance lies with the Board.

The Board has a lead role in:

- > confirming the Company's strategy;
- clarifying the levels of risk that are acceptable in the delivery of the strategy; and
- ensuring that there is an appropriate control environment and sufficient risk-based capital across the Group to maintain its ongoing solvency, as required from time to time.

The relationship between the Board and the boards of directors of the Company's subsidiaries is important and requires an appropriate balance of oversight that allows the subsidiaries to fulfil their local responsibilities. The respective subsidiary company and ILG Board charters and key function mandates are designed to facilitate this process.

The Chief Executive Officer (CEO) of ILG is supported by a Senior Leadership Team. Each subsidiary company has its own executive management team, led by a managing director, with responsibility for day-to-day activities. Those teams report into the Senior Leadership Team of ILG. Each subsidiary company develops business plans, strategies and annual budgets, which consolidate into a total position. The subsidiary companies managing directors and their executive management teams are responsible for meeting the targets set for each division. The ILG Senior Leadership Team is responsible for meeting the overall targets.

## **Board of Directors**

The Board is responsible for promoting the long-term success of the Company for the benefit of its shareholder and other stakeholders. This includes ensuring that an appropriate system of governance is in place.

The Board is accountable for governance structures throughout the Group, which are designed to meet the Company's regulatory requirements while facilitating subsidiaries to meet their respective obligations under the applicable local laws and regulations. For Solvency II, a focus of the Board is to ensure the consistent design and operation of its governance systems and processes, such that overall, the Company meets the legislative requirements.

The Board meets at least quarterly and receives reports and recommendations on any matter which it considers significant to the Company including, on strategic matters relating to business and investment performance, risk management issues and the performance of the internal control environment as well as regulatory updates relevant to the Group.

The Board is responsible for the Enterprise Risk Management Framework and approves the risk appetite, risk mandates and risk limits for the Group. In coordination with the Company's subsidiary boards, the Board oversees how these risk mandates and limits are delegated to entities within the Group.

The Board considers the impact on the Group capital and solvency position when approving significant matters occurring in or between Group entities; for example, changes to strategy or business plans, new products, reorganisations and significant acquisitions or disposals. The Board also plays a key role in articulating and maintaining a culture of risk awareness and ethical behaviour within the Company.

The Board is supported in its oversight and decision-making responsibilities by four governance committees and two executive management committees. The committees critical to the governance structure are set out below. Control functions support the executive committees and the Board Risk and Audit Committees. These are discussed in section B.1.4 (Key Functions).



	Main function	Main responsibilities
Board of Directors	Lead and control ILG.	<ul> <li>Makes all material strategic decisions considering the impact on the Group Capital and solvency position.</li> </ul>
		<ul> <li>Establishes a governance structure throughout the Group with clearly defined authority levels and reporting responsibilities.</li> </ul>
		<ul> <li>Agrees the rules on management authority levels and what the Board should be notified of.</li> </ul>
		> Articulates and maintains a culture of risk awareness and ethical behaviour within the Group.
Board Risk Committee	Provides direction and oversight in relation to	<ul> <li>Reviews compliance within the Enterprise Risk Management (ERM) framework and advises the Board on risk oversight.</li> </ul>
	the Group's overall risk	> Reviews the Group's Risk Appetite Framework and Risk Strategy.
	management framework.	> Approves the operation of the Risk and Compliance functions, making sure they have the resources, authority and independence to meet their responsibilities.
		<ul> <li>Recommends changes to the risk and compliance management frameworks and policies.</li> </ul>
		> Promotes a Group culture that supports risk management.
		> Develops and approves responses when a risk exposure exceeds appetite.
Board Audit Committee	Monitors the effectiveness of internal controls.	<ul> <li>Recommends and monitors the choice of external auditors and acts as an independent link between the Board and ILG's external auditors.</li> </ul>
		> Reviews the scope of the external audit and reviews the independence of the external auditors.
		<ul> <li>Reviews the company's annual report and financial statements, other public reports and reports we send to the regulatory authorities.</li> </ul>
		> Reviews the effectiveness of internal control systems.
		> Manages the risks of financial reporting by reviewing significant financial reports.
		<ul> <li>Reviews financial statements for ILG and Solvency II Pillar I and Pillar III requirements.</li> </ul>
		> Reports to the Board on financial statements it needs to approve.
		Monitors the Actuarial, Internal Audit and Finance functions. Ensures they have the resources, authority and independence to meet their responsibilities.
Board Remuneration Committee	Develop ILG's remuneration policy.	> Decides, implements and operates our remuneration policies.

	Main function	Main responsibilities
Board Nomination and Governance Committee	Recommend Board and Board Committee appointments to ILG's Board. Keep the governance arrangements for ILG under review.	<ul> <li>Succession plans for the Board.</li> <li>Makes sure the Board and sub-committees have the right skills and resources.</li> <li>Arranges training for new directors and ongoing training for all directors.</li> <li>Oversee ILG's Corporate Governance.</li> </ul>
Executive Risk Management Committee (ERC)	Manage all ILG's material risks, apart from operational and legal/regulatory compliance risks.	<ul> <li>&gt; Oversees risk exposures and recommends suitable risk policy (including insurance risks, market risk, credit risks and liquidity risk).</li> <li>&gt; Monitors capital and how assets and liabilities are matched.</li> <li>&gt; Maintains oversight of ILG exposure to tax risk.</li> <li>&gt; Reviews new product developments.</li> <li>&gt; Approves significant transactions.</li> <li>&gt; Monitors and reviews risk experience.</li> <li>&gt; Reviews and recommends material risk management matters, including risk mitigations.</li> </ul>
Compliance and Operational Risk Committee (CORC)	Oversee Group's operational, conduct and compliance risk.	<ul> <li>Recommends the Risk and Compliance policies and principles.</li> <li>Acts as a forum for prioritising and reviewing existing and emerging material operational risks.</li> <li>Designs and monitors key risk indicators attached to these risks.</li> <li>Monitors operational risk events and control environments.</li> <li>Keeps under review the Group's consumer protection (conduct risk) compliance frameworks.</li> <li>Promote a risk culture that stresses integrity and effective compliance risk management throughout the Group.</li> <li>Monitors the ongoing state of regulatory compliance.</li> <li>Monitors the Group's regulatory requirements.</li> </ul>

## The following table shows the members of our Board and Board Committees at 31 December 2022:

Members	Position	Board	Board Audit Committee	Board Risk Committee	Board Remuneration Committee	Board Nomination and Governance Committee
Mr David Harney	Non-executive director and Chairman of the Board and Nomination and Governance committee	Y				Y
Mr Stefan Kristjanson	Non-executive director	Y				
Ms Brenda Dunne	Independent non-executive director	Y	Y	Y	Y	Y
Mr Kevin Murphy	Non-executive director	Y	Y	Y		
Mr Harold Snow	Non-executive director and Chairman of the Remuneration committee	Y			Y	
Mr William Acton	Non-executive director and Chairman of the Risk committee	Y	Y	Y		
Ms Susan McArthur	Non-executive director	Y				
Ms Rose McHugh	Independent non-executive director and Chairman of the Audit committee	Y	Y	Y	Y	Y
Mr Declan Bolger	Chief Financial Officer and executive director	Y				
Company secretary is Ms Maria-Teresa Kelly						

#### **Resignations:**

Mr Cecil Hayes and Mr Derek Netherton resigned as an independent non-executive directors on 18 May and 31 August 2022 respectively. Mr Kevin Murphy (Non-executive director), Mr William Acton (Non-executive director) and Ms Rose McHugh (Independent non-executive director) resigned on 1 January 2023.

#### **Appointments:**

Ms Helen Keelan (Independent non-executive director) and Mr David Killeen (Executive director) were appointed to the board on 1 January 2023.

## **B.1.2**

# Adequacy of and review of systems of governance

We are committed to best practice corporate governance. The Nomination and Governance Committee has been delegated responsibility for certain Corporate Governance matters which are outlined in the Committee Charter. These include monitoring best practice developments and evolution in the area of Corporate Governance and conducting periodic benchmarking of governance structures and documentation against that of their peers and/or best practice in the market to ensure that Corporate Governance practices continue to be up-to-date and in line with high standards.

We review our systems of governance each year. We also annually review the performance of the governance committees listed in section B.1.1 (Governance structure). This includes assessing their responsibilities and updating charters if appropriate.

## B.1.3 Remuneration practices

Our Remuneration Policy is designed to attract, retain and reward qualified and experienced employees who will contribute to our success. We use our Remuneration Policy to:

- > help generate long-term value for shareholders and customers
- > motivate employees to meet annual corporate, divisional and individual performance goals
- encourage employees to achieve goals in line with our Code of Conduct
- > align with sound risk management practices and regulatory requirements.

We support the Remuneration Policy with our performance management process. This helps to develop a risk-aware performance culture that reflects our Vision and Values. The process is based on three core principles:

- > quality feedback and open conversations
- > shared responsibility for the process
- treating staff fairly and recognising their positive contribution.

The umbrella policy for operational risk and the Great-West Lifeco 'Code of Conduct' set out the principles behind our approach to managing the risks associated with our Remuneration Policy.

The principles state that remuneration programmes should:

- > promote sound and effective risk management and align with the risk strategy and preferences approved by the Board
- > be consistent with business and risk strategy and shareholders' long-term interests
- > be consistent with the companies approach to the integration of sustainability risks in the investment decision making and investment advice process
- > be communicated to all staff
- > be competitive and fair
- attract, reward and motivate staff to deliver on objectives and achieve success
- > be underpinned by clear, effective and transparent remuneration governance.

The Remuneration Policy is also designed to meet our regulatory requirements. We identified and assessed the applicable Solvency II principles around remuneration. Then we set up and documented the following compliance arrangements:

- > establishing a Board Remuneration Committee to help the Board carry out its remuneration-related roles and responsibilities; the Remuneration Committee, based on data provided, makes sure we comply with the Remuneration Policy each year
- making sure there are specific remuneration arrangements (programmes) for the Board, senior leaders and the key control functions
- > benchmarking base salaries against market rate for the role as defined in independent salary surveys
- > assessing all bonus schemes against both personal and financial targets (the financial targets for senior oversight roles are not significantly linked to company performance)
- > auditing and risk assessing the Remuneration Policy
- publishing our Remuneration Policy on our employee intranet site.

## B.1.3.1

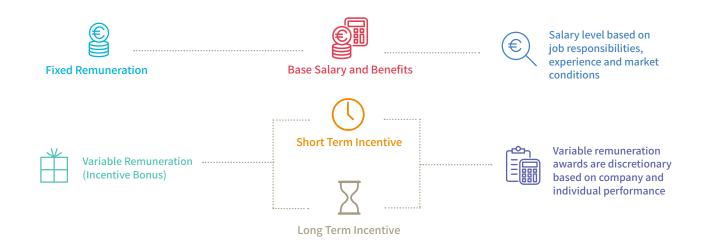
# Share options, shares or variable components of remuneration

All remuneration packages consist of:

- > a base salary
- > annual incentive bonus
- > retirement benefits
- > benefits during employment.

Senior positions may also include a long-term incentive.

The proportion of each element in the overall package will vary based on the role.



The base salary reflects the skills, competencies, experience and performance level of the individual. Base salaries are based on market rate for the role as defined by independent salary surveys.

We also have an annual incentive bonus scheme that links an individual's overall remuneration to the performance of the company and the performance of the individual. The bonus depends on key business units meeting objectives that are high impact and closely aligned to our critical priorities. However, this does not apply to those in senior oversight roles. Their bonuses are not significantly linked to company performance.

In addition, we have a number of incentive schemes linked to the level of the role (each level attracts different payments for hitting specific targets, and has its own maximum bonus) and, where appropriate, the type of role (for example sales and investment roles). Each staff member has a number of operational and bonus objectives for the year, including an accountability heading of Risk and Management Control. We make our base salaries high enough to prevent employees being overly dependent on their bonuses.

Long Term Incentives are made up of stock options, issued by our parent company, and performance share units.

## **B.1.3.2**

# Supplementary pension or early retirement schemes for the members of the management body and other key functions

Our Remuneration Policy does not include any supplementary pension or early retirement schemes for Board members or other key function holders. We offer enhanced early retirement pensions to all members of our Irish Life Group defined benefit scheme who are aged over 60 and have completed 40 years' service.

The company has closed its defined benefit pension scheme to future accrual from 30 June 2018 and existing members have joined a company defined contribution plan for future service pension provision beyond this date. Members have retained the benefits they have accrued up to the date of closure of the scheme and these benefits are still linked to final salary.

## B.1.3.3 Material transactions during the reporting period

There were no material transactions with senior ILG managers in the period, apart from transactions linked to their remuneration and transactions relating to insurance policies conducted on normal commercial terms.

## B.1.4

## **Key functions**

In line with the European Regulator's Guidelines on System of Governance, (EIOPA-BoS-14/253), we consider key functions to be Risk Management, Compliance, Actuarial and Internal Audit. We also view Finance as a key function. Collectively, we refer to these five functions as 'control functions'.

Control functions help the Board to manage ILG effectively. Each one reports to either the Board Audit or Risk Committee.

The Board Committee approves the mandate, resources and plans for the control functions annually.

The control functions report to each meeting of the Board Committees and the head of each control function has a direct line of communication with the relevant committee Chair.

Each control function is staffed by professionals with appropriate skills and experience, plus a deep knowledge of our business.

## Risk

## Overview

This independent second-line function is separate from business operations and looks at them objectively. It has authority across ILG and its subsidiary companies, and access to all ILG records, information and personnel needed to carry out its responsibilities and follow up on issues. In addition, the Chief Risk Officer (CRO) has the right to access, and to attend meetings of, the Board Risk Committee of ILG and its subsidiary companies.

The CRO reports to the Board Risk Committee and the Lifeco CRO on oversight matters and to the ILG CEO on operational matters and day-to-day management.

The CRO updates each meeting of the Board Risk Committee, including producing a quarterly CRO Report.

The Risk Function's operational risk responsibilities are supported by operational risk resources within each subsidiary company.

## **Main responsibilities**

These are outlined in the Risk Function Mandate, which is set by the Board Risk Committee. Encompassing independent oversight of all forms of risk across all our business divisions, the Risk Function's responsibilities include:

- > management and oversight of the Risk Appetite Framework
- > maintaining risk policies
- > risk governance and risk culture
- > carrying out risk processes including
- risk identification, assessment and prioritisation
  - risk measurement and limit setting
  - risk management, responses and mitigation strategies
  - risk monitoring and reporting
  - escalation, compliance, independent assurance and oversight at an aggregate and disaggregate level
- > ensuring that risk infrastructure is effective
- > Own Risk and Solvency Assessment (ORSA) process
- > providing risk opinions to the Board
- > taking part in management committees.

#### Governance

The Board Risk Committee reviews the Risk Function Mandate annually, and makes sure the Risk Function complies with it. The Committee also assesses the Risk Function's performance each year.

## Actuarial

### Overview

The actuarial function is responsible for the coordination of Solvency II actuarial requirements for the Company. It has oversight responsibilities for actuarial activities carried out across the Group. The role of Head of Actuarial function is performed within the Company. ILG has outsourced all other elements of its actuarial function to an external service provider. The actuarial function is performed collectively by the Head of Actuarial and the external service provider.

#### **Main responsibilities**

These are outlined in the Chief Actuary Mandate, which is set by the Board Audit Committee. They include:

Solvency II Technical Provisions

- coordination of the calculation of the consolidated technical provisions in line with Solvency II requirements; and
- > oversight across ILG of the methodology, assumptions and quality of data used in the calculation of technical provisions to ensure an appropriate level of consistency and to determine the reliability and adequacy of the consolidated ILG Technical Provision calculation.

#### **Risk Management**

- contribute to the effective implementation of the risk management system, including providing technical support to the risk function for risk modelling, and;
- > supporting the production of stress and scenario tests and projection of Group Solvency II Balance Sheet as part of the Company's Own Risk and Solvency Assessment process.

## **Solvency Monitoring**

- support the finance function in calculating the ILG consolidated Own Funds, in particular considering any actuarial or fungibility restrictions;
- > calculate the ILG consolidated SCR and MCR;
- produce a Profit and Loss Attribution explaining the key drivers for movements in Own Funds and SCR across valuation periods;
- > monitor and manage the solvency position for the Group;
- support the finance function with the production of the actuarial Financial Stability Templates, Quantitative Reporting Templates, updates to the Regular Supervisory Report and the SFCR; and
- > support the finance function in the process of financial reporting, planning and budgeting.

#### Reporting

> provide the actuarial function report for the Board.

#### **ILG Actuarial Policies**

- monitor compliance across the Group with the ILG
   Underwriting and Pricing Risk Policy, ILG Actuarial Reserving
   Policy and ILG Capital Management Policy;
- > monitor the overall adequacy of reinsurance arrangements across the Group and compliance with the ILG Reinsurance Risk Management Policy; and
- > inform ILG management at the appropriate level of seniority if there is any material concern arising in respect of these policies.

#### Governance

The Board Audit Committee reviews the Chief Actuary Mandate annually, and makes sure the Actuarial Function complies with it. The Committee also assesses the Actuarial Function's performance each year.

#### Compliance

#### Overview

This independent second-line function is separate from business operations and looks at them objectively. It ensures that mechanisms are in place to comply with regulations by assessing, monitoring and testing the effectiveness of our regulatory compliance management controls across the Group. It is made up of compliance units embedded across the Irish Life Group plus a Group compliance unit.

It is led by the Chief Compliance Officer - Ireland (CCO). The CCO reports directly to the Board Risk Committee on the oversight of compliance and has a dual reporting line to the Global Chief Compliance Officer and to the ILG Chief Risk Officer.

#### **Main responsibilities**

These are outlined in the Chief Compliance Officer Ireland Mandate which is reviewed and approved annually by the Board Risk Committee. They include:

- > establishing and maintaining a sound compliance framework for the independent oversight and management of our regulatory compliance risks including those relating to conduct risk and the fair treatment of customers
- > providing advice and guidance to the business units and oversight functions on regulatory developments and other compliance matters, including advice and oversight on new and changing regulatory requirements
- > promoting a risk culture that stresses integrity and effective compliance risk management throughout the Irish Life Group
- carrying out risk-based monitoring and testing to assess our compliance requirements and procedures and how well we follow them
- > making sure all directors, officers and employees acknowledge our Code of Conduct each year
- > preparing the compliance plan and putting it into action
- supporting the Irish Life Groups' relationships with our regulators
- reporting each quarter to the Board Risk Committee and each month to senior management on key regulatory matters.

#### Governance

The Board Risk Committee reviews the Chief Compliance Officer Ireland Mandate annually, and makes sure the Compliance Function complies with it. The Committee also assesses the performance of the CCO and the effectiveness of the Compliance Function's performance each year.

#### Finance

## Overview

This function is led by the ILG Finance Director (FD) who reports directly to the ILG Board Audit Committee and the Great-West Lifeco European Chief Financial Officer on oversight matters. The FD is responsible to the ILG CEO for operational and day-to-day management of the group.

It is made up of a central Group Financial Control (GF) team and (divisional) finance teams in each of ILG's subsidiaries.

The divisional finance teams are our first line of defence in the Finance Function. They manage the financial control and reporting needs of their business lines, giving the GF team defined data through a centrally controlled general ledger and reporting platform.

GF, led by the Group Financial Controller, provides finance activities through a shared service model to the Group. The GF team are our second line of defence in the Finance Function. They review and oversee this data before adopting it for financial and regulatory reporting and performance management. The GF team, through the FD, give the Board and Board Audit Committee periodic financial and performance updates along with detail that helps the Board assess and approve the annual statutory financial statements and regulatory returns.

### Main responsibilities

These include:

- > financial control and governance
- reporting statutory and regulatory financial information, including preparing the financial statements and regulatory returns
- > budgetary, cost and financial management.

## Governance

The Board Audit Committee reviews the FD's Mandate annually and makes sure the FD is complying with it. The Committee also assesses the FD's performance each year.

#### **Internal Audit**

## Overview

The Internal Audit function is provided by Group Internal Audit and is independent of our business management activities. Internal auditors have no operational responsibility or authority over any of the activities audited.

The Chief Internal Auditor for Ireland & Germany (CIA) reports functionally to the Chair of the ILG Board Audit Committee and the Chief Internal Auditor for Great-West Lifeco. The CIA reports administratively to the CEO of Irish Life Group. Internal Audit provides monthly reports to ILG Senior Leadership Team on the status of the audit plan and on audit findings, and quarterly reports to the ILG Board Audit Committee.

## **Main responsibilities**

The CIA is required to:

- Submit, at least annually, a risk-based internal audit plan to the Board Audit Committee for review and approval;
- Review and adjust the internal audit plan, as necessary, in response to changes in the company's business, risks, operations, programmes, systems, and controls, or requests by the audit committee or a regulator;
- Communicate to the audit committee any changes to the internal audit plan, for approval;
- Ensure all internal audit engagements are appropriately executed and results (with applicable conclusions and recommendations) are communicated to appropriate parties;
- Follow up on audit findings and corrective actions, and report periodically to senior management and the Board Audit Committee on progress;
- Ensure internal audit activity remains free from interference by any element in the company, including in matters of audit selection, scope, procedures, frequency, timing, or report content to enable a necessary independent and objective approach and,
- Provide, based on sufficient and appropriate work, an overall opinion on Governance, Risk Management and Control to the Board Audit Committee on a regular basis. Include as part of that opinion, whether the organisation's risk appetite framework is being adhered to, together with an analysis of themes and trends emerging from Internal Audit work and their impact on the organisation's risk profile.

#### Governance

The Board Audit Committee:

- > Reviews and approves the mandate of the CIA;
- Reviews and recommends the appointment/removal of the CIA to the Board;
- Annually assesses the performance of the CIA and the effectiveness of the Internal Audit function; and,
- Annually reviews and approves the function's organisational and reporting structure, budget and resources.

The CIA maintains direct and unrestricted access to the Board Audit Committee, and meets regularly with the Chair of the Board Audit Committee, without other managers present.

The CIA is responsible for ensuring a quality assurance programme is in place to drive continuous improvement and ensure conformance with the Institute of Internal Auditor's (IIA) Standards and Code of Ethics. The CIA reports the results of this work to the Board Audit Committee every year.

## **B.2** FIT AND PROPER REQUIREMENTS

## **B.2.1**

## Policies and processes in place to meet fit and proper requirements

We are committed to meeting all our fit and proper obligations. We ensure that everyone involved in this has the necessary qualifications, knowledge, skills and experience to carry out their role (fitness assessment); and is honest, ethical, financially sound and acts with integrity (probity assessment).

There is a job profile for all such roles. Typically, the job profile sets out the accountabilities for the job, the level of knowledge, skills and experience needed to do it, and the essential behavioural competencies.

We have documented HR processes for recruiting into roles that must meet fitness and probity requirements. If we become aware of any concerns about fitness and probity of someone in a role subject to the Fit and Proper Policy, we will investigate and take appropriate action as outlined in the Employee Relations Escalation Process.

We also have a Fit and Proper Policy which the ILG Board reviews and approves annually.

The Fit and Proper Policy sets out the process for the fit and proper assessments that determine a person's fitness, probity and financial soundness.

Before we appoint anyone who effectively runs ILG, we carry out due diligence to make sure that person is fit and proper for the role. The due diligence checks for assessing whether a person is fit and proper and is financially sound are set out in the Policy. These checks align to the Central Bank of Ireland's Guidance on Fitness and Probity Standards as follows:

- evidence of compliance with Minimum Competency Code (where applicable)
- > evidence of professional qualifications where relevant
- evidence of Continued Professional Development (CPD) where relevant
- > record of interview and application
- > reference checks
- > record of previous experience
- > record of experience gained outside of Ireland
- > confirmation of directorships held and
- > record of other employments.

The due diligence around probity and financial soundness checks takes the form of self-certification. We ask potential employees and directors to complete a questionnaire on their probity and financial soundness. We then carry out independent directorship, judgements, negative news and regulatory sanction searches.

All those in a fit and proper role must reconfirm their adherence to the Fit and Proper requirements every year. If we become aware of any concerns about the fitness and probity of someone in a role subject to the Fit and Proper Policy, we will investigate and take appropriate action, without delay. We will also notify the Central Bank of any actions taken, where a negative conclusion to an investigation has been reached.

# **B.3** RISK MANAGEMENT SYSTEM INCLUDING THE OWN RISK AND SOLVENCY ASSESSMENT

The Board is responsible for the appropriate management of risks across the Group and has put in place a comprehensive risk management framework, which includes an Enterprise Risk Management Policy (ERM) to establish responsibilities for all key components of the risk management system, including the Board and Executive Risk Committees (see section B.1.1 (Governance Structure)). This policy details the three lines of defence model used by ILG and establishes responsibilities and requirements for the first, second and third lines of defence.

The Company has a Risk Appetite Framework and a Risk Strategy, which outline our appetite for each risk and our strategy for accepting, managing and mitigating risks. Risk policies are in place which detail the management strategies, objectives, processes, and reporting procedures and requirements for all of the risks we accept.

The Chief Risk Officer (CRO) has primary responsibility for implementation of the risk management system and, under the leadership of the CRO, the Risk Function has established processes to ensure compliance with risk policies. Policy compliance is confirmed to the Board Risk Committee annually as part of the review of risk policies. The Risk Function also ensures that all risks are appropriately monitored and reported, including through quarterly reporting to the Board on risk exposures and compliance with risk limits.

Additional details of the risk profile of the business and risk management strategies, processes and reporting procedures in respect of each category of risk are detailed in section C (Risk Profile) of this report.

## B.3.1

## **Enterprise Risk Management framework**

Our Enterprise Risk Management (ERM) Policy is applied in conducting business and setting strategy across all areas of the Company. The ERM process is designed to identify potential events or emerging issues that may affect the Company, to manage risks to remain within risk appetite limits and to provide reasonable assurance that Company's objectives are achieved.

The Enterprise Risk Management (ERM) policy defines key elements of the Enterprise Risk Management framework. The Enterprise Risk Management process sets the principles, concepts, processes and accountabilities which govern how risk is managed across the Company.

We regularly monitor our risk profile against the limits in the Risk Appetite Framework. Data used in risk reporting is sourced from subsidiaries and, for Group solvency measures, from the Group actuarial team.

## **B.3.2**

# Risk management model - three lines of defence

ILG has adopted the three lines of defence risk management model to enable a consistent application of risk management across the Group. The model clearly segregates risk management, risk oversight and independent assurance responsibilities.

ILG operates the 'three lines of defence' risk model shown in the diagram below.



## The first line of defence

This is the business divisions and our investment managers. As the ultimate owners of the risk, they are primarily responsible for day-to-day Enterprise Risk Management (ERM) operations within the established ERM Framework. They identify, measure, manage, monitor and report risk.

Business divisions are accountable for the risks they assume in their operations from inception throughout the risk lifecycle. They must make sure their business strategies align with the ERM Policy including the Risk Appetite Framework.

First-line responsibilities include:

- diversifying products and services, customers and distribution channels
- developing prudent investment underwriting processes and diversifying by asset type, issuer, sector and geography
- > following a disciplined application of pricing standards and underwriting, and conducting extensive testing of the risks involved in new products and offerings
- thoroughly managing the business by regularly reviewing, assessing and implementing relevant changes
- > conducting business to safeguard our reputation through delivering fair customer outcomes by maintaining high standards of integrity based on our Code of Conduct and sound sales and marketing practices
- > generating returns for shareholders through profitable and growing operations, whilst maintaining a strong capital position and accepting appropriate levels of risk in accordance with our risk appetite.

#### The second line of defence

This is the oversight functions - including the Risk, Compliance, Actuarial and Finance Functions.

The Risk Function oversees the ERM framework, using it to challenge the compliance of the first line of defence with it. The Function's specific responsibilities and accountabilities include independently reviewing risk identification, measurement, management, monitoring and reporting.

The Risk Function looks at the work of the Actuarial, Compliance and Finance Functions when assessing compliance with the ERM Framework. It makes sure there are no conflicts of interest and reinforces independence and objectivity.

## The third line of defence

This is Internal Audit. It carries out independent risk-based assessments of the internal risk control framework and the oversight provided by the second line of defence.

Internal Audit independently assures and validates the operational effectiveness and design of the ERM Framework. This includes periodic audits of first- and second-line control processes to help promote effective and efficient operations, integrity of financial reporting, appropriate information technology processes and compliance with law, regulations and internal policies.

## B.3.3 Risk appetite and strategy

We employ a prudent approach to taking and managing risks, with emphasis on the resilience of business operations and sustainable growth. We recognise that negative externalities, such as environmental degradation, social risk issues and climate change, may impact the long-term sustainability of the business. We also recognise an expectation of customers that the firm will act in a responsible and sustainable manner. We aim to align business goals with our corporate social responsibility strategy, and other 'green' objectives.

The Board approved Risk Appetite Statement and Risk Strategy document sets out our appetite for each type of risk, our rationale for accepting risks, and our strategy for the type and level of risk we will assume. Our risk appetite will change as our resources and strategic objectives evolve.

The key objectives in the Risk Appetite Statement are below.

- Treating our customers fairly and maintaining our reputation: we seek to maintain a high standing and positive reputation with all stakeholders including customers, counterparties, creditors and other stakeholders. This includes building and maintaining trust, delivering fair customer outcomes, full consideration of corporate social responsibility, and effective management of sustainability and reputational risks. Meeting customer needs and expectations is a core principle in the design, distribution and administration of our products and services.
- Strong capital position: we maintain a strong balance sheet and do not take risks that would jeopardise our solvency.
- Strong liquidity: we maintain a high quality, diversified investment portfolio with enough liquidity to meet our policyholder and financing obligations under normal and stressed conditions.
- Mitigated earnings volatility: we aim to avoid substantial earnings volatility by managing risk concentration, limiting exposure to more volatile lines of business and diversifying our exposure to risk.

These objectives support both shareholder and policyholder interests since both are best served if we continue to be financially strong and profitable. Equally, we can only remain profitable if customers, financial advisors and other interested parties are satisfied that we are a secure Group.

Risk appetite statements establish the core risk strategy across the Group. We develop these statements through an iterative reviewing, monitoring and updating process that involves our key functions. The Board then approves these statements. Our strategic and business plans are aligned with the risk parameters within the risk appetite statement.

We achieve our Risk Strategy goals by embedding a risk awareness culture across all our business activities, and being prudent when taking and managing risks. We focus on:

 diversifying products and services, customers and distribution channels

- prudent investment management and diversifying by asset type, issuer, sector and geography
- > disciplined application of pricing standards and underwriting, and extensively testing the risks involved in new products and offerings
- thoroughly managing the business thorough regular reviews
- > safeguarding the Group's reputation and deliver fair customer outcomes through maintaining high standards of integrity, based on the employee Code of Conduct and sound sales and marketing practices
- Increasing returns to shareholder through profitable and growing operations, while maintaining a strong financial position.

The Risk Appetite Framework sets out limits and thresholds for risks. The Risk Function then monitors these risks and reports on them each quarter to the executive and Board Risk Committee.

The Board sets risk policies that stipulate the type and level of risk the Company is allowed to take on, along with the related risk management and reporting procedures. We establish risk processes and controls for ILG and its subsidiary companies to enforce the specific risk policies approved by the Board.

## **B.3.4**

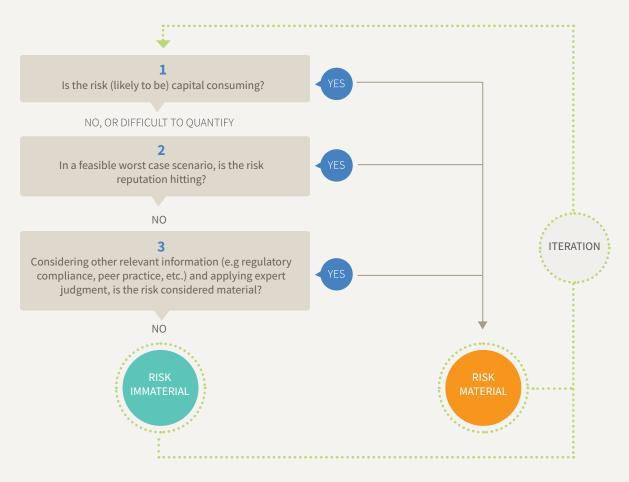
# Risk management processes: identification, assessment and treatment

The Risk Function oversees the identification of both existing and emerging risks within the Company. Risks are identified from the bottom up as well as the top down. Our business units, senior managers, risk specialists and specific risk committees all have significant input to this. We also use our stress-testing framework, which draws on scenario analysis to spot emerging and previously unidentified risks. Every year we evaluate the way we categorise risk as part of our Risk Appetite Framework review.

We also run an emerging-risk identification process. This involves the risk teams in the operating divisions, divisional Operational Risk Steering Committees, central risk teams, senior executives and the Board.

Once we have identified risks, we assess them using individual risk assessment frameworks which will determine if the risk is deemed material or not. Senior managers across the Company ratify any risks considered material. The Board Risk Committee then monitors these regularly.

Our risk materiality framework follows the iterative approach in the chart below.



## **Risk Materiality Framework: a decision tree**

We have three different treatments for the risks we identify, and combine these treatments as appropriate. These treatments are the basis of our risk policies.

- 1. We may hold capital so we remain solvent if the risk impact becomes severe.
- 2. We may manage the risk through controls.
- 3. We may mitigate the risk by choosing not to take it on or transferring it to a third party.

## **B.3.5**

# Risk management processes: monitoring, measurement and reporting

We monitor the limits of our risk appetite and risk policies against selected measures of risk. We have a risk limits framework to make monitoring, evaluating and limiting risk-taking more effective. The framework includes both limits linked to individual risks and aggregate risk exposures for different risk categories (measured by how much they contribute to the capital we need).

We measure our exposure to risk in a variety of different ways, including monitoring sums assured, nominal or market value of exposures, the level of actual deviation from expected outcomes and the range of potential deviations from expected outcomes.

The table below summarises how we measure different risks. In addition, we use our annual ORSA process to analyse the impact of different risks on company solvency under stress scenarios.

Risk category	The main ways we measure risk
Mortality risk	We measure mortality risk using the sum assured, both gross and net of reinsurance.
Longevity risk	We measure longevity risk by assessing the value of those liabilities that are exposed to it. We consider our exposure both gross and net of reinsurance.
Morbidity risk	We measure morbidity risk using the sum assured, both gross and net of reinsurance, and the number of lives covered by health insurance plans.
Expense risk	We measure expense risk using actual, budgeted and projected expense levels.
Lapse risk	We measure and monitor lapse risk by considering the number of policyholders who surrender their policies early compared to the number we expected to do so.
Credit risk - fixed interest/ cash assets	We measure credit risk by referring to the value of the assets we have invested with different counterparties. Our risk policy limits depend on the financial strength of counterparties.
Credit risk - reinsurance counterparties	We measure our exposure to reinsurance counterparties both gross and net of mitigations such as any collateral we hold. We set a minimum rating for the financial strength of counterparties, depending on the type of reinsurance we're looking for.
Equity/property risk	We measure market risks, such as equity/property risk, by referring to the most recent market/fund value of investments, and the value of the management charges we collect from unit-linked funds that invest in equity and property assets.
Interest rate risk	We measure interest rate risk by analysing how the values of our assets and liabilities change when interest rates move.
Liquidity risk	We measure liquidity risk by comparing the quantity of our cash and assets we can readily convert into cash to the potential demand we might face for cash.
Currency risk	We measure currency risk by analysing how the values of our assets and liabilities change when exchange rates move.
Operational risk	We measure operational risk, including information technology risk, retrospectively by analysing operational risk losses and near misses; and prospectively by monitoring relevant Key Risk Indicators.
Strategic risk	We do not measure strategic risk directly. Instead, we evaluate the existing and proposed key strategic initiatives that have been approved by the Board.
Legal and regulatory risk	We analyse legal and regulatory risks as part of our compliance framework, and mainly measure them qualitatively through risk reporting.
Customer advice risk	Customer advice is a core process that contributes to operational risk, and as such we monitor and measure it in the same way we do for all other aspects of operational risk as set out above. We also report on consumer protection and conduct risk using our compliance framework.

We monitor and review exposures regularly, and report to Board and Executive Risk Committees each quarter or more often if required.

## B.3.6 Investments

## **Prudent Person Principle**

Assets are invested in accordance with the Prudent Person Principle. ILG and its subsidiaries apply the prudent person principle by:

- > only investing in assets and instruments whose risks can be properly identified, measured, managed, monitored, controlled and reported, and with risks that can be appropriately quantified as part of the ORSA and SCR assessment;
- > ensuring that the assets held to cover the technical provisions are invested in a manner appropriate to the nature and duration of the insurance liabilities, and in the best interest of the policyholders and beneficiaries taking into account any disclosed policy objectives; and
- > ensuring that the assets backing the SCR shall be invested to ensure the security, quality, and liquidity of the portfolio as a whole.

## B.3.7 Credit assessments

We do not rely solely on external credit assessments when we assess the credit quality of counterparties.

We decide on the credit ratings for all fixed interest investments we take on - including bonds, cash and commercial mortgages, and investments - through an internal credit review by the appointed investment manager. We supplement this review with any ratings available from external credit rating agencies. We make sure the internal rating is not higher than the highest published rating from a major external credit rating agency. We refer to the regulatory guidelines for performing credit assessments and our Risk Function oversees the process.

The processes reflect the significance of the counterparty. We complete the rating process in advance of any investment with a new counterparty, and review it at least once each year.

Our Risk Function monitors the credit quality of the investment portfolio, along with our compliance with our investment limits, and reports these to the Executive Risk Management Committee and the Board Risk Committee each quarter.

The Risk Function also monitors and reports the credit quality of reinsurance counterparties to these committees each quarter.

## B.3.8 Own Risk and Solvency Assessment

The Own Risk and Solvency Assessment (ORSA) process is a key part of our risk management system. The process is used to integrate risk management into the Company's strategy and operations and to ensure that the risk profile remains within the risk appetite and capacity limits. It is underpinned by an ORSA Policy which establishes clear roles and responsibilities. The policy is Board-approved and reviewed on a regular basis.

The ORSA provides the key link between the risk management system and capital management activities and the key assumptions underlying the business plans, including projected sales, expenses and new business margins. The analysis allows the Board to consider the risks associated with the business strategy and the impact of changing or stressing the key assumptions.

The outcome of the ORSA process is the ORSA report which summarises the results and considers how appropriate Company's business strategy is relative to its financial resources and risk appetite. The ORSA is presented to and approved by the Board Risk Committee annually or more often as necessary.

## **B.4** INTERNAL CONTROL SYSTEM

## **B.4.1**

## Internal control framework

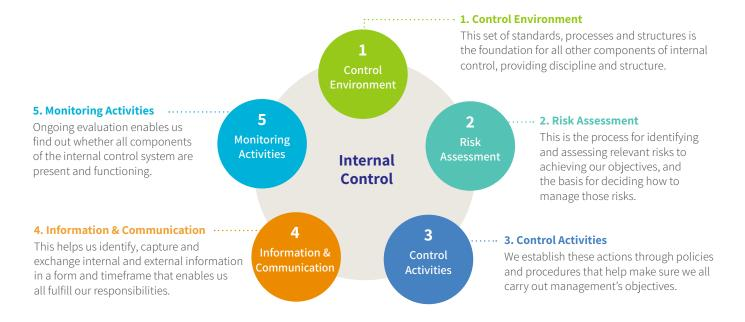
We maintain an internal control framework, a set of processes created by the company's board of directors, management and other personnel, which gives reasonable assurance that the following objectives will be achieved:

- > effective and efficient operations
- > reliable financial and management reporting
- > compliance with applicable laws and regulations.

Our internal controls are key to managing significant risks to fulfilling our business objectives.

The Board determines our Internal Controls and Financial Management policy, and each year approves the policy following recommendation from the Board Audit Committee.

Five components of internal control underpin our internal control system.



Our internal control system demands we have a combination of preventive, detective, directive and corrective control processes in place.

The Canadian Securities Administrators (CSA) requires the CEO and CFO of a company whose securities are publicly traded to verify that they evaluate the design of their Internal Controls Over Financial Reporting (ICOFR) every quarter and that they review the effectiveness of their ICOFR every year. We must comply with this regulation because we are a subsidiary of a Canadian company.

Internal Audit, on behalf of management, tests the design and effectiveness of the key ICOFR controls to make sure we meet the requirements. Each year we review the relevance of these key controls and edit them accordingly, so they continue to reflect the existing control environment.

The CFO must review and approve the Internal Controls and Financial Management Policy before it goes forward for Board approval. Each year our Board assesses whether any new internal controls are required and validates the effectiveness of these (if any) and all existing controls.

## B.4.2 Compliance Function

You can find out more about the Compliance Function in section B.1.4 Key Functions above.

## **B.5** INTERNAL AUDIT FUNCTION

You can find out more about the Internal Audit Function in section B.1.4 Key Functions above.

## **B.6** ACTUARIAL FUNCTION

You can find out more about the Actuarial Function in section B.1.4 Key Functions above.

## **B.7** OUTSOURCING

## **B.7.1**

# Description of the group outsourcing and supplier risk policy

When appropriate, we outsource specific business functions to reduce or control costs, to free internal resources and to utilise skills, expertise and resources not otherwise available, resulting in significant benefits for the Company and its stakeholders. The Company has a Group Outsourcing and Supplier Risk Management Policy which outlines the Company's approach and control objectives in overseeing all supplier arrangements and outsourced activities. It sets out the oversight responsibilities for management and requirements and apply across the Group. The policy helps to identify and manage all supplier and outsourcing risks through:

- identification of material supplier and outsourcing arrangements;
- appropriate approval of supplier and outsourcing arrangements;
- thorough evaluation of the capability of proposed service providers;
- certain mandatory terms and conditions for material supplier (including outsourcing) contracts; and
- > monitoring and control by both management and by the Board Risk Committee of material supplier (including outsourcing) arrangements.

We take a prudent and conservative approach to our use of outsourcing and suppliers, utilising an outsourcing and supplier risk management programme, including business continuity plans, designed to ensure that no supplier arrangement will be entered into if it would entail unacceptable risk.

## **B.7.2**

# Details of outsourced critical or important operational functions and activities

Services outsourced by the main insurance subsidiaries of the Group are described in their respective SFCR reports, which are available from their websites. A list of web addresses is available in Appendix 1.

The table below lists activities outsourced by the Company.

Intra - Group	Services provided	Jurisdiction
Canada Life Asset Management Ltd (CLAM)	Investment Management Services	UK
Canada Life Group Services Ltd	This is a shared services company, which provides the group with Information Technology, Internal Audit and other services.	Ireland
External	Services provided	Jurisdiction
Actuarial Consultancy Firm	Certain actuarial support services in relation to financial reporting.	UK

## **Outsourced key function**

We do not outsource any key functions. Our key functions are supported by services provided by outsource service providers, as shown in the table above.

## **B.8** ANY OTHER INFORMATION

No other items to note.

# **C.** RISK PROFILE

ILG is an intermediate holding company for Lifeco's businesses in Ireland. In the main, its risk profile reflects the consolidated risk profiles of its subsidiary companies, including its regulated insurance subsidiaries: Irish Life Assurance and Irish Life Health.

ILG assesses its risk exposure by using the Standard Formula to calculate its Solvency Capital Requirement (SCR).

The table below shows ILG's Solvency SCR split by risk type. This is the capital needed to cover the '1 in 200 year' adverse outcome, as set out in the Solvency II regulations. This capital can therefore be viewed as a measure of the total risk exposure to each risk type, net of risk mitigations.

€m	End 2022	End 2021
Market risk	601	879
Life Underwriting risk	665	765
Health Underwriting risk	213	266
Counterparty risk	49	45
Operational risk	108	86
Non-Life	0	0
Diversification	(422)	(531)
Gross SCR	1,214	1,510
Intangible asset risk	0	3
Loss absorbing capacity of deferred tax (restricted)	(151)	(177)
Loss absorbing capacity of technical provisions	(12)	(21)
Adjustment due to Ring-fenced Funds	3	6
Capital Requirement for non-insurance entities (consolidated using the adjust-ed equity method)	11	9
Group SCR	1,066	1,331

The market risk SCR mainly relates to interest, equity, currency and property risks (see section C.2 (Market Risk) for more details) and credit risk (see section C.3 (Credit Risk) for more details). The life and health underwriting risk SCR relates to lapse, expense, mortality, morbidity and longevity risks (see section C.1 (Underwriting Risk) for more details).

The risk profiles of the main insurance subsidiaries are described in SFCRs for the individual companies. A list of web addresses is available in Appendix 1.

ILG's Board-approved Risk Appetite Framework is reviewed annually and sets out the Company's risk appetite, including limits against specific exposures linked to ILG's defined preferences for each risk. The risk preferences range from 'no appetite' to 'readily accepts'. We have the highest appetite for risks related to core business activities, particularly those related to insurance products and unit-linked investment management services.

The Risk Function oversees the ORSA process, which assessed the projected risk profile and solvency position of the Company against its defined risk appetite. The ORSA includes a group-wide stress and scenario testing exercise which tests the resilience of the Company's solvency position in adverse conditions.

## **C.1** UNDERWRITING RISK

## **Risk Description**

Insurance (underwriting) risk of loss resulting from adverse changes in experience associated with contractual promises and obligations made under insurance contracts. Insurance risk includes uncertainties around:

- the ultimate amount of net cash-flows (premiums, commissions, claims, pay-outs and related settlement expenses)
- > the timing of the receipt and payment of these cash-flows
- > how the policyholder will behave (e.g. if and when policyholders decide to stop paying into their policies)

The Company identifies a number of broad categories of insurance risks, which may contribute to financial losses: longevity, mortality, morbidity, expense, lapse and catastrophe risks. Mortality, morbidity and longevity risks are core business risks and the exchange of these risks into value is a core business activity. Lapse and expense risks associated with offering the core products are accepted as a consequence of the business model and mitigated where appropriate. Catastrophe risk relates to potential losses in relation to concentrated mortality or morbidity exposures, as a result of extreme events such as pandemics or terrorist attacks.

Underwriting risk is assumed and managed by the subsidiary companies. The business strategies of the insurance subsidiaries are to take on a variety of underwriting risks. ILG holds regulatory capital against each material underwriting risk exposure.

#### Longevity risk

This relates to the risk of loss from lower than expected mortality rates. We are exposed to longevity risk primarily through annuity contracts, where regular payments are made to policyholders while the policyholder is alive.

#### **Mortality risk**

This relates to the risk of loss from higher than expected mortality rates. We are exposed to mortality risks through individual and group insurance policies, which pay benefits to insured policyholders upon death.

#### **Morbidity risk**

This relates to the risk of loss from higher than expected levels of illness or injury, or lower than expected rates of recovery from illness or injury. We are exposed to morbidity risk when we sell income-replacement contracts (which pay a replacement income to policyholders who are unable to work due to illness or injury), through specified-illness cover policies (which pay a lump sum on diagnosis of one of a number of specified illnesses) and through health insurance contracts (which cover medical expenses).

#### Lapse risk

This is the risk of losses due to policy-holders ending their contracts early.

#### **Expense risk**

This is the risk of losses due to higher than expected expenses that we incur when administering our business. This includes the impact of inflation rates on expenses.

## **Catastrophe risk**

This relates to losses caused by catastrophic events, for example a pandemic affecting the population or an industrial accident at a single location. We are exposed to catastrophe risk on our insured business, particularly where we provide group insurance coverage for the lives of many people who routinely work at the same location.

Throughout 2022 we were exposed to each of these insurance risks.

## **Risk Assessment and Mitigation**

We use a series of techniques to assess, manage and mitigate underwriting risks.

## **Own Risk and Solvency Assessment (ORSA)**

We assess all material risks, both qualitatively and quantitatively, as part of the annual ORSA process.

#### **Risk limits**

We have a series of risk limits that measure risk exposure from different sources of underwriting risk. Our Risk Function monitors these limits and reports on them each quarter to the subsidiary Executive Risk Management Committee and subsidiary Board Risk Committee. By monitoring exposures, we can see trends in the risk profile over time and identify material deviations from business plans or from our appetite for each risk.

#### **Stress testing**

We use stress testing as part of the ORSA process to assess risk exposures and their potential impact. Stress testing can also be useful in helping us decide how to mitigate our exposure to risk.

#### Reinsurance

We set retention limits to restrict the insurance risks we retain that relate to an individual policy or a group of exposures. We reinsure amounts that are more than the limits.

#### Assumption/experience monitoring

When writing an insurance policy, we make a series of assumptions around the insurance experience that will unfold over the term of the contract. If the actual experience is worse than we assumed, the result will be lower profits or even losses.

Our Actuarial Function investigates insurance risk experience for our main exposures every year.

We monitor risk experience against assumed/expected experience regularly through monthly business division management information, budget tracking and quarterly profit reporting. If this regular monitoring identifies a potential deviation in experience, the Actuarial Function investigates and feeds back into the pricing and reserving processes, as appropriate.

## Underwriting

Our underwriting process includes an assessment of insurance risks before we issue policies. This assessment includes a medical underwriting assessment and a financial assessment for certain product lines. We also carry out underwriting assessments when a claim is made.

## **Risk pricing**

We control the development of new products and the pricing of new and existing products to minimise the risk of underwriting risks at a loss. The profitability of new and existing products depends on the applicable experience assumptions used to price the product (e.g. expense, claim and investment experience assumptions).

We monitor the profitability of new business against targets set through our annual budget process. Our operating divisions regularly monitor and report on sales volumes and profitability levels. We report results to the Board each quarter.

## **Risk Concentration**

Our insurance concentration risks take a number of forms:

- > We operate within Ireland, and a significant portion of the Irish population lives in the greater Dublin area, so our insurance risk exposure is relatively concentrated to a specific place. This is an on-strategy risk for us and we do not seek to reduce it.
- Individual policyholders with large sums assured can lead to some concentration risk. We actively manage this risk by using reinsurance. We reinsure large policies so that the retained sum assured is limited to the maximum amount we have set.
- > We actively write group business and can face site concentration risk as a result. We use reinsurance to manage this risk.
- > The sale of annuities to pension schemes can lead to longevity risk exposures concentrated in certain industries. Our portfolio is large and diverse, which reduces this concentration risk. We further reduce this risk with tailored pricing and by using reinsurance.

## Sensitivities / stress testing

You can find out more about the stress testing and sensitivity analysis we carry out in section C.7.1 (Risk Sensitivities).

## C.2 MARKET RISK

## **Risk Description**

Market risks comprise equity/property risk, currency risk, interest rate risk, inflation risk and liquidity risk (see section C.4 (Liquidity Risk)). We are willing to accept market risk in certain circumstances as a consequence of our business model and seek to mitigate the risk wherever practical by matching our assets and liabilities.

Market risk is primarily assumed and managed by the subsidiary companies.

## **Equity risk**

This relates to losses due to falls in equity prices. We have no significant direct shareholder investments in equity markets. We do give policyholders access to equity markets through unitlinked products. Any gains or losses from those investments are incurred by policyholders. However, we are indirectly exposed to market levels as our charges depend on the value of the unitlinked funds. So if fund values fall due to falls in equity markets, our charges will fall as well. We also have some products, which are now closed, that provide investment guarantees.

### **Property risk**

This relates to losses due to falls in property prices. It is similar to equity risk in that we also have indirect exposure to property market levels through charges collected from unit-linked funds. In addition, we have some direct property holdings, mainly owner-occupied premises.

## **Currency risk**

This relates to losses due to changes in currency exchange rates. We have no significant direct exposure to currency market levels, as we hedge exposures that arise. It is similar to our equity risk exposure, in that we have indirect exposure to currency markets. If a change in currency exchange rates affects the value of unit-linked funds, it will also affect the value of the charges we collect.

## **Interest rate risk**

This relates to losses due to changes in interest rates. The values of our liabilities linked to insurance policies are sensitive to prevailing long-term interest rates. However, we largely mitigate this exposure by holding assets whose values also move when interest rates change, offsetting the change in the values of our liabilities.

## **Inflation risk**

This relates to losses due to changes in inflation rates. Some of our policies pay benefits to policyholders that increase in line with prevailing inflation rates, so higher than expected inflation rates may lead to losses. We partly mitigate this risk by holding assets that have a higher return when inflation rates are higher.

## **Defined benefit pension schemes**

An indirect source of our market risks relates to the risk of economic loss caused by uncertainty around required contributions to our defined benefit pension schemes.

We consider this risk to be a part of expense risk as a deterioration in the pension scheme position could lead to the need for greater contributions from the employer, which would increase expenses. Deterioration in the pension scheme position could stem from adverse market movements affecting the value of the pension scheme's assets or liabilities.

## **Risk Assessment and Mitigation**

We use a series of techniques to assess, manage and mitigate market risks.

## ORSA

We assess all material risks, both qualitatively and quantitatively, as part of our annual ORSA process.

## **Risk limits**

We have a series of risk limits that measure market risk exposure from different sources. Our Risk Function monitors these limits and reports on them each quarter to the subsidiary Executive Risk Management Committee and subsidiary Board Risk Committee. By monitoring exposures we can see trends in the risk profile over time and identify material deviations from business plans or from our appetite for each risk. Each subsidiary company also has established oversight committees to help manage market risk at subsidiary level.

## **Stress testing**

We use stress testing as part of the ORSA process to assess risk exposures. Stress testing can also be useful in helping us decide how to mitigate our exposure to risk.

#### Asset Liability Matching (ALM)

We invest in matching assets to mitigate the market risks linked to policy liabilities.

- > We invest in unit-linked assets to match the surrender value of unit-linked policies.
- > We mitigate the interest rate and inflation rate exposure of non-linked products by matching liabilities with appropriate assets. That means the value of the liabilities and assets move by similar levels when interest and inflation rates change.
- > We mitigate currency risk by holding assets of the same currency as liabilities or by hedging currency risks that arise.

## **Equity hedge**

We operate an equity hedge to partially mitigate certain residual exposure to equity risk.

## Reinsurance

We reinsure some market risks linked to certain legacy unit-linked products that gave investment guarantees to policyholders.

#### Prudent investment strategy

We invest our assets prudently, including assets that back policy liabilities and other shareholder assets. This is in line with the Prudent Person Principle, as required by Solvency II regulations. You can find out more in section B.3.6 Prudent Person Principle about how we apply this. Our investment principles include:

- establishing strategic asset limits to make sure our investments are appropriately diversified
- > maintaining a high level of liquidity, above the level we foresee we will need
- > restricting the use of derivatives to make sure we only hold these instruments to manage investments efficiently or reduce investment risk
- keeping shareholder investments in equity/property assets low.

Subsidiary companies have established operating committees to oversee market risks through their oversight of the Company's investments.

## **Risk Concentration**

Our shareholder assets include owner-occupied properties in a single campus in central Dublin. Other than these assets, we do not have any significant concentrated holdings of individual equity or property assets.

You can find out more about concentration risks linked to our fixed interest assets holdings in section C.3 (Credit Risk).

## Sensitivities / Stress testing

You can find out more about the stress testing and sensitivity analysis we carry out in section C.7.1 (Risk Sensitivities).

## C.3 CREDIT RISK

## **Risk Description**

Credit risk relates to risks from a counterparty's potential inability or unwillingness to meet its obligations. Our counterparties include sovereign governments and corporate entities who issue fixed interest assets, reinsurers, insurance intermediaries, policyholders and derivative counterparties.

Credit risk is primarily assumed and managed by the subsidiary companies.

Our main source of credit risk is investments in fixed interest assets issued by borrowers, including sovereign governments and corporate entities. These assets are highly liquid and traded on various market exchanges. Credit risk also stems from deposits and other assets we place with banks.

We cede insurance risk to reinsurance companies to mitigate our insurance risk, and are willing to accept the resulting reinsurance counterparty risk within the limits we have set. Similarly, we are willing to accept derivative counterparty risk because we use derivatives to mitigate other risks, but have set limits in relation to this.

We are also willing to accept credit risk that results from our business model, e.g. through our dealings with group clients, brokers, intermediaries, policyholders, suppliers, service providers etc.

## **Risk Assessment and Mitigation**

We use a series of techniques to assess, manage and mitigate credit risk.

## ORSA

We assess all material risks, both qualitatively and quantitatively, as part of the annual ORSA process.

## **Risk limits**

We have a series of risk limits that measure credit risk exposure from different sources. Our Risk Function monitors these limits and reports on them each quarter to the subsidiary Executive Risk Management Committee and subsidiary Board Risk Committee. By monitoring exposures we can see trends in the risk profile over time and identify material deviations from business plans or from our appetite for each risk. Each subsidiary company also has established oversight committees to help manage credit risk at subsidiary level.

#### **Stress testing**

We use stress testing as part of the ORSA process to assess risk exposures. Stress testing can also be useful in helping us decide how to mitigate our exposure to risk.

## **Prudent investment strategy**

Our overarching investment strategy involves targeting a diversified portfolio of assets from counterparties that are in the upper tier for credit quality. We establish limits by referring to aggregate portfolio and individual counterparty limits, as applicable. We then link these to credit ratings that assess the financial strength/creditworthiness of counterparties. Implementation of this investment strategy is overseen by Group and subsidiary companies operating and oversight committees, and the Board.

## Reinsurance

In relation to our reinsurers, we deal only with counterparties that meet our specific creditworthiness requirements. We actively monitor the financial strength of our reinsurers. We also seek contractual protection such as collateral and offset rights where appropriate.

## **Risk Concentration**

We have set fixed interest and cash counterparty credit risk limits to manage credit concentration risk. Across our group and subsidiary companies, our largest counterparty is the German sovereign.

Our operations also lead to some concentration risk exposure linked to reinsurance counterparties. We diversify across reinsurers to reduce this risk. We also look for collateral, where appropriate, to reduce the risk.

## Sensitivities / Stress testing

You can find out more about the stress testing and sensitivity analysis we carry out in section C.7.1 (Risk Sensitivities).

## **C.4** LIQUIDITY RISK

## **Risk Description**

Liquidity risk stems from a company's inability to generate the necessary funds to meet its obligations as they fall due.

Each subsidiary company manages its liquidity position in such a way that they can meet all of their obligations, even under stressed conditions.

In addition, we manage liquidity risk at group level. We ensure that adequate liquid assets are held and are of good quality.

Our business model, and that of our subsidiary companies, does not lead to significant liquidity risk as we hold assets that are greater than the value of our liabilities. Our business model is also cash-generating.

## **Risk Assessment and Mitigation**

We monitor and assess potential liquidity risk regularly.

#### Day-to-day/expected liquidity strains

For day-to-day liquidity needs, we maintain adequate funds in instant-access bank accounts. Our Finance Function monitors and maintains balances daily.

The need to pay policyholders is the main generator of ongoing liquidity needs within the subsidiary companies. For unit-linked policies, we fund claims by selling the unit-linked assets. For non-linked policies, we make sure liquid resources are available when we need them by investing in assets that generate cash when we need it to pay benefits to our policyholders.

#### **Unexpected liquidity strains**

Unexpected liquidity strains can stem from a number of sources. These include higher-than-expected insurance claims and collateral calls linked to derivatives or reinsurance arrangements. Liquidity strains could also arise from higher than expected policyholder encashment requests.

We invest our assets to make sure we have ample liquidity to meet unexpected liquidity needs. We have established minimum and maximum strategic investment limits for different liquid and illiquid asset categories.

We hold significant assets to provide solvency capital cover for the Company. These also act as a buffer for unexpected liquidity strains.

## Sensitivities / Stress testing

The Risk Function carries out regular stress testing to make sure we have sufficient liquidity to meet conceivable needs, even during times of severe strain. Subsidiary companies report the results of stress testing each quarter to the oversight committees and the Board Risk Committees.

The stress testing considers the potential liquidity strains we face. We compare these liquidity strains to the available liquid assets to make sure the available assets exceed our requirements.

## **Risk Concentration**

As noted earlier, most of our insurance risks are located in Ireland. The associated concentration risk could lead to material liquidity strains from higher-than-expected insurance claims, as described above.

Our stress testing of liquidity risk captures concentration risks, and we hold ample liquidity to address the risk.

## C.4.1

## Expected profit included in future premiums

The regulations require us to state in this report the amount of 'expected profit included in future premiums'. This is the amount by which liabilities are reduced due to the premiums expected from policyholders in the future. This arises within the insurance subsidiary companies of ILG. When calculating our liability values we only include future premiums for certain policy types, in line with the requirements of the regulations.

At the end of 2022, expected profit included in future premiums for all of the insurance subsidiary companies of the Group was €307m (2021: €335m). This figure includes the impact of reinsurance but does not include any impact on tax provisions.

The value of our liabilities is reduced by this amount, which leads to a higher net asset position - i.e. a higher level of capital available. However, the amount of capital we have to hold also increases as a result of recognising these future premiums and so the higher capital available must be kept within the Company to meet the higher requirement.

When we assess whether our liquid resources are adequate, as described above, we do not count the expected profit included in future premiums as it is not a liquid asset.

## **C.5** OPERATIONAL RISK

## **Risk Description**

Operational risk is the risk of loss arising from inadequate or failed internal processes, people and systems or from external events. Operational risk can result from either normal day-to-day operations or a specific unanticipated event. Operational risks include legal and regulatory, people, infrastructure, process, fraud and supplier risks.

We advise customers about their financial needs, and this causes operational risks. We use best management practices to mitigate and manage this risk.

Operational risks also include the risk of failing to identify and comply with new or emerging legal and regulatory requirements. To mitigate such risks and factor them in to new business decisions, we monitor regulatory developments closely, keep in regular contact with relevant regulators and capitalise on our internal communication processes.

Strategic risk stems from the potential inability to implement appropriate business plans and strategies, make decisions, allocate resources or anticipate business change. We instigate strategic risk management at the individual business division level and consolidate it upwards. Our senior leadership team makes decisions for subsequent review and approval by the Board.

## **Operational Risk Management**

While operational risks can be mitigated and managed, they remain an inherent feature of the business model, as multiple processes, systems, and stakeholders are required to interact across the enterprise on an ongoing basis. Subsidiary companies actively manage operational risk across the enterprise in order to maintain a strong reputation and standing, maintain financial strength and protect value. On-going engagement of businesses and support functions across the enterprise through robust training and communications is regularly undertaken for identifying, assessing and mitigating operational risk issues.

Operational risk management governance and oversight reflects a combined effort between business units and oversight functions. This combined effort is particularly critical for management of operational risk and is a key factor for ensuring the Company remains within its risk appetite. The risk function is responsible for development of operational risk management policies and operating standards as well as for overseeing operational risk management activities performed in the first line of defence. Each subsidiary company has established committees to oversee operational risk management within their business.

The Company has an Operational Risk Management Policy, supported by standards and guidelines. The Company implements controls to manage operational risk through integrated policies, procedures, processes and practices, with consideration given to the cost/benefit trade-off. The risk function ensures that risk exposures are mitigated in a timely manner and that processes are in place to escalate significant matters to senior management to enable appropriate action when needed. The risk function reports quarterly on the Company's operational risk profile to executive management and the Board. Each subsidiary company has an established operational risk committee to manage and oversee the operational risks.

As part of the annual ORSA process, we assess our operational risks both qualitatively and quantitatively.

## **Operational Risk Mitigation**

The Company and subsidiaries recognise that they are exposed to operational risks as a result of their day-to-day business activities and the execution of business strategy. They take steps to mitigate such risks on an on-going basis, through the establishment of an effective control environment.

Business Continuity Planning (BCP) is an important part of mitigating operational risks. It helps ensure continuity of business in a crisis situation. Our Board has approved a BCP framework that applies across our business.

The Company also mitigates the impact of operational risk through the corporate insurance programme which transfers a portion of the operational risk exposure by purchasing insurance coverage that provides protection against unexpected material losses resulting from events such as property loss or damage and liability exposures. In addition, the Company purchases insurance to satisfy legal requirements and/or contractual obligations. The nature and amount of insurance protection purchased is assessed with regard to the Group's risk profile, risk appetite and tolerance for the associated risks.

## **Operational Risk Stress Testing and Scenario Analysis**

The Company has established an Operational Risk Management Policy approved by the Board. This policy requires subsidiaries to maintain a local stress and scenario testing framework that includes the development and analysis of an appropriate set of operational risk stresses. Subsidiary operational risk stress and scenario testing frameworks are commensurate with the scale and complexity of the business operations.

## **C.6** OTHER MATERIAL RISKS

## **Holding Company Structure Risk**

As a holding company, the Company's ability to pay interest, dividends and other operating expenses and to meet its obligations generally depends upon receipt of sufficient funds from its principal subsidiaries and its ability to raise additional capital.

Any payment (including payment of interest and dividends) by the principal subsidiaries is subject to restrictions set out in relevant insurance, securities, corporate and other laws and regulations.

In the event of the bankruptcy, liquidation or reorganization of any of these subsidiaries, insurance and investment contract liabilities of these subsidiaries will be completely provided for before any assets of such subsidiaries are made available for distribution to the Company. In addition, other creditors of such subsidiaries will generally be entitled to the payment of their claims before any assets are made available for distribution to the Company except to the extent that the Company is recognized as a creditor of relevant subsidiaries.

The Company management closely monitors the solvency and capital positions of its principal subsidiaries, as well as liquidity requirements.

## Climate Change and Environmental, Social and Governance (ESG) Risks

The Company may experience direct or indirect financial, operational or reputational impact stemming from climate change and ESG risks. ESG risks are related to the sustainability and ethical practices and impacts of the business, whilst climate change is an environmental risk that gives rise to uncertain impacts from more frequent and severe natural catastrophes and the transition to a low carbon economy. Impacts will emerge over a long time horizon and will depend upon the speed, effectiveness and 'orderliness' of the global transition to a sustainable, ethical, and low carbon economy.

The Company and its subsidiaries are committed to responsible climate change and ESG risk management in making investment decisions, managing investment portfolios and running the business. The Company and its subsidiaries manage climate change and ESG risks through effective governance and risk processes including identification / monitoring of risks and measurement of investments from an ESG perspective, robust ethical business practices embedded in decision-making, and scenario analysis programs that allow management to better understand and quantify risks and uncertainties that may arise under different hypothetical futures. The Company's parent, Great-West Lifeco Inc., is an official supporter of the Task Force on Climate-Related Financial Disclosures. Great-West Lifeco has pledged support for sustainability and globally aims to reach net zero carbon emissions by committing to:

- a. Achieve net zero for operations well before 2050;
- b. Achieve net zero for financed emission by 2050; and
- c. Develop and implement responsible science-based interim targets.

Climate change and ESG risks have the potential to drive a wide range of outcomes for the Company. Failing to manage these outcomes could impact the company's ability to attract and retain customers and staff, both in the short and longer terms.

## **C.7** ANY OTHER INFORMATION

## C.7.1 Risk sensitivities

We have set out the results of key risk sensitivity tests below. For each sensitivity test, we have shown the impact of a change in a single factor, and left other assumptions unchanged. You can see the change in our Solvency Capital Requirements (SCR) coverage ratio that would result from the sensitivities shown.

The impact of the sensitivities is broadly similar to the prior year other than the equity and property sensitivity which has changed direction due to allowing for changes to the equity dampener within the sensitivity.

Sensitivity Test	2022 Impact on SCR Coverage Ratio	on SCR
0.5% increase in interest rates	3%	3%
0.5% decrease in interest rates	-2%	-3%
0.5% increase in credit spreads	0%	1%
10% fall in equity and property values	3%	-3%
10% increase in maintenance expenses	-6%	-7%
10% increase in policy lapse rates	5%	5%
10% decrease in policy lapse rates	-4%	-5%
5% increase in mortality rates (assured lives)	0%	0%
5% deterioration in morbidity experience	-3%	-3%
5% decrease in annuity mortality rates	-2%	-2%

## C.7.2 Use of Special Purpose Vehicles

The regulations require us to include details of any Special Purpose Vehicles (SPVs) we use to transfer risks off our balance sheet, within this report.

We do not have any SPVs.

# **D.** VALUATION FOR SOLVENCY PURPOSES



## **D.1** ASSETS

This section is about our valuation of each kind of asset for Solvency II basis. This includes explanations of:

- 1. How the value of each asset for Solvency II is different from valuing it for group reporting to our Canadian parent on a C-IFRS basis.
- 2. The valuation bases, methods and main assumptions used for Solvency II and those used for C-IFRS financial reporting for the financial year ended 31 December 2022.
- 3. differences between ILG and subsidiary Solvency II asset valuation bases, methods and assumptions.

The Solvency II Balance Sheet is in Appendix 2.

## 1. Valuation differences - Solvency II v IFRS

## **Balance Sheet Extract - Assets**

Solvency II requires the Company to present a consolidated balance sheet in which the assets of the parent and its insurance subsidiaries are presented as those of a single economic entity. This requires that the carrying amount of the Company's investment in each of those subsidiaries is replaced by the fair value of the underlying assets held by those subsidiaries.

All insurance subsidiaries, as well as ancillary service undertakings and insurance holding companies, are fully consolidated into the balance sheet on a line by line basis, by replacing the Company's investment in the subsidiary with the assets and liabilities of the subsidiary on a Solvency II basis.

All other participations are consolidated on the basis of the Company's proportional share of the subsidiaries' adjusted net equity and reported in the investments line in the group's balance sheet as 'Holdings in related undertakings, including participations'.

Consequently, the assets reported in the group balance sheet are a combination of directly owned and indirectly owned assets. The Company is responsible for the valuation of its directly owned assets. Indirectly owned assets are valued by subsidiary companies in accordance with group policy and the valuation approach is subsequently reviewed by ILG.

For the purposes of this report, as the Company is availing of the exemption under Section 300 of the Companies Act 2014 not to prepare consolidated group financial statements, the Company has produced financial comparatives on a C-IFRS basis. The C-IFRS numbers shown in this report have been used for group reporting to our Canadian parent. The methods used to consolidate the C-IFRS numbers for Solvency II reporting have not been subject to external audit.

The value for each material class of asset on the consolidated balance sheet at 31 December 2022 is shown below as well as any valuation differences between Solvency II and the C-IFRS basis.

2022				
Asset Type (€m)	Note	C-IFRS	Valuation / Reclassification Adjustments	Solvency II
Goodwill	1	42	(42)	—
Deferred acquisition costs	2	369	(369)	—
Intangible assets	3	37	(37)	—
Deferred tax assets	4	—	2	2
Property, plant & equipment held for own use	5	109	11	120
Property (other than for own use)	6	31	_	31
Holdings in related undertakings, including participations	7	51	—	51
Equities	8	31	_	31
Government bonds	9	2,265	(20)	2,246
Corporate bonds	9	1,940	(7)	1,933
Collateralised securities	9	_	_	_
Investment funds	10	55	1	56
Derivatives	11	20	_	20
Deposits other than cash equivalents	12	148	_	148
Unit linked assets	13	52,874	_	52,874
Loans and mortgages	14	205	(19)	186
Reinsurance recoverables	Section D.2	3,098	(1,357)	1,741
Insurance & intermediaries receivables	15	378	(343)	36
Reinsurance receivables	16	174	-	174
Receivables (trade, not insurance)	17	1		2
Cash and cash equivalents	12	123	(2)	122
Any other assets, not elsewhere shown	18	691	(135)	556

2021				
Asset Type (€m)	Note	C-IFRS	Valuation / Reclassification Adjustments	Solvency II
Goodwill	1	42	(42)	—
Deferred acquisition costs	2	359	(359)	—
Intangible assets	3	33	(29)	4
Deferred tax assets	4	3	—	3
Property, plant & equipment held for own use	5	108	18	126
Property (other than for own use)	6	32	—	32
Holdings in related undertakings, including participations	7	54	(23)	31
Equities	8	46	—	46
Government bonds	9	2,846	—	2,846
Corporate bonds	9	2,416	1	2,417
Collateralised securities	9	45	—	45
Investment funds	10	63	—	63
Derivatives	11	4	—	4
Deposits other than cash equivalents	12	44	_	44
Unit linked assets	13	59,287	—	59,287
Loans and mortgages	14	135	1	136
Reinsurance recoverables	Section D.2	3,292	(1,101)	2,191
Insurance & intermediaries receivables	15	354	(329)	25
Reinsurance receivables	16	156	_	156
Receivables (trade, not insurance)	17	15	_	15
Cash and cash equivalents	12	140	_	140
Any other assets, not elsewhere shown	18	559	(136)	423

## 2. Valuation Bases, Methods and Main Assumptions - Solvency II v C-IFRS

Solvency II sometimes uses a different set of valuation bases, methods and main assumptions than companies use for IFRS financial reporting. In this section we show where there are differences, and what those differences are, across various asset types as they apply for the financial year ended 31 December 2022.

## Note 1: Goodwill

Solvency II purposes:	C-IFRS reporting purposes:
As per Article 12 of the Delegated Act, goodwill is valued at nil for Solvency II purposes.	Goodwill is measured at cost less accumulated impairment losses on a C-IFRS basis.

## **Note 2: Deferred Acquisition Costs**

Solvency II purposes:	C-IFRS reporting purposes:
As per Article 12 of the Delegated Act, deferred acquisition costs are valued at nil for Solvency II purposes.	Acquisition costs for investment contracts represent those costs directly associated with acquiring new investment management service contracts. The Group defers these costs to the extent that they are expected to be recoverable out of future revenues to which they relate.

## Note 3: Intangible Assets

Solvency II purposes:	C-IFRS reporting purposes
As per Article 12 of the Delegated Act, intangible assets are valued at nil for Solvency II purposes, unless the intangible asset can be sold separately, and the Group can demonstrate that there is a value for the same or similar assets derived in accordance with Article 10 of the Delegated Act.	<b>Computer Software</b> Computer software is carried at cost, less amortisation (over a period of three to fifteen years) less provision for impairment, if any. The external costs and identifiable internal costs of acquiring and developing software are capitalised where it is probable that future economic benefits that exceed its cost will flow from its use over more than one year.

## **Note 4: Deferred Tax Asset**

Solvency II purposes:	C-IFRS reporting purposes
Deferred tax is recognised when transactions or events have occurred at the balance sheet date which will result in either more, or less tax being receivable than is due on the current year's tax return. A deferred tax asset can arise where Solvency II asset values are lower than those reported in the tax base accounts, technical provisions show a lower surplus than has been reported in the tax base accounts or where there are tax losses carried forward.	There is no valuation difference between Solvency II and C-IFRS basis.

## Note 5: Property, plant and equipment held for own use

Solvency II purposes:	C-IFRS reporting purposes:
<ul> <li>Property</li> <li>Owner Occupied Properties (OOP) are carried at fair value with changes in fair value included in the income statement within investment return. External chartered surveyors value OOP at least once a year at open market value. This is in accordance with the Appraisal and Valuation Standards published by the Royal Institution of Chartered Surveyors (RICS) in the U.K. and Ireland and follows the guidelines on the most appropriate way to value OOP.</li> <li>The Group revalues OOP at least once a quarter, using a commercial property price index as a guide. The revalued premises, excluding the land element, are depreciated to their residual values over their estimated useful lives (50 years), which the directors assess once a year.</li> </ul>	Property OOP is carried at cost on a C-IFRS basis.
Plant and EquipmentPlant and equipment are stated at cost, less accumulated depreciation and impairment losses. This valuation is assumed to materially approximate the fair value of these assets.The Group calculates depreciation to write off the costs of such assets to their residual value over their estimated useful lives, 	Plant and Equipment There is no valuation difference between Solvency II and C-IFRS basis.
<ul> <li>Lease assets</li> <li>On initial application of IFRS16 the Group calculated right-of-use assets on a lease by lease basis by calculating the lease liabilities of all outstanding leases (see section D.3). Right-of-use assets were equal to lease liabilities at initial application; Right-of-use assets were subsequently adjusted for onerous lease provisions.</li> <li>The Group measured its right-of-use assets at cost less accumulated depreciation and impairment losses. The Group also adjusted its right-of-use assets for any re-measurement of lease liabilities where applicable.</li> <li>The Group depreciates its right-of-use assets from the commencement date to the earlier of the end of useful life or end of lease term.</li> <li>Right-of-use assets shall also be adjusted by the amount of remeasurement of the lease liabilities. If the carrying amount of the right-of-use asset is reduced to nil any further reductions shall be recognised in the income statement.</li> <li>Minor leases held by the Group have been identified and assessed. These low value items are treated as an expense through the income statement.</li> </ul>	Lease assets There is no valuation difference between Solvency II and C-IFRS basis.

# Note 6: Property (other than for own use)

'Property (other than for own use)' means property we are holding for long-term rental yields and capital growth. It can be land or buildings.

Solvency II purposes:	C-IFRS reporting purposes:
Investment properties are carried at fair value with changes in fair value included in the income statement within investment return. External chartered surveyors value property at least once a year at open market value. This is in line with the Appraisal and Valuation Standards published by the Royal Institution of Chartered Surveyors (RICS) in the UK and Ireland and follows the guidelines on the most appropriate way to value property. Fair values take into account the highest and best use of the property and are based on yields which are applied to arrive at the property valuation. Investment properties are revalued at least once a quarter using a commercial property price index as a guide.	External chartered surveyors value property at least once a year at open market value. This is in line with IAS 40 Investment Property and IFRS 13 Fair Value Measurement and with guidance set down by their relevant professional bodies (RICS). There is no valuation difference between Solvency II and C-IFRS basis.

# Note 7: Holdings in related undertakings, including participations

Solvency II purposes:	C-IFRS reporting purposes:
Participations are holdings of 20% or more of the voting rights or capital in subsidiary companies, where the subsidiary company is not fully consolidated. Companies that are classified as insurance holding companies, insurance or reinsurance undertakings or ancillary service units are fully consolidated. All other companies such as investment companies or other holding companies are classified as participations and brought into the group's balance sheet as holdings in related undertakings. Participations are valued as the percentage of the participation's Net Asset Value on a Solvency II basis. Further details on participations are included in section E1.2.	For C-IFRS reporting, participations are fully consolidated (i.e. on a line by line basis) if there is 'control' over that entity. The majority of companies within the Group are subsidiaries of the Company and therefore fully consolidated.

# **Note 8: Equities**

Equities include common shares, preferred shares and exchange traded funds.

Solvency II purposes:	C-IFRS reporting purposes:
The Group values quoted equities based on the fair value determined by the closing bid price from the exchange where they are principally traded.	There is no valuation difference between Solvency II and IFRS basis.
Management value unquoted equities in line with principles set down by the European Venture Capital Association. An unquoted equity valuation report is presented to the board at least once a year for review and approval.	

# Note 9: Government Bonds, Corporate Bonds and Collateralised Securities

Solvency II purposes:	C-IFRS reporting purposes:
The Group values bonds based on the fair value determined by referring to quoted market bid prices. These are primarily from third-party independent pricing sources. If there are price movements above specified tolerances, the Group makes sure those movements are correct by checking a second pricing source.	For C-IFRS, bonds are valued at market value, which approximates to fair value, with the exception of private placements which are valued at amortised cost and are inclusive of accrued interest.
Where prices are not quoted in an active market, the Group determines fair values by valuation models. The Group maximises the use of observable inputs and minimises the use of unobservable inputs when measuring the fair value. The Group uses a 'mark to model' valuation basis to determine a value appropriate to the industry sector. The model uses public bond spread data as a proxy for current spreads on fixed-interest assets. The Group then uses this to develop a yield curve to discount the cash flows underlying the private placement to obtain its value.	
For a limited number of small exposures or short duration bonds, the Group uses amortised cost as a proxy for the mark to model valuation basis.	

# **Note 10: Investment Funds**

Investment funds principally include Money Market Funds (MMFs).

Solvency II purposes:	C-IFRS reporting purposes:
The Group values MMFs at fair value based on a quoted market price where the asset is traded.	There is no valuation difference between Solvency II and C-IFRS basis.

# **Note 11: Derivatives**

Derivatives include currency forward rate contracts, currency swaps, futures contracts and forward rate agreements and options.

Solvency II purposes:	C-IFRS reporting purposes:	
The Group values derivatives based on a counterparty valuation which is verified by an independent third-party valuation service.	There is no valuation difference between Solvency II and C-IFRS basis.	

# Note 12: Deposits other than cash equivalents; Cash and cash equivalents

'Deposits other than cash equivalents' means deposits we hold for investment purposes. 'Cash and cash equivalents' means cash we have in a bank or deposit account we hold ready to use for business operations.

Solvency II purposes:	C-IFRS reporting purposes:
The Group values cash and deposits at their face value.	There is no valuation difference between Solvency II and C-IFRS basis.

# Note 13: Unit-Linked Assets

We hold unit-linked assets for the benefit of policyholders. They are made up of several kinds of investment assets, primarily:

1. property

- 2. equities
- 3. bonds
- 4. derivatives
- 5. deposits.

# Note 13.1: Property (other than for own use)

This means property we are holding for long-term rental yields and capital growth. It can be land or buildings.

Solvency II purposes:	C-IFRS reporting purposes:
The Group carries investment properties at fair value, with changes in fair value included in the income statement within investment return.	There is no valuation difference between Solvency II and C-IFRS basis.
External chartered surveyors value property at least once a year at fair value in accordance with IAS 40 Investment Property and IFRS 13 Fair Value Measurement. This is in line with the RICS Valuation - Professional Standards published by the Royal Institution of Chartered Surveyors (RICS) in the U.K. and Ireland and follows the guidelines on the most appropriate way to value property.	
Fair value is based on the highest and best use of the property, taking into account all of its particular attributes, including occupational tenancies, and prevailing market conditions.	

# Note 13.2: Equities

Equities include common shares, preferred shares and investments in collective investment schemes.

Solvency II purposes:	C-IFRS reporting purposes:
The Group values quoted equities based on the fair value determined by the closing bid price from the exchange where they are principally traded.	There is no valuation difference between Solvency II and C-IFRS basis.
Management value unquoted equities in accordance with principles set down by the European Venture Capital Association. An unquoted valuation report is presented to the board at least once a year for review and approval.	
The external manager values unlisted unit trusts using the latest published Net Asset Value (NAV).	

# Note 13.3: Bonds

Bonds include government bonds, corporate bonds and collateralised securities.

Solvency II purposes:	C-IFRS reporting purposes:
The Group values bonds based on the fair value determined by referring to quoted market bid prices. These are primarily from third-party independent pricing sources. If there are price movements above specified tolerances, the Group makes sure those movements are correct by checking a second pricing source. Where prices are not quoted in an active market, the Group determines fair values by valuation models. The Group maximises the use of observable inputs and minimises the use of unobservable inputs when measuring the fair value. The Group uses a 'mark to model' valuation basis to determine a value appropriate to the industry sector. The model uses public bond spread data as a proxy for current spreads on fixed-interest assets. The Group then uses this to develop a yield curve to discount the cash flows underlying the private placement to obtain its value.	There is no valuation difference between Solvency II and C-IFRS basis.
The Group then uses this to develop a yield curve to discount the cash flows underlying the private placement to obtain its value.	

# **Note 13.4: Derivatives**

Derivatives include Over-The-Counter derivatives (OTC), exchange traded derivatives, foreign exchange traded derivatives, currency forward rate contracts, futures contracts, forward rate agreements and options.

Solvency II purposes:	C-IFRS reporting purposes:
The Group uses the bid value supplied by the counterparty to value OTC Derivatives.	There is no valuation difference between Solvency II and C-IFRS basis.
The Group values exchange traded derivatives by using the closing price from the exchange in which they are traded. For Index Options, the Group values these using the ASK price.	
The Group values foreign exchange traded derivatives using a market feed of forward points and corresponding interest rates.	

# Note 13.5: Deposits

Solvency II purposes:	C-IFRS reporting purposes:
The Group values deposits at their face value.	There is no valuation difference between Solvency II and C-IFRS basis

# Note 14: Loans and Mortgages

Solvency II purposes:	C-IFRS reporting purposes:
The Group records loans and mortgages at fair value, determined by discounting expected future cash-flows using current market rates. Valuation inputs typically include benchmark yields and risk-adjusted spreads based on current lending activities and market activities.	For C-IFRS reporting, loans and mortgages are valued at amortised cost.

# Note 15: Insurance & intermediaries receivables

'Insurance & intermediaries receivables' includes outstanding premiums that policyholders are due to pay us.

Solvency II purposes:	C-IFRS reporting purposes:
The Group records receivables at their fair value, net of any amounts deemed as doubtful debts. Insurance debtors for the health division of the Group include overdue premiums only.	There is no valuation difference between Solvency II and C-IFRS basis. For C-IFRS reporting all outstanding insurance debtors (current & overdue) are included in insurance & intermediaries receivables.

# Note 16: Reinsurance receivables

Reinsurance receivables include the money that reinsurers are still due to pay us and the money we're due to receive from multinational pooling (MNP) arrangements.

Solvency II purposes:	C-IFRS reporting purposes:
The Group estimates amounts receivable from reinsurers in a manner consistent with the claim liability associated with the reinsured policy.	There is no valuation difference between Solvency II and C-IFRS basis.
The Group records MNP receivables on an accruals basis to account for premiums and claims activity that has not yet been agreed with the MNP.	

### Note 17: Receivables (trade, not insurance)

Receivables (trade, not insurance) relates to current tax owed to the Group.

Solvency II purposes:	C-IFRS reporting purposes:
The Group records corporation tax assets at current tax rates	There is no valuation difference between Solvency II and C-IFRS basis.

### Note 18: Any other assets, not elsewhere shown

'Any other assets, not elsewhere shown' includes other unit-linked assets not shown anywhere else on the balance sheet, for example, broker outstanding balances. This section also includes other non-linked assets not shown anywhere else on the balance sheet, for example, intercompany debtors, accrued external fees and management charges due.

Solvency II purposes:	C-IFRS reporting purposes:
The Group records receivables at their fair value, net of any	There is no valuation difference between Solvency II and C-IFRS
amounts deemed as doubtful debts. Within the Health division,	basis.
deferred risk equalisation expenses and future risk equalisation	For C-IFRS reporting deferred risk equalisation expenses and
receipts are reflected in the premium provision (within technical	future risk equalisation receipts are included in any other
provisions) under Solvency II.	assets, not elsewhere shown.

There have been no changes to the recognition and valuation basis during the year for the assets noted above. There are no classes of assets subject to operating or finance lease arrangements. For estimation uncertainty, please refer to section D.4 (Alternative Methods for Valuation).

# 3. Differences between ILG and subsidiary solvency II asset valuation bases, methods and assumptions

There are no material differences in the bases, methods and main assumptions used at the consolidated level for the valuation for solvency purposes of the Company's assets from those used by any of its subsidiaries. A description of the bases, methods and main assumptions used to value assets at the subsidiary level can be found in Section D.1 of each of the Company's (insurance) subsidiaries' SFCRs. Web addresses for these SFCRs are available in Appendix 1.

# **D.2** TECHNICAL PROVISIONS

Under Solvency II, technical provisions are generally calculated as the sum of a best estimate liability plus a risk margin, although for some lines of business the technical provisions are calculated as a whole which means that separate calculation of the best estimate and risk margin is not required.

The following table provides a breakdown of ILG's Solvency II technical provisions by entity.

Entity	2022 €m	2021 €m
Irish Life Assurance	56,652	61,691
Irish Life Health	91	109
Ark Life	0	2,642
Total	56,743	64,442

The technical provisions are the sum of the subsidiary technical provisions (including risk margin).

A description of the bases, methods and main assumptions used for the valuation can be found in Section D.2 of each of the ILG subsidiary SFCRs. Web addresses are available in Appendix 1.

The subsidiary SFCRs also contain a description of the level of uncertainty associated with the value of technical provisions.

# D.2.1

# Differences between Solvency II and C-IFRS technical provisions valuation bases, methods and assumptions

The following table shows the differences between the Solvency II technical provisions and the technical provisions on a C-IFRS basis (including insurance contract liabilities, investment contract liabilities and unit-linked liabilities).

	2022					202	1	
€m	Solvency II Valuation	Risk Margin	Other	C-IFRS Valuation	Solvency II Valuation	Risk Margin	Other	C-IFRS Valuation
Irish Life Assurance	56,652	(330)	2,146	58,469	61,691	(385)	1,903	63,210
Irish Life Health	91	(5)	429	515	109	(6)	415	518
Ark Life		_	_	_	2,642	(51)	276	2,866
Total	56,743	(335)	2,575	58,984	64,442	(442)	2,594	66,594

The technical provisions are valued using assumptions and methodologies consistent with Solvency II and C-IFRS. The risk margin is only applicable to the Solvency II valuation approach and is meant to represent the extra premium that another insurer would require for taking over the insurance portfolio. However, some of the principles behind the risk margin calculation are included in the C-IFRS valuation approach.

# **D.2.2**

# **Matching Adjustment**

The matching adjustment is not applied by ILG.

# D.2.3

# **Volatility Adjustment**

The volatility adjustment is applied by ILA. The table below shows the impact of a change to zero of the volatility adjustment on the financial position of ILG.

		2022			2021		
€m	<b>WITH</b> volatility adjustment	WITHOUT volatility adjustment	Impact of volatility adjustment reducing to zero	<b>WITH</b> volatility adjustment	WITHOUT volatility adjustment	Impact of volatility adjustment reducing to zero	
Technical Provisions	56,743	56,840	97	64,442	64,460	19	
Basic Own Funds	1,884	1,832	(52)	2,237	2,225	(12)	
Eligible Own Funds	1,828	1,775	(52)	2,204	2,192	(12)	
Solvency Capital Requirement (SCR)	1,066	1,068	2	1,331	1,331	1	
Minimum Capital Requirement (MCR)	480	481	—	599	599	_	
Total	177%	171%	(6)%	168%	167%	(1)%	

The impact of removing the volatility adjustment has increased over the year due to an increase in the volatility adjustment from 3bps to 19bps.

# D.2.4

# **Transitional Measures**

We do not apply the transitional risk-free interest rate-term structure. Nor do we apply the transitional deduction to technical provisions.

# D.2.5

# **Recoverables from Reinsurance Contracts and Special Purpose Vehicles**

Details of recoverables from reinsurance contracts and special purpose vehicles can be found in Section D.2 of the ILG subsidiary SFCRs.

# **D.3** OTHER LIABILITIES

This section is about our valuation of each kind of 'other liability' for Solvency II purposes. This includes explanations of:

- 1. how the value of each other liability for Solvency II is different from valuing it for Group reporting to our Canadian parent on a C-IFRS basis.
- 2. the valuation bases, methods and main assumptions used for Solvency II and those used for C-IFRS financial reporting for the financial year ended 31 December 2022.
- 3. differences between ILG and subsidiary Solvency II other liability valuation bases, methods and assumptions.

The Solvency II balance sheet is in Appendix 2.

# 1. Valuation Differences - Solvency II v C-IFRS

# **Balance Sheet Extract - Other Liabilities**

For Solvency II reporting purposes, and similar to the asset section above (section D.1), the Company is required to present a group balance sheet in which the liabilities of the Company and its insurance subsidiaries are presented as those of a single economic entity.

The liabilities, as shown in the group balance sheet, are therefore a combination of the Company's direct and indirect liabilities.

The Company uses the same bases, methods and main assumptions to measure Other Liabilities in the consolidated balance sheet as those used by the subsidiaries.

The value for each material class of other liability on the Solvency II consolidated balance sheet at 31 December 2022 is shown below.

	2022				
Liability Type (€m)	Note	C-IFRS	Valuation / Reclassification Adjustments	Solvency II	
Contingent liabilities	1	(15)	—	(15)	
Other provisions	2	(139)	101	(38)	
Pension benefit obligations	3	_	—	_	
Deposits from reinsurers	4	(223)	9	(214)	
Deferred tax liabilities	5	(99)	(58)	(157)	
Derivative liabilities	See Section D.1.2	(6)	—	(6)	
Debts owed to credit institutions	6	(29)	—	(29)	
Financial Liabilities other than debts owed to credit institutions	7	(14)	—	(14)	
Insurance & intermediaries payables	8	(510)	(14)	(524)	
Reinsurance payables	9	(402)	268	(134)	
Payables (trade, not insurance)	10	(14)	—	(14)	
Other liabilities	11	(530)	101	(429)	

	2021					
Liability Type (€m)	Note	C-IFRS	Valuation / Reclassification Adjustments	Solvency II		
Contingent liabilities	1	(16)	—	(16)		
Other provisions	2	(153)	106	(47)		
Pension benefit obligations	3	(1)	—	(1)		
Deposits from reinsurers	4	(108)	(1)	(109)		
Deferred tax liabilities	5	(106)	(87)	(193)		
Derivative liabilities	See Section D.1.2	(6)	—	(6)		
Debts owed to credit institutions	6	(20)	—	(20)		
Financial Liabilities other than debts owed to credit institutions	7	(15)	—	(15)		
Insurance & intermediaries payables	8	(471)	_	(471)		
Reinsurance payables	9	(405)	260	(145)		
Payables (trade, not insurance)	10	(25)	1	(24)		
Other liabilities	11	(317)	101	(216)		

# 2. Valuation Bases, Methods and Main Assumptions - Solvency II v C-IFRS

In this section you'll find the valuation basis for Solvency II purposes for each class of liability in the table above. We also explain the differences between Solvency II and the C- IFRS financial reporting when it comes to valuation bases, methods and main assumptions used for the financial year ended 31 December 2022.

# **Note 1: Contingent liabilities**

Solvency II purposes:	C-IFRS reporting purposes:
Contingent liabilities must be recognised on the balance sheet under Solvency II. The value of contingent liabilities is equal to the expected present value of future cash flows required to settle the contingent liability over the lifetime of that contingent liability, using the basic risk-free interest rate term structure.	There are no valuation differences between Solvency II and C-IFRS basis.

# **Note 2: Other provisions**

'Other provisions' primarily include a property related provision for dilapidation.

The valuation adjustment to other provisions is in relation to Deferred Front End Fees (DFEF).

Solvency II purposes:	C-IFRS reporting purposes:
The Group derives the value of each provision by management	Initial fees earned and incremental costs (mainly commission)
reviewing and evaluating the expected outflow required to settle	paid on sale of an investment contract are deferred and
the liability to which the provision applies. These reviews are	recognised over the expected life of the contract. The Group
presented to the Board Audit Committee for approval and inclusion	estimates the expected life of the contracts based on current
in the Qualitative Reporting Templates (QRTs).	experience and the term of the contracts. The Group reviews
Similar to DAC, as per Article 12 of the Delegated Act, DFEF are	this at least once a year. The maximum amortisation period for
valued at nil for Solvency II purposes.	DFEF is 20 years.

# **Note 3: Pension benefit obligations**

We operate a defined benefit pension scheme and a hybrid scheme with a defined benefit element. Some staff of ILG participate in a defined benefit pension scheme - an Irish scheme sponsored by Canada Life Irish Holding Company Limited (CLIH), a member of the Canada Life Group. These three schemes are closed to new members and from 30 June 2018, were closed to future accrual. Existing members have joined our defined contribution plan for future service pension provision beyond this date. Members have retained the benefits they accrued up to the date of closure of the schemes and these benefits are still linked to final salary.

These schemes are funded by contributions into separately administered trust funds. The benefits paid from the defined benefit schemes are based on percentages of the employees' final pensionable pay for each year of credited service. Under the rules of each of the Irish Life schemes, pension increases are wholly at the discretion of the schemes' principal employer.

Solvency II purposes:	C-IFRS reporting purposes:
The net obligation of the Group's defined benefit schemes represent the present value of the obligation to employees in respect of services to date, less the fair value of the plan assets. It is based on the IAS19 accounting standard.	There is no valuation difference between Solvency II and C-IFRS basis.
The external scheme actuary calculates the present value of the obligation once a year. The present value of the obligation is determined by discounting the estimated future cash flows.	
The discount rate is based on the market yield of high quality corporate bonds that have maturity dates approximating to the terms of the pension liability.	
The estimated future cash-flows are based on the accrued past service benefits, future salary inflation, future price inflation and assumptions made about mortality.	

This table shows the annual movement in our Benefit Obligation liabilities:

Benefit obligation	2022 (€m)	2021 (€m)
Benefit obligation as at 1 January	(1,517)	(1,464)
Current service cost	(1)	(1)
Net interest cost	(23)	(20)
Actuarial loss (experience adjustments, financial and demographic assumption changes	520	(174)
Contributions by plan participants	_	_
Curtailment gain	1	1
Settlement gain	_	34
Liabilities extinguished on settlement	_	81
Benefits paid	36	26
Benefit obligation as at 31 December	(984)	(1,517)

This table shows the nature and composition of our plan assets:

Asset Type	2022 Fair Value (€m)	2022 Plan Assets (%)	2021 Fair Value (€m)	2021 Plan Assets (%)
Equities	246	21	527	35
Bonds	803	69	874	58
Property	111	10	112	7
Cash and cash equivalents	5	_	3	_
Fair value of plan assets at 31 December	1,165	100	1,516	100

This table shows the pension benefit obligations recognised in the SII balance sheet:

Asset Type	2022 (€m)	2021 (€m)
Benefit obligation as at 31 December	(984)	(1,517)
Fair value of plan assets at 31 December	1,165	1,516
Plan surplus / (deficit)	181	(1)
Unrecognised amount of plan surplus due to asset ceiling	(181)	_
Pension Benefit Obligation as at 31 December	-	(1)

Under International Financial Reporting Interpretations Committee (IFRIC) 14, The Limit on a Defined Benefit Asset, Minimum Funding Requirements and their Interaction, the company must assess whether a pension asset has economic benefit to the company through future contribution reductions or refunds. In the event that the company is not entitled to a benefit, a limit or 'asset ceiling' is applied. An asset ceiling of €181m was required as at 31 December 2022 (31 December 2021 : Nil).

# **Note 4: Deposits from reinsurers**

Deposits from reinsurers are funds held by the Group under reinsurance contracts. Premiums and claims due in the period are paid to or withdrawn from the funds withheld account.

Solvency II purposes:	C-IFRS reporting purposes:
The Group estimates amounts payable to reinsurers in a manner consistent with the claim liability associated with the reinsured policy.	There is one valuation difference between Solvency II and C-IFRS basis related to mortgage assets included within the funds withheld account. These mortgages are measured at amortised cost for C-IFRS (fair value for SII).

# **Note 5: Deferred tax liabilities**

Deferred tax is recognised in respect of all timing differences that have originated, but not yet reversed, at the balance sheet date. This means where transactions or events have occurred at that date it will result in an obligation to pay more tax or a right to pay less tax.

When calculating a net deferred tax liability, deferred tax assets are offset only to the extent that it is more likely than not that there will be suitable taxable profits from which the future reversal of the underlying timing differences can be deducted. The tax rate used to calculate the deferred tax balance is the rate that's expected to be in-force at the time the tax becomes payable. There is no expiry date of taxable temporary differences.

Solvency II purposes:	C-IFRS reporting purposes:
<ul> <li>Article 15 of the Delegated Act dictates how the Group accounts for deferred tax. It says that the Group should</li> <li>Recognise and value deferred taxes in relation to all assets and liabilities, including technical provisions.</li> <li>Value deferred taxes on the basis of the difference between the values ascribed to assets and liabilities recognised and valued in accordance with Article 82 of SI 485 of the European Union (Insurance and Reinsurance) Regulations 2015 and in the case of technical provisions in accordance with Articles 83 to 98 and the values ascribed to assets and liabilities as recognised and valued for tax purposes.</li> </ul>	There are no valuation differences between Solvency II and C-IFRS basis. However there is a deferred tax effect, resulting from the various accounting differences between Solvency II and C-IFRS as discussed throughout this document.
Only ascribe a positive value to deferred tax assets where it is probable that future taxable profit will be available against which the deferred tax asset can be used, taking into account any legal or regulatory requirements on the time limits relating to the carry forward of unused tax losses or the carry forward of unused tax credits.	

# Note 6: Debts owed to credit institutions

'Debts owed to credit institutions' means bank overdrafts held with credit institutions.

Solvency II purposes:	C-IFRS reporting purposes:
The Group values bank overdrafts at their face value.	There is no valuation difference between Solvency II and C-IFRS basis.

# Note 7: Financial Liabilities other than debts owed to credit institutions

'Financial liabilities other than debts owed to credit institutions refers to liabilities under lease commitments.

Solvency II purposes:	IFRS reporting purposes:
Lease liabilities On initial application of IFRS16 lease liabilities were measured as the present value of lease payments that were not paid at the date of commencement. These payments were discounted using an incremental borrowing rate ("IBR") based on a group borrowing rate.	There are no valuation differences between Solvency II and C-IFRS basis.
The Group will increase its lease liabilities to reflect the interest charge and will reduce the liabilities for any lease payments made.	
The Group will remeasure lease liabilities if there are any lease modifications or if there is a change in the lease payments. The lease liability shall also be re-measured by the Group if there is a change in either the lease term or a change in the assessment of an option to purchase the underlying asset. These remeasurements may also lead to a change in the discount rate used.	
Minor leases held by the Group have been identified and assessed. These low value items are treated as an expense through the income statement.	

# Note 8: Insurance and intermediaries payable

'Insurance and intermediaries payables' refers to the balance of outstanding claims payable to policyholders, commissions payable and premiums on deposit.

Solvency II purposes:	C-IFRS reporting purposes:
The Group records payables on an accruals basis.	There are no valuation differences between Solvency II and C-IFRS basis.

# Note 9: Reinsurance payables

'Reinsurance payables' represent the balance due to reinsurers for outstanding reinsurance premiums and experience rating refunds for monies due to multinational pooling (MNP) arrangements.

Solvency II purposes:	C-IFRS reporting purposes:
The Group records payables on an accruals basis.	There are no valuation differences between Solvency II and
The Group records MNP payables on an accruals basis to account	C-IFRS basis.
for premiums and claims activity that has not yet been agreed with	The difference noted in the table above arises as a result of the
the MNP.	reinsurance impact of the risk equalisation.

# Note 10: Payables (trade, not insurance)

'Payables (trade, not insurance)' represent the current tax liability of the Group.

Solvency II purposes:	C-IFRS reporting purposes:
The Group provides corporation tax payable on taxable profits at current tax rates.	There are no valuation differences between Solvency II and C-IFRS basis.

# Note 11: Other liabilities

'Other liabilities' includes other unit-linked liabilities not shown anywhere else on the balance sheet, for example outstanding balances with brokers. This section also includes other non-linked liabilities not shown anywhere else on the balance sheet, for example intercompany liabilities, other taxation balances (PAYE, Exit Tax) and accruals.

Solvency II purposes:	C-IFRS reporting purposes:
The Group records payables on an accruals basis. The unearned portion of the risk equalisation premium credit is removed from other liabilities and included within technical provisions.	There are no valuation differences between Solvency II and C-IFRS basis. For C-IFRS reporting the unearned portion of the risk equalisation premium credit is included in other liabilities.

During the year there have been no changes to the recognition and valuation basis of the liabilities noted above.

During 2017, one of our insurance subsidiaries, ILA, granted a legal charge over a block of assets to support liabilities to a specific policyholder. The value of these assets at the end of 2022 was  $\in$ 182m (2021:  $\in$ 258m). ILA has substantially retained the benefit of all the risks and rewards associated with these assets and continue to recognise them as available to meet the liability to the policyholder. In certain circumstances, the policyholder could enforce the charge and obtain control of the assets to offset our obligation to them under the policy, the likelihood of which is remote.

For estimation uncertainty, please refer to section D.4 (Alternative Methods for Valuation).

# 3. Differences between the ILG and subsidiary solvency II other liability valuation bases, methods and assumptions

There are no material differences in the bases, methods and main assumptions at consolidated level for the valuation for solvency purposes of the Company's other liabilities from those used by any of its subsidiaries. A description of the bases, methods and main assumptions used to value other liabilities at the subsidiary level can be found in Section D.3 of each of the Company's (insurance) subsidiaries' SFCRs. Web addresses are available in Appendix 1.

# **D.4** ALTERNATIVE METHODS FOR VALUATION

# Overview of methodology for valuing invested assets

The Technical Specification (EIOPA 14/209) outlines the Solvency II rules on how to value assets and liabilities, other than technical provisions. It says that, unless otherwise stated, the default reference framework should be the international accounting standards, as adopted by the European Commission in line with Regulation (EC) No 1606/2002.

In most cases those international accounting standards (IFRS) and Solvency II give consistent valuations.

IFRS 13 (Fair Value Measurement) requires a company to disclose how they value assets and liabilities across level 1, 2 and 3. This is the fair value hierarchy.

- > Level 1: fair value measurements based on quoted market prices (unadjusted) in active markets for identical assets or liabilities that the entity can access at the measurement date.
- Level 2: fair value measurements based on inputs other than quoted prices included within level 1 that are observable for the asset or liability either directly (i.e. as prices) or indirectly (i.e. derived from prices).
- > Level 3: fair value measurements based on valuation techniques that include inputs for the asset and liability that are based on unobservable market data.

Level 1 and 2 show what's known as a 'mark to market' approach. This means values are based on readily available prices in orderly transactions that are sourced externally.

Level 3 shows a 'marked to model' approach. This means values are based on assumptions or financial models.

Where assets are 'marked to model' the relevant primary investment manager must maintain supporting documentation addressing:

> a description of the process followed (model design) and the data/assumptions used by the approach (including assessment of data quality)

- > the reason why a 'mark to market' approach is not possible
- the sign-off process applied in reviewing the valuation and other applicable controls (such as any applicable benchmarking of valuation output to other comparable methods)
- > the level of uncertainty inherent in the valuation approach and an assessment of the model's performance in this case, which should include any particular circumstances where the approach would be expected to be ineffective
- > the results of any independent check performed in relation to model outputs
- possible alternative valuation models where primary models are complex.

For invested assets, we expect that our primary investment managers maintain:

- > sufficient independence in valuing assets
- sufficient documentation of applicable standards and guidelines
- > sufficient control over valuation models
- > sufficient management information
- consistent governance between internally and externally managed funds.

This is set out in the Group's investment management agreements.

We base estimates and associated assumptions on experience and various other factors that we believe to be reasonable under the circumstances. These factors are reflected in our judgements about the carrying amounts of assets and liabilities that are not objectively verifiable. We review estimates and underlying assumptions on an on-going basis. Where necessary, we revise them to reflect current conditions. This applies to uncertainties that arise on estimations we use when we value assets and liabilities.

# **D.5** ANY OTHER INFORMATION

No other items to note.

# **E.** CAPITAL MANAGEMENT

This section describes the components of our Own Funds as at 31 December 2022, as well as the policies and processes we use to make sure we meet all regulatory capital requirements when we manage Own Funds.

# E.1 Own Funds

'Own Funds' refers to the excess of the value of our assets over the value of our liabilities, where the value of our liabilities includes technical provisions and other liabilities.

Own Funds are divided into three tiers based on their permanence, and how well they can absorb losses. Tier 1 funds are of the highest quality.

We manage our Own Funds so that the solvency position stays within a targeted range although management may choose to operate outside this targeted range from time to time in order to provide financial flexibility.

# E.1.1

# **Management of Own Funds**

Our policy is to manage the capital base so that we meet all regulatory requirements. We also aim to maintain investor, creditor and market confidence, and to make sure there is enough capital to support our future growth. Our business planning process, which considers projections over a five year time frame, informs our capital management.

We manage our Own Funds so that we maintain high quality capital, mainly equity. The assets backing our Own Funds are mainly made up of:

- > relatively secure assets such as fixed interest assets, as well as some owner occupied property holdings
- > the expected value of future profits from our existing business, which we include when we calculate technical provisions (as discussed in section D.2 Technical Provisions). A large part of this value is offset by capital requirements in the Solvency Capital Requirement (SCR).

# E.1.2 Components of Own Funds

This table sets out and assesses the way we value and calculate our Own Funds:

Solvency II Own Fund Item	How we value Own Funds (according to Solvency II rules)	Assessment
		This is the share capital and share premium, based on the company's statutory accounts.
Share premium account related to ordinary share capital	Directive 2009/138.	All of the company's share capital and share premium is classed as Tier 1 unrestricted.
Surplus fundsArticle 91 of Directive 2009/138 (Article 106 of SI 485) defines surplus funds: "1. Surplus funds shall be deemed to be accumulated profits which have not 		The definition is understood to mean surplus available to With Profit fund holders.
	Delegated Act.	The reconciliation reserve equals the excess of assets over liabilities from the Group Solvency II balance
		<ul> <li>i) Own shares - n/a</li> <li>ii) Foreseeable dividends</li> </ul>
Reconciliation reserve	Valued in accordance with Article 70 of the Delegated Act.	<ul><li>iii) The basic own fund items listed above - ordinary share capital, share premium and surplus fund</li></ul>
		<ul> <li>iv) Restrictions relating to the Group's ring-fenced funds - see below</li> </ul>
		In line with Article 69, all reconciliation reserve is classed as Tier 1 unrestricted.
Restrictions in respect of the Group's ring-fenced funds	Valued in accordance with Article 81 of the Delegated Act.	Restrictions apply in respect of the assets in the Group's ring-fenced funds. The amount which must be deducted from Own Funds is calculated separately for each ring-fenced fund as: the value of assets held within the ring-fenced fund minus the value of the liabilities of the ring-fenced fund minus the SCR for the ring-fenced fund. The deduction in respect of each ring-fenced fund is subject to a minimum of zero.
Expected profits included in the future premiums	Valued in accordance with Article 70 of the Delegated Act.	Expected profit in future premiums contributes to the Group's Own Funds, as discussed in section C.4.1 Expected Profit Included in Future Premium. This is classed as Tier 1 unrestricted and is already included in the reconciliation reserve amount.

We do not hold any hybrid instruments.

51

This table shows the breakdown of our Own Funds:

€m	31 December 2022	31 December 2021
Tier 1 - unrestricted		
Issued share capital	40	40
Share premium account	360	360
Surplus funds		—
Reconciliation reserve	1,606	1,923
Tier 2		
Tier 3		
Value of net deferred tax assets	2	3
Available Own Funds (before foreseeable dividends and adjustments)	2,009	2,326
Foreseeable dividends, distributions and charges	(125)	(89)
Ring-fenced funds adjustment (Participating Funds)		_
Total eligible Own Funds to meet the Group SCR	1,884	2,237
Deductions for participations in other financial undertakings	(54)	(30)
Exclude Tier 3 for MCR eligible own funds	(2)	(3)
Total eligible Own Funds to meet the Group MCR	1,827	2,204

ILG uses Method 1, as referred to in Articles 230 and 233 of Directive 2009/138/EC (Article 223 of SI 485), to consolidate its subsidiaries' balances. Under Method 1, those subsidiaries in which ILG holds a controlling interest and which are classed as insurance holding companies, insurance or reinsurance undertakings, or ancillary service units (service companies) are fully consolidated on a line-by-line basis. All other company types are treated as participations and are included on a Solvency II net asset basis in the balance sheet. Companies in which ILG owns a minority interest, or that are dormant, are not included in the consolidation.

Intra-group transactions, in so far as they relate to transactions between companies within ILG that are fully consolidated under Method 1, are eliminated as part of the consolidation process. Transactions with companies that lie outside the Group (even if they are part of the wider Lifeco group) and transactions with companies that are consolidated under the adjusted equity method, and included as participations, are not eliminated as part of the group consolidation.

## **Reconciliation reserve**

The reconciliation reserve will vary over time based on the experience of the Group, including lapse and claims, expense levels and the impact of writing future new business.

# **Changes in Own Funds**

Own Funds have decreased by €353m in 2022, this takes into account dividend payments.

The decrease is largely due to:

- a. dividend payments; and
- **b.** economic experience including the increase in risk-free rates

The decrease was partially offset by the profits which emerged from our existing businesses across the Group. Movements in the Company's Own Funds in the future will depend on the Company's experience and dividend payments. We intend to manage our Own Funds so that the solvency position stays within a targeted range, as noted at the beginning of Section E.1 Own Funds.

# **Deferred taxes**

The Company's Own Funds include a deferred tax asset of  $\notin 2m$  at 31 December 2022 (2021:  $\notin 3m$ ). A deferred tax asset can arise where Solvency II asset values and technical provisions show a lower surplus that has been reported in the tax base accounts or where there are tax losses carried forward.

# **Ring-fenced funds**

We have three ring-fenced funds relating to our pension schemes, and two ring-fenced funds relating to our Participating Business.

In the table above, there is a nil deduction for ring-fenced funds on 31 December 2022. This relates to the excess of the surplus over the SCR in our ring-fenced Participating Funds.

For our pension schemes, the excess of liabilities over assets at 31 December 2022 is nil (2021: (€1m) liability). We show this on the balance sheet as a liability, and so it does not result in any additional available assets. As a result, we do not need to make any deductions to Own Funds relating to these pension schemes.

# Deductions to Own Funds and restrictions on transferability

In relation to the MCR only, there is a deduction to our Group Own Funds of €54m (2021: €30m) which is for participations in other financial undertakings (including non-regulated undertakings carrying out financial activities). This represents the requirement to replace Own Funds as calculated under Solvency II with the Own Funds as calculated under the undertakings' local sectoral rules. These funds would all count as Tier 1 funds under the local capital basis, where local tiering is applied. This is for our non-insurance financial undertakings in the group.There are no significant restrictions on how we can transfer our Own Funds. The table below compares the Own Funds for the principal non-insurance financial undertaking companies in the group as calculated on a Solvency II basis using the methods laid out for them by their local regulator.

31 December 2022		€m		
Name of undertaking	Type of undertaking	Own Funds on SII basis	Own Funds on own sectoral basis	SCR on own sectoral basis
Cornmarket Group Financial Services Ltd	Credit institution, investment firm and financial institution	32	32	6
Invesco Limited	Credit institution, investment firm and financial institution	8	8	0
Accumen & Trust DAC	Credit institution, investment firm and financial institution	2	2	0
Conexim Advisors Limited	Credit institution, investment firm and financial institution	4	4	1
APT Wealth Management Limited	Credit institution, investment firm and financial institution	2	2	1
Harvest Financial Services Limited	Credit institution, investment firm and financial institution	1	1	0
Vigo Health	Credit institution, investment firm and financial institution	-2	-2	0
Irish Life Ark Dublin dac	Other	4	4	4
Total		54	54	11

# Limits on eligibility of capital

The limits on eligible Tier 2 capital, Tier 3 capital and restricted Tier 1 capital have no impact on our eligible Own Funds to cover the SCR.

ILG has no restricted Tier 1 or Tier 2 capital as at 31 December 2022. We hold an amount of €2m (2021: €3m) as Tier 3 capital which represents the value of the net deferred tax assets held.

# E.1.3

# Eligible Own Funds to cover Solvency Capital Requirement (SCR) and Minimum Capital Requirement (MCR)

This table sets out our eligible Own Funds to cover the SCR and MCR:

€m	2022	2021
Tier 1 - unrestricted	2,007	2,323
Tier 2	_	_
Tier 3	2	3
Available Own Funds (before foreseeable dividends and adjustments)	2,009	2,326
Foreseeable dividends, distributions and charges	(125)	(89)
Total eligible Own Funds to meet the Group SCR	1,884	2,237
Solvency Capital Requirement (SCR)	1,066	1,331
Solvency Ratio	177%	168%
Total eligible Own Funds to meet the Group SCR	1,884	2,237
Deductions for participations in other financial undertakings	(54)	(30)
Exclude Tier 3 for MCR eligible own funds	(2)	(3)
Total eligible Own Funds to meet the Group MCR	1,827	2,204
Minimum Capital Requirement (MCR)	480	599
Minimum Capital Ratio	381%	368 %

# E.1.4

# Restrictions on Own Funds to meet Capital Requirements

There are regulatory restrictions on the proportion of capital requirements that can be met by Tier 2 and 3 basic Own Funds in determining the eligible Own Funds to meet the SCR and MCR capital requirements. The impact of these restrictions is shown in the table below:

Solvency II rules on Own Fund tiering	31 December 2022 % Coverage	Comment
Tier 1 Own Funds must be at least 50% of SCR	176%	No restrictions
Tier 3 Own Funds must be less than 15% of SCR	— %	No restrictions
Tier 2+3 Own Funds must not exceed 50% of SCR	— %	No restrictions
Tier 1 Own Funds must be at least 80% of MCR	392%	No restrictions
Tier 2 Own Funds must be less than 20% of MCR	— %	No restrictions

Solvency II rules on Own Fund tiering	31 December 2021 % Coverage	Comment
Tier 1 Own Funds must be at least 50% of SCR	168%	No restrictions
Tier 3 Own Funds must be less than 15% of SCR	— %	No restrictions
Tier 2+3 Own Funds must not exceed 50% of SCR	- %	No restrictions
Tier 1 Own Funds must be at least 80% of MCR	374%	No restrictions
Tier 2 Own Funds must be less than 20% of MCR	— %	No restrictions

# E.1.5

# Equity in C-IFRS financial reporting compared to Solvency II Own Funds

We set out a quantitative and qualitative explanation of any material differences between equity as shown in ILG's unaudited C-IFRS balance sheet and the excess of assets over liabilities as calculated for Solvency purposes.

The main differences between the equity in our C-IFRS balance sheet and the Solvency II Own Funds arise due to:

- > The way we value insurance contract liabilities (including reinsurance assets) and investment contract liabilities under C-IFRS differs from how technical provisions are valued under Solvency II (as discussed in section D.2 Technical Provisions).
- > C-IFRS allows us to defer incremental acquisition costs and upfront fees through a Deferred Acquisition Costs (DAC) asset and Deferred Front End Fees (DFEF) liability. These are not allowed under Solvency II valuation rules (as discussed in section D.1 Assets and D.3 Other Liabilities above).
- Our goodwill and intangible assets are valued as nil under Solvency II (as discussed in section D.1 Assets above).
- > We adjust deferred tax liabilities to reflect the impact on tax when assets and liabilities are valued differently (as discussed above).

This table shows the difference between the equity under C-IFRS and the Solvency II Own Funds at the year end.

€m	31 December 2022	31 December 2021
Solvency II eligible Own Funds to meet Group SCR	1,884	2,237
Differences in technical provisions	(783)	(918)
Investment contracts DAC and DFEF	268	256
Asset valuation differences	36	20
Differences in valuation of goodwill and intangible assets	79	71
Deferred tax	56	87
Proposed dividends	125	89
Other	13	(10)
C-IFRS shareholder equity plus non-controlling interest	1,678	1,832

# E.1.6

# **Transitional arrangements**

We do not use any Solvency II transitional arrangements.

# E.1.7 Ancillary Own Funds

We do not have any ancillary own fund items.

# **E.2** SOLVENCY CAPITAL REQUIREMENT SPLIT BY RISK MODULE

# E.2.1

# Calculation of the Solvency Capital Requirement

The SCR, at 31 December 2022 is shown below.

€m	31 December 2022	31 December 2021
Market risk	601	879
Life Underwriting risk	665	765
Health Underwriting risk	213	266
Operational risk	108	86
Counterparty risk	49	45
Diversification impacts	(422)	(531)
Gross SCR	1,214	1,510
Intangible asset risk	_	3
Loss absorbing capacity of deferred tax	(151)	(177)
Loss absorbing capacity of Technical Provisions	(12)	(21)
Adjustment due to Ring- Fenced Funds	3	6
Capital Requirement for non-insurance entities (consolidated using the adjusted equity method)	11	9
Group SCR	1,066	1,331

ILG uses Method 1 to consolidate all its subsidiaries' SCRs.

ILA uses simplifications in the counterparty default risk module. ILH use a simplification for the calculation of lapse risk within the health underwriting risk module. No additional simplified SCR calculations are applied at ILG level.

No undertaking-specific parameters have been used in the calculation of the Standard Formula.

# E.2.2

# Solvency Capital Requirement by Entity

The SCR at 31 December 2022, split by entity is shown in the following table.

Entity	31 December 2022 €m	31 December 2021 €m
SCR based on consolidated data for all ILG insurance entities, holding and service companies		
Insurance Entities		
Irish Life Assurance	1,024	1,173
Irish Life Health	65	67
Ark Life	_	118
Pension Schemes		
ILA pension scheme	_	6
Proportional share of the relevant sectoral capital requirements for financial institutions		
Non insurance entities	11	9
Total ILG pre consolidation	1,100	1,373
Total ILG post consolidation	1,066	1,331

There was a decrease in the SCR over 2022. Although new business led to an increase in the SCR, this was more than offset by the impact of market movements (particularly equity and interest rates) and release of capital as existing business runs off.

# E.2.3 Group Diversification Effect

The following table shows the material sources of group diversification effects:.

31 December 2022 €m	Sum of risk sub-modules (undiversified)	Diversified Risk module	Diversification benefit within risk module
Market	766	591	175
Life	953	665	287
Health	271	213	58
Non-Life	0	0	0
Counterparty Default		48	
Operational		108	
Diversification benefit (across risk modules)		(419)	
Intangible asset risk		0	
Loss absorbing capacity of deferred tax		(151)	
Capital Requirement for non insurance entities		11	
SCR		1,066	

31 December 2021 €m	Sum of risk sub-modules (undiversified)	Diversified Risk module	Diversification benefit within risk module
Market	1,054	860	194
Life	1,107	765	342
Health	337	266	70
Non-Life	0	0	0
Counterparty Default		45	
Operational		86	
Diversification benefit (across risk modules)		(525)	
Intangible asset risk		3	
Loss absorbing capacity of deferred tax		(177)	
Capital Requirement for non insurance entities		9	
SCR		1,331	

There are material diversification benefits both within each risk module, and across the combined ILG SCR compared to the sum of the solo SCRs , due to the diversity of business and risks across ILG.

# E.2.4

# **Calculation of the Minimum Capital Requirement**

The tables below show the inputs to the MCR:

MCR Inputs	31 December 2022 €m	31 December 2021 €m
Linear MCR	563	641
SCR	1,066	1,331
MCR Cap (45% of SCR)	480	599
MCR Floor	267	333
Combined MCR	480	599
Absolute Floor of the MCR	4	4
MCR	480	599

# **E.3** USE OF DURATION BASED SUB-MODULE IN THE CALCULATION OF THE SOLVENCY CAPITAL REQUIREMENT

We do not use the duration based equity risk sub-module.

# E.4 DIFFERENCES BETWEEN STANDARD FORMULA AND ANY INTERNAL MODEL USED

During 2022, neither ILG nor any of its subsidiaries used an internal model for the calculation of its SCR.

# **E.5** NON-COMPLIANCE WITH THE MINIMUM CAPITAL REQUIREMENT AND NON-COMPLIANCE WITH THE SOLVENCY CAPITAL REQUIREMENT

During 2022 we were in compliance with the SCR and MCR requirements.

# **E.6** ANY OTHER INFORMATION

No other items to note.

**GLOSSARY** 



Abbreviations and ac	ronyms
Ark Life	Irish Life Ark Dublin DAC (formerly Ark Life Assurance DAC)
BAC	Board Audit Committee
Board	Board of directors of the company
CBI	Central Bank of Ireland
ССО	Chief Compliance Officer
CEO	Chief Executive Officer
CIA	Chief Internal Auditor
C-IFRS	Canadian International Financial Reporting Standards (the financial reporting standard established by the Canadian Accounting Standards Board)
CORC	Compliance and Operational Risk Committee
CRO	Chief Risk Officer
ERC	Executive Risk management Committee
EIOPA	European Insurance and Occupational Pensions authority
FD	Finance Director
ILA	Irish Life Assurance plc
ILG, We the Company	Irish Life Group Limited
ILH	Irish Life Health dac
Lifeco	Great West Lifeco Inc.
MCR	Minimum capital requirement
ORSA	Own Risk and Solvency assessment
PRA	Prudential Regulation Authority
SCR	Solvency Capital Requirement
The Group, Irish Life Group	Irish Life Group Limited and its direct and indirect subsidiary companies
VA	Volatility Adjustment
	A second s

# **Ancillary Own Funds**

Investment, or capital, that's been promised to a company but not paid. For Solvency II, this counts as capital towards an insurer's Solvency Capital Requirement. However, it only counts as Ancillary Own Funds - and therefore towards Solvency II requirements - if:

- > the insurer could call in the capital at any point
- > there are no conditions attached to transferring the capital
- > the regulator has approved the commitment to transfer the capital.

# Annual premium equivalent

Annual premium equivalent (APE) is a common sales measure calculation used by insurance companies, where the sales are measured by taking the value of regular premiums, plus 10% of single premiums written during the year.

## **Assets under administration**

Assets managed by a financial institution on behalf of a client.

# **Capital add-on**

An additional amount of capital which the supervisory authority may, in exceptional circumstances, require a company to hold over and above the Solvency Capital Requirement.

# **Correlation factors**

Factors which reflect the relationships between the risks included in the calculation of the Solvency Capital Requirement.

# **Defined Contribution**

Defined contribution (DC) schemes are occupational pension schemes where a customer's contributions and their employer's contributions are both invested and the proceeds used to buy a pension and/or other benefits at retirement. The value of the ultimate benefits payable from the DC scheme depends on the amount of contributions paid, the investment return achieved less any fees and charges, and the cost of buying the benefits.

57

# **Delegated act**

One of the tools the EU uses to put a law in place. Generally, they use an 'implementing act' for ruling on procedure and on how to follow legislation that already exists in other acts. They use a 'delegated act' for ruling on the content of legislation. A delegated act might, for example, add or change elements of a piece of legislation that are not fundamental to that legislation's essence.

The Solvency II regime involves both implementing acts and delegated acts.

# **Derivatives**

Financial products made up of assets packaged together. The value of the product depends on - or 'derives' from - the value of the underlying assets. The asset could be, for example, currency or a commodity. Futures and options are examples of derivatives.

### **Duration based equity risk sub-module**

This allows a company to hold a lower SCR in respect of some equity holdings, as long as it meets certain conditions and gets approval from the supervisory authority.

## **Forward rate agreements**

An agreement to buy a particular amount of currency at a fixed price on a fixed date in the future.

### **Future discretionary benefits**

Benefits which insurance companies may pay in addition to the minimum benefits payable under a policyholders' contract. For example, for participating business (see definition), bonuses may be paid to policyholders based on the profits of the participating fund.

## **Hybrid instruments**

An investment product that combines two or more different financial instruments, usually an equity and a debt security.

### Lapse rate

A measure of how often customers cancel their policies early or stop paying premiums. It is usually calculated as the number of policies which lapsed in a given year out of the total number of policies that were in place in that year.

# Loss absorbing capacity of technical provisions

The reduction in the SCR which arises due to reductions in future discretionary benefits (see definition) expected in adverse scenarios.

### **Own Risk and Solvency Assessment (ORSA)**

A set of processes which assess a company's risk profile and the capital it needs to hold in light of these risks. It assesses both the current risk profile, and what it is likely to be in the future. It helps us make decisions, and analyse strategy and risk. In line with standard insurance regulations, we carry out an ORSA each year.

### **Participating business**

Policies where the benefits paid to policyholders include bonuses which vary depending on the profits earned by a fund (the 'participating fund') which the company maintains.

### **Premium Provision**

The premium provision is the Unearned Premium Reserve (which is set equal to the portion of the premium for business written before the valuation date which has not yet been earned) plus an allowance for additional costs expected to be incurred in relation to business written before the valuation date. The Unearned Premium Reserve is balanced by a premium receivable asset.

### **Ring-fenced fund**

A fund where a company cannot use the assets within the fund to meet liabilities outside the fund.

# **Risk Equalisation**

Risk equalisation is a process that aims to equitably neutralise differences in insurers' costs that arise due to variations in the age profile of the insurers. Risk equalisation involves transfer payments between health insurers to spread some of the claims cost of the high-risk older and less healthy members amongst all the private health insurers in the market in proportion to their market share.

### Special purpose vehicle

An entity formed by a company for a particular project or task, usually to hold assets.

# **Transitional arrangements**

Arrangements which allow companies to gradually switch from the Solvency I to Solvency II capital calculation basis.

### With profit fund holders

Policyholders whose benefits include bonuses which vary depending on the profits earned by a 'participating fund' (see 'participating business' definition).



# Appendices



Amounts in the tables that follow are in €'000s.

# APPENDIX 1 Web addresses for ILG insurance subsidiaries' SFCRs

Irish Life Assurance plc (ILA)

https://www.irishlife.ie/solvency-and-financial-condition-reports/

Irish Life Health dac (ILH)

https://www.irishlifehealth.ie/privacy-and-legal/solvency-and-financial-condition

# S.02.01.02 **Balance Sheet**

Bala	ince Sheet	Solvency II value
	Assets	C0010
R0030	Intangible assets	0
R0040	Deferred tax assets	2,191
R0050	Pension benefit surplus	0
R0060	Property, plant & equipment held for own use	119,455
R0070	Investments (other than assets held for index-linked and unit-linked contracts)	4,514,177
R0080	Property (other than for own use)	30,590
R0090	Holdings in related undertakings, including participations	50,721
R0100	Equities	31,386
R0110	Equities - listed	31,386
R0120	Equities - unlisted	0
R0130	Bonds	4,178,331
R0140	Government Bonds	2,245,502
R0150	Corporate Bonds	1,932,829
R0160	Structured notes	0
R0170	Collateralised securities	0
R0180	Collective Investments Undertakings	56,084
R0190	Derivatives	19,595
R0200	Deposits other than cash equivalents	147,471
R0210	Other investments	0
R0220	Assets held for index-linked and unit-linked contracts	52,874,334
R0230	Loans and mortgages	185,863
R0240	Loans on policies	1,304
R0250	Loans and mortgages to individuals	0
R0260	Other loans and mortgages	184,559
R0270	Reinsurance recoverables from:	1,740,904
R0280	Non-life and health similar to non-life	94,950
R0290	Non-life excluding health	0
R0300	Health similar to non-life	94,950
R0310	Life and health similar to life, excluding index-linked and unit-linked	1,638,040
R0320	Health similar to life	61,633
R0330	Life excluding health and index-linked and unit-linked	1,576,407
R0340	Life index-linked and unit-linked	7,914
R0350	Deposits to cedants	0
R0360	Insurance and intermediaries receivables	35,550
R0370	Reinsurance receivables	174,252
R0380	Receivables (trade, not insurance)	1,672
R0390	Own shares (held directly)	0
R0400	Amounts due in respect of own fund items or initial fund called up but not yet paid in	0
R0410	Cash and cash equivalents	121,866
R0420	Any other assets, not elsewhere shown	555,679
R0500	Total assets	60,325,942

# S.02.01.02 Balance Sheet (continued)

Bala	nce Sheet (continued)	Solvency II value
	Liabilities	C0010
R0510	Technical provisions - non-life	90,916
R0520	Technical provisions - non-life (excluding health)	0
R0530	TP calculated as a whole	0
R0540	Best Estimate	0
R0550	Risk margin	0
R0560	Technical provisions - health (similar to non-life)	90,916
R0570	TP calculated as a whole	0
R0580	Best Estimate	85,702
R0590	Risk margin	5,214
R0600	Technical provisions - life (excluding index-linked and unit-linked)	4,462,191
R0610	Technical provisions - health (similar to life)	544,170
R0620	TP calculated as a whole	0
R0630	Best Estimate	506,896
R0640	Risk margin	37,274
R0650	Technical provisions - life (excluding health and index-linked and unit-linked)	3,918,021
R0660	TP calculated as a whole	0
R0670	Best Estimate	3,779,520
R0680	Risk margin	138,501
R0690	Technical provisions - index-linked and unit-linked	52,189,961
R0700	TP calculated as a whole	52,821,342
R0710	Best Estimate	-785,147
R0720	Risk margin	153,766
R0740	Contingent liabilities	14,860
R0750	Provisions other than technical provisions	38,171
R0760	Pension benefit obligations	0
R0770	Deposits from reinsurers	214,063
R0780	Deferred tax liabilities	157,007
R0790	Derivatives	5,479
R0800	Debts owed to credit institutions	29,339
R0810	Financial liabilities other than debts owed to credit institutions	14,070
R0820	Insurance & intermediaries payables	523,921
R0830	Reinsurance payables	133,592
R0840	Payables (trade, not insurance)	14,282
R0850	Subordinated liabilities	0
R0860	Subordinated liabilities not in BOF	0
R0870	Subordinated liabilities in BOF	0
R0880	Any other liabilities, not elsewhere shown	429,278
R0900	Total liabilities	58,317,130
R1000	Excess of assets over liabilities	2,008,812

# S.05.01.02 Premiums, claims, expenses by line of business (non life)

		Line of Business for: non-life insurance and reinsurance obligations (direct business and accepted proportional reinsurance <b>Medical expense insurance</b>	Total
	Premiums written	C0010	C0200
R0110	Gross - Direct Business	600,451	600,451
R0120	Gross - Proportional reinsurance accepted		0
	Gross - Non-proportional reinsurance accepted		0
R0140	Reinsurers' share	438,418	438,418
R0200	Net	162,033	162,033
	Premiums earned	· · · · ·	
R0210	Gross - Direct Business	589,777	589,777
R0220	Gross - Proportional reinsurance accepted		0
R0230	Gross - Non-proportional reinsurance accepted		0
R0240	Reinsurers' share	430,626	430,626
R0300	Net	159, 151	159,151
	Claims incurred		
R0310	Gross - Direct Business	446,382	446,382
	Gross - Proportional reinsurance accepted		0
R0330	Gross - Non-proportional reinsurance accepted		0
R0340	Reinsurers' share	322,012	322,012
R0400	Net	124,370	124,370
	Changes in other technical provisions		
	Gross - Direct Business	15,596	15,596
	Gross - Proportional reinsurance accepted		0
R0430	Gross - Non-proportional reinsurance accepted		0
R0440	Reinsurers' share	11,385	11,385
R0500	Net	4,211	4,211
R0550	Expenses incurred	116,231	116,231
	Other expenses	·	
R1300	Total expenses		116,231

4	
×	
5	
Ē	
Δ	
Δ.	

# S.05.01.02

# Premiums, claims and expenses by line of business (life)

Life

		Line	e of Business for: life insurance obligations	: life insurance c	bligations		Life reinsuran	Life reinsurance obligations	
	Health insurance	Insurance with profit participation	Index-linked and unit-linked insurance	Other life insurance	Annuities stemming from non-life insurance contracts and relating to health insurance obligations	Annuities stemming from non-life insurance contracts and relating to insurance obligations other than health insurance obligations	Health reinsurance	Life reinsurance	Total
-	C0210	C0220	C0230	C0240	C0250	C0260	C0270	C0280	C0300
Premiums written R1410 Gross	114.341	762	6.222.713	825.444					7.163.259
	11,799								418,242
R1500 Net	102,542	762	6,206,187	435,526					6,745,017
Premiums earned									
Gross	111,886	762	6,222,713	823,551					7,158,912
R1520 Reinsurers' share	11,799	0	16,525	389,918					418,242
Net	100,087	762	6,206,187	433,633					6,740,669
Claims incurred									
R1610 Gross	65,817	5,706	5,036,319	498,101					5,605,944
R1620 Reinsurers' share	8,720	0	18,182	305,023					331,925
R1700 Net	57,097	5,706	5,018,138	193,078					5,274,018
Changes in other technical provisions									
R1710 Gross	7,541	-3,465	-6,487,612	-1,843,092					-8,326,628
R1720 Reinsurers' share	-102	0	-5,513	-903,557					-909,172
Net	7,643	-3,465	-6,482,099	-939,535					-7,417,456
R1900 Expenses incurred	35,572	207	304,316	131,489					471,584
R2500 Other expenses									172
R2600 Total expenses								1	471,755

# S.22.01.22 Impact of long term guarantees measures and transitionals

		Amount with Long Term Guarantee measures and transitionals	Impact of transitional on technical provisions	Impact of transitional on interest rate	Impact of volatility adjustment set to zero	Impact of matching adjustment set to zero
		C0010	C0030	C0050	C0070	C0090
R0010	Technical provisions	56,743,068	0	0	96,686	0
R0020	Basic own funds	1,829,691	0	0	-52,426	0
R0050	Eligible own funds to meet Solvency Capital Requirement	1,883,949	0	0	-52,426	0
R0090	Solvency Capital Requirement	1,066,403	0	0	1,648	0

# **APPENDIX 6** S.23.01.22

# Own Funds

Basic own funds before deduction for participations in other financial sector as foreseen in article 68 of Delegated Regulation 2015/35

R0030 Share premium account R0040 Initial funds, members' of		1				
R0020Non-available calledR0030Share premium accountR0040Initial funds, members' of		Total	Tier 1 unrestricted	Tier 1 restricted	Tier 2	Tier 3
R0020Non-available calledR0030Share premium accountR0040Initial funds, members' of		C0010	C0020	C0030	C0040	C0050
R0020Non-available calledR0030Share premium accountR0040Initial funds, members' of	ross of own shares)	40,067	40,067			
R0040 Initial funds, members' of	ut not paid in ordinary share capital at group level	0				
		360,058	360,058			
	ontributions or the equivalent basic own-fund item for mutual and mutual-type undertakings	0				
R0050 Subordinated mutual me		0				
	nated mutual member accounts at group level	0				
R0070 Surplus funds	funds at more level	75	75			
R0080 Non-available surplu	funds at group level	0			1	
R0090 Preference shares R0100 Non-available prefere	nce shares at group level	0				
R0110 Share premium account		0				
	remium account related to preference shares at group level	0				
R0130 Reconciliation reserve	<b>u</b>	1,481,421	1,481,421		1	
R0140 Subordinated liabilities		0		(	0 0	
R0150 Non-available subord	nated liabilities at group level	0				
R0160 An amount equal to the	alue of net deferred tax assets	2,191				2,191
	he value of net deferred tax assets not available at the group level	0				
	supervisory authority as basic own funds not specified above	0				
	ids related to other own funds items approved by supervisory authority	0				
	eported as part of a specific own fund item)	0				
	r interests at group level	0				
	cial statements that should not be represented by the reconciliation reserve ria to be classified as Solvency II own funds					
	ins to be classified as concernly in own target ins in other financial undertakings, including non-regulated undertakings carrying out financial activitie	s 54,121	54,121			
	ording to art 228 of the Directive 2009/138/EC	0				
	ons where there is non-availability of information (Article 229)	0			1	
	ns included by using D&A when a combination of methods is used	0				
R0270 Total of non-available of	n fund items	0	0	(	0 0	0
R0280 Total deductions		54,121	54,121		0 0	0
R0290 Total basic own funds a	er deductions	1,829,691	1,827,501	(	0 0	2,191
		1,020,001	1,021,001		0	7 -
Ancillary own funds	a na sala na san Malan Ilakia na dagana d	0				
Posto Unpaid and uncalled ord	nary share capital callable on demand al funds, members' contributions or the equivalent basic own fund item for mutual and mutual -	0				
type undertakings, calla	le on demand	0				
R0320 Unpaid and uncalled pre	erence shares callable on demand	0				
	nent to subscribe and pay for subordinated liabilities on demand	0				
-	antees under Article 96(2) of the Directive 2009/138/EC	0				
-	antees other than under Article 96(2) of the Directive 2009/138/EC	0				
	calls under first subparagraph of Article 96(3) of the Directive 2009/138/EC	0				
R0370 Supplementary member R0380 Non available ancillary of	calls - other than under first subparagraph of Article 96(3) of the Directive 2009/138/EC	0				
R0390 Other ancillary own func		0				
R0400 Total ancillary own fund		0			0	0
						-
Own funds of other final P0410 Credit Institutions invost		es 54,258	54,258			
R0420 Institutions for occupation	nent firms, financial institutions, alternative investment fund managers, UCITS management compani- trait retirement provision	0				
R0430 Non regulated entities c		0				
R0440 Total own funds of other	, ,	54,258	54,258		0 0	0
					·	-
		Total	Tier 1	Tier 1	Tier 0	Tior 2
		Total	unrestricted	restricted	Tier 2	Tier 3
A 4 4 4	DDA such shall a such a state of the first	C0010	C0020	C0030	C0040	C0050
-	the D&A, exclusively or in combination of method 1		1		1	
	then using the D&A and combination of method	0				
Total available own fund	hen using the D&A and combination of method net of IGT s to meet the consolidated group SCR (excluding own funds from other financial				1	
R0520 sector and from the und	ertakings included via D&A)	1,829,691	1,827,501		0 0	2,191
R0530 Total available own fund	s to meet the minimum consolidated group SCR o meet the consolidated group SCR (excluding own funds from other financial sector and	1,827,501	1,827,501		0 0	
R0560 from the undertakings in	o meet the consolidated group SCR (excluding own funds from other financial sector and cluded via D&A )	1,829,691	1,827,501			2,191
R0570 Total eligible own funds	o meet the minimum consolidated group SCR (group)	1,827,501	1,827,501	(	0 0	
R0610 Minimum consolidated		479,881				
	ts to Minimum Consolidated Group SCR	380.82%			-	
R0660 Total eligible own funds undertakings included vi	p meet the group SCR (including own funds from other financial sector and from the D&A $)$	1,883,949	1,881,759	(	0 0	2,191
andonaninga moluudu vi		1,066,403				
R0680 Group SCR	ts to group SCR including other financial sectors and the undertakings included via D&A	176.66%				
R0680 Group SCR		00000				
R0680 Group SCR R0690 Ratio of Eligible own fur	1-100	C0060				
R0680 Group SCR R0690 Ratio of Eligible own fur Reconciliation reserve		2,008,812				
R0680 Group SCR R0690 Ratio of Eligible own fur Reconcilliation reserve R0700 Excess of assets over li		1				
R0680         Group SCR           R0690         Ratio of Eligible own fur           Reconciliation reserve         R0700           Excess of assets over li         R0710           Own shares (held direct         R0710		125 000				
R0680       Group SCR         R0690       Ratio of Eligible own fur         Reconcilitation reserve         R0700       Excess of assets over li         R0710       Own shares (held direct         R0720       Forseeable dividends, compared	stributions and charges	125,000 402 392				
R0680         Group SCR           R0690         Ratio of Eligible own fur           Reconciliation reserve         R0700           Excess of assets over it         R0710           R0710         Own shares (held direct           R0720         Forseeable dividends, c           R0730         Other basic own fund ite	stributions and charges ns	125,000 402,392				
R0680         Group SCR           R0690         Ratio of Eligible own fur           Reconciliation reserve         R0700           Excess of assets over it         R0710           R0710         Own shares (held direct           R0720         Forseeable dividends, c           R0730         Other basic own fund ite	stributions and charges ms own fund items in respect of matching adjustment portfolios and ring fenced funds					
R0680       Group SCR         R0690       Ratio of Eligible own fur         Reconciliation reserve         R0700       Excess of assets over li         R0710       Own shares (held direct         R0720       Forseeable dividends, c         R0730       Other basic own fund its         R0740       Adjustment for restricted	stributions and charges ms own fund items in respect of matching adjustment portfolios and ring fenced funds					
R0680       Group SCR         R0690       Ratio of Eligible own fur         Reconciliation reserve       R0700         Excess of assets over li       R0710         R0710       Own shares (held direct         R0720       Forseeable dividends, c         R0730       Other basic own fund it         R0740       Adjustment for restricted         R0750       Other non available own         R0760       Reconciliation reserve	stributions and charges ms own fund items in respect of matching adjustment portfolios and ring fenced funds	402,392				
R0680       Group SCR         R0690       Ratio of Eligible own fur         Reconciliation reserve       R0700         Excess of assets over li       R0710         Own shares (held direct       R0720         Forseeable dividends, c,       R0730         Other basic own fund its       R0740         Adjustment for restricter       R0750         Other non available own       R0760         Reconciliation reserve       Expected profits	stributions and charges ns own fund items in respect of matching adjustment portfolios and ring fenced funds funds	402,392				
R0680       Group SCR         R0690       Ratio of Eligible own fur         Reconciliation reserve       R0700         Excess of assets over il       R0710         R0710       Own shares (held direct         R0720       Forseeable dividends, c         R0730       Other basic own fund itt         R0740       Adjustment for restricter         R0750       Other non available own         R0760       Reconciliation reserve         Expected profits       R0770         Expected profits       R0770	stributions and charges ns own fund items in respect of matching adjustment portfolios and ring fenced funds funds I in future premiums (EPIFP) - Life business	402,392				
R0680       Group SCR         R0690       Ratio of Eligible own fur         Reconciliation reserve       R0700         Excess of assets over li       R0710         R0710       Dwn shares (held direct         R0720       Forseeable dividends, ct         R0730       Other basic own fund its         R0750       Other non available own         R0760       Reconciliation reserve         Expected profits       Expected profits include         R0780       Expected profits include         R0780       Expected profits include	stributions and charges ns own fund items in respect of matching adjustment portfolios and ring fenced funds funds	402,392				

# S.25.01.22 Solvency Capital Requirement - for groups using the standard formula and partial internal model

		Gross solvency capital requirement	USP	Simplifications
		C0110	C0090	C0120
R0010	Market risk	603,318		
R0020	Counterparty default risk	48,868		
R0030	Life underwriting risk	667,267		
R0040	Health underwriting risk	213,335		
R0050	Non-life underwriting risk	0		
R0060	Diversification	-423,638		
			USP Key	
R0070	Intangible asset risk	0	For life underw	-
			1 - Increase in t benefits	he amount of annuity
R0100	Basic Solvency Capital Requirement	1,109,149	9 - None	
			For health und	erwriting risk:
	Calculation of Solvency Capital Requirement	C0100	1 - Increase in t benefits	he amount of annuity
R0130	Operational risk	108,079		viation for NSLT health
R0140	Loss-absorbing capacity of technical provisions	-11,557	premium ris	
R0150	Loss-absorbing capacity of deferred taxes	-150,708	3 - Standard de gross	viation for NSLT health
R0160	Capital requirement for business operated in accordance with Art. 4 of Directive 2003/41/EC	0	premium ris	
R0200	Solvency Capital Requirement excluding capital add-on	1,054,964	4 - Adjustment reinsurance	factor for non-proportional
R0210	Capital add-ons already set	0	5 - Standard de	viation for NSLT health
R0220	Solvency capital requirement for undertakings under consolidated method	1,066,403	reserve risk 9 - None	
	Other information on SCR		For non-life un	derwriting risk:
R0400	Capital requirement for duration-based equity risk sub-module	0	4 - Adjustment	factor for non-proportional
R0410	Total amount of Notional Solvency Capital Requirements for remaining part	1,048,686	reinsurance 6 - Standard de	viation for non-life
R0420	Total amount of Notional Solvency Capital Requirements for ring fenced funds	1,493	premium ris	k
R0430	Total amount of Notional Solvency Capital Requirements for matching adjustment portfolios	0	7 - Standard de premium ris	viation for non-life gross
R0440	Diversification effects due to RFF nSCR aggregation for article 304	0		viation for non-life
R0470	Minimum consolidated group solvency capital requirement	479,881	reserve risk 9 - None	
	Information on other entities			
R0500	Capital requirement for other financial sectors (Non-insurance capital requirements)	11,440		
R0510	Credit institutions, investment firms and financial institutions, alternative investment funds managers, UCITS management companies	11,440		
R0520	Institutions for occupational retirement provisions	0		
R0530	Capital requirement for non- regulated entities carrying out financial activities	0		
R0540	Capital requirement for non-controlled participation requirements	0		
R0550	Capital requirement for residual undertakings	0		

0

1,066,403

### Overall SCR

R0560 SCR for undertakings included via D&A

R0570 Solvency capital requirement

$\infty$
×
Δ
Ζ
2

	Country	Identification code of the undertaking	Type of code of the ID of the undertaking	Legal Name of the undertaking	Type of undertaking	Legal form	Category (mutual/ non mutual)	Supervisory Authority
Row	C0010	C0020	C0030	C0040	C0050	C0060	C0070	C0080
-	ш	635400JGZZI8GHR8QG76	LEI	1939 ILIV Consulting Limited	Mixed financial holding company as defined in Article 212 (1)(h) of Directive 2009/138/EC	Company limited by shares or by guarantee or unlimited	Non-mutual N/A	N/A
2	ш	253567	Specific code	Acumen & Trust DAC	Credit institution, investment firm and financial institution	Company limited by shares or by guarantee or unlimited	Non-mutual	Central Bank of Ireland
m	ш	635400SV1WVURPOMZF20	LEI	Acumen & Trust Pension Trustees DAC	Other	Company limited by shares or by guarantee or unlimited	Non-mutual N/A	N/A
4	ш	6354000PE1JFGG2MP752	ΓEI	APT Wealth Management Limited	Credit institution, investment firm and financial institution	Company limited by shares or by guarantee or unlimited	Non-mutual	Central Bank of Ireland
2	ш	317820	Specific code	APT Workplace Pension Limited	Other	Company limited by shares or by guarantee or unlimited	Non-mutual N/A	N/A
9	ш	635400FAX6V29RD4PX38	LEI	APTFS Nominees Limited	Other	Company limited by shares or by guarantee or unlimited	Non-mutual N/A	N/A
~	ш	542622	Specific code	BCRM Financial Holdings (Ireland) DAC	cial holding company as defined in Article 212 (1)(h) of Directive 2 Company limited by shares or by guarantee or unlimited	Company limited by shares or by guarantee or unlimited	Non-mutual	N/A
~~	ш	33613	Specific code	City Life Limited	Other	Company limited by shares or by guarantee or unlimited	Non-mutual N/A	N/A
6	ш	497076	Specific code	Clearview Investments & Pensions Limited	Credit institution, investment firm and financial institution	Company limited by shares or by guarantee or unlimited	Non-mutual	Non-mutual Central Bank of Ireland
10	ш	635400YCEMRA2M95SK72	LEI	Conexim Advisors Limited	Credit institution, investment firm and financial institution	Company limited by shares or by guarantee or unlimited	Non-mutual	Central Bank of Ireland
5	ш	729337	Specific code	Cornmarket Civil and Public Sector Master trust dac	Other	Company limited by shares or by guarantee or unlimited	Non-mutual N/A	N/A
12	ш	635400GGXFZAHNQE8Y22	ΓEI	Cornmarket Group Financial Services Limited	Credit institution, investment firm and financial institution	Company limited by shares or by guarantee or unlimited	Non-mutual	Central Bank of Ireland
13	GB	635400FBR5OL6NLRFR10	ΓEI	Cornmarket Insurance Services Limited	Credit institution, investment firm and financial institution	Company limited by shares or by guarantee or unlimited	Non-mutual	Financial Conduct Authority
4	GB	2138009Z2YMNSZF44G47	ΓE	EIS Financial Services Limited	Credit institution, investment firm and financial institution	Company limited by shares or by guarantee or unlimited	Non-mutual	Non-mutual Financial Conduct Authority
15	Ш	6354009Z0DEV7FHISO42	ΓEI	Harvest Financial Services Limited	Credit institution, investment firm and financial institution	Company limited by shares or by guarantee or unlimited	Non-mutual	Central Bank of Ireland
16	Ш	635400KLDUXFJHMN1U61	ΓEI	Harvest Trustees Limited	Other	Company limited by shares or by guarantee or unlimited	Non-mutual N/A	N/A
17	Ш	659140	Specific code	ILGAPT Limited	cial holding company as defined in Article 212 (1)(h) of Directive $2($ company limited by shares or by guarantee or unlimited	Company limited by shares or by guarantee or unlimited	Non-mutual	N/A
18	ш	662149	Specific code	ILGWM Limited	cial holding company as defined in Article 212 (1)(h) of Directive $2(company limited by shares or by guarantee or unlimited$	(Company limited by shares or by guarantee or unlimited	Non-mutual	N/A
19	Ш	699868	Specific code	ILHAWK Limited	cial holding company as defined in Article 212 (1)(h) of Directive $2(company limited by shares or by guarantee or unlimited$	(Company limited by shares or by guarantee or unlimited	Non-mutual	N/A
20	N	635400YXOAFSOBHZXV22	ΓEI	Ilona Financial Group, Inc.	Other	Company limited by shares or by guarantee or unlimited	Non-mutual N/A	N/A
21	ш	716620	Specific code	ILP Master Trustee dac	Other	Company limited by shares or by guarantee or unlimited	Non-mutual	N/A
22	Ш	635400JW5GK2ZTTW 0K19	LEI	ILP Pension Trustees Dac	Other	Company limited by shares or by guarantee or unlimited	Non-mutual N/A	N/A
23	ш	6354009KK2LTCN6JWN73	ΓEI	Invesco Limited	Credit institution, investment firm and financial institution	Company limited by shares or by guarantee or unlimited	Non-mutual	Central Bank of Ireland
24	Ш	6354007UUVRKBKCOOZ27	ΓE	Invesco Trustees Dac	Other	Company limited by shares or by guarantee or unlimited	Non-mutual	N/A
25	ш	158762	Specific code	Irish Life Ark Dublin dac	Other	Company limited by shares or by guarantee or unlimited	Non-mutual N/A	N/A
26	ш	635400BSMKY1KO9XGH57	ΓE	Irrish Life Associate Holdings Unlimited Company	Other	Company limited by shares or by guarantee or unlimited	Non-mutual	N/A
27	Ш	YYV6S30E6EWZYI2FFW31	ΓE	Irish Life Assurance plc	Life insurance undertaking	Company limited by shares or by guarantee or unlimited	Non-mutual	Non-mutual Central Bank of Ireland

0	x
	×
6	
	Ζ
	1
(	ר
6	ר
•	4

Image: constraint of the constratent of the constraint of the constraint of the constraint of the							Crit	Criteria of influence			Inclusion in the scope of Group supervision	the scope	Group solvency calculation
4000         60000         6000 <t< th=""><th>ů</th><th></th><th>Type of code of the ID of the undertaking</th><th></th><th></th><th>% used for the establishment of consolidated accounts</th><th>% voting rights</th><th>Other criteria</th><th>Level of influence</th><th>Proportional share used for group solvency calculation</th><th>YES/NO</th><th>Date of decision ff art. 214 is applied</th><th>Method used and under method 1, treatment of the undertaking</th></t<>	ů		Type of code of the ID of the undertaking			% used for the establishment of consolidated accounts	% voting rights	Other criteria	Level of influence	Proportional share used for group solvency calculation	YES/NO	Date of decision ff art. 214 is applied	Method used and under method 1, treatment of the undertaking
IC         635000CZ30610466026         LU         93910U Consultant         73008         73008           IC         235570         Specific code         Amen & Trut Penion Trutee DuC         75008         75008           IC         635000CZ306104600720         DED         Amen & Trut Penion Trutee DuC         75008         75008           IC         63500000120         DED         Amen & Trut Penion Trutee DuC         75008         75008           IC         1772002         DED         Amen & Trut Penion Trutee DuC         75008         75008           IC         1772002         DED         Amende Intered DuC         75008         75008           IC         1772002         DED         Amende Intered DuC         75008         75008           IC         Amende Intered DuC         DED         Amende Intered DuC         75008         75008           IC         DED         Amende Intered DuC         T00008         70008         70008           IC         DED         Amende Intered DuC         T00008         70008         70008           IC         DED         DED         DED         DED         75008         70008           IC         DED         DED         DED         DED			C0030	C0040	C0180	C0190	C0200	C0210	C0220	C0230	C0240	C0250	C0260
Bit         Stastr         Specific code         Control Encloation         Specific code         Control Encloation         Specific code         Control Encloation         Specific code         Control Encloation         Contto Encloation         Control Encloation<			E	1939 ILIV Consulting Limited	75.00%	75.00%	75.00%		Dominant	75.00%	Included in the scope		Method 1: Adjusted equity method
(1)         (1) <td></td> <td>253567</td> <td>Specific code</td> <td>Acumen &amp; Trust DAC</td> <td>75.00%</td> <td>75.00%</td> <td>75.00%</td> <td></td> <td>Dominant</td> <td>75.00%</td> <td>Included in the scope</td> <td></td> <td>Method 1: Adjusted equity method</td>		253567	Specific code	Acumen & Trust DAC	75.00%	75.00%	75.00%		Dominant	75.00%	Included in the scope		Method 1: Adjusted equity method
(m)         (m) <td></td> <td>635400SV1WVURPOMZF20</td> <td>TEI</td> <td>Acumen &amp; Trust Pension Trustees DAC</td> <td>75.00%</td> <td>75.00%</td> <td>75.00%</td> <td></td> <td>Dominant</td> <td>75.00%</td> <td>75.00% Included in the scope</td> <td></td> <td>Method 1: Adjusted equity method</td>		635400SV1WVURPOMZF20	TEI	Acumen & Trust Pension Trustees DAC	75.00%	75.00%	75.00%		Dominant	75.00%	75.00% Included in the scope		Method 1: Adjusted equity method
(i)         (i) <td></td> <td>6354000PE1JFGG2MP752</td> <td>TEI</td> <td>APT Wealth Management Limited</td> <td>100.00%</td> <td>100.00%</td> <td>100.00%</td> <td></td> <td>Dominant</td> <td>100.00%</td> <td>100.00% Included in the scope</td> <td></td> <td>Method 1: Adjusted equity method</td>		6354000PE1JFGG2MP752	TEI	APT Wealth Management Limited	100.00%	100.00%	100.00%		Dominant	100.00%	100.00% Included in the scope		Method 1: Adjusted equity method
(m)         (m) <td></td> <td>317820</td> <td>Specific code</td> <td>APT Workplace Pension Limited</td> <td>100.00%</td> <td>100.00%</td> <td>100.00%</td> <td></td> <td>Dominant</td> <td>100.00%</td> <td>100.00% Included in the scope</td> <td></td> <td>Method 1: Adjusted equity method</td>		317820	Specific code	APT Workplace Pension Limited	100.00%	100.00%	100.00%		Dominant	100.00%	100.00% Included in the scope		Method 1: Adjusted equity method
(i)         5162.3         5 perfix code         CMM financial holdings (relarch) DAC         75.00%         75.00%           (i)         3163.3         5 perfix code         CH untertant is Persions Limited         100.00%         170.00%         170.00%           (i)         3163.3         5 perfix code         Cavoren Intered         100.00%         100.00%         100.00%           (i)         316400CCBM2349723         LEI         Commarket Civil and Public Sector Master trust dec         100.00%         100.00%         100.00%           (i)         35400CCBM24MPGF10         LEI         Commarket Civil and Public Sector Master trust dec         100.00%         100.00%         100.00%           (i)         35400CCM74MPG1         LEI         Commarket Civil and Public Sector Master trust dec         100.00% <td< td=""><td></td><td>635400FAX6V29RD4PX38</td><td>III</td><td>APTFS Nominees Limited</td><td>100.00%</td><td>100.00%</td><td>100.00%</td><td></td><td>Dominant</td><td>100.00%</td><td>100.00% Included in the scope</td><td>1</td><td>Method 1: Adjusted equity method</td></td<>		635400FAX6V29RD4PX38	III	APTFS Nominees Limited	100.00%	100.00%	100.00%		Dominant	100.00%	100.00% Included in the scope	1	Method 1: Adjusted equity method
(1)         (3) <td>7</td> <td>542622</td> <td>Specific code</td> <td>BCRM Financial Holdings (Ireland) DAC</td> <td>75.00%</td> <td>75.00%</td> <td>75.00%</td> <td></td> <td>Dominant</td> <td>75.00%</td> <td>75.00% Included in the scope</td> <td>1</td> <td>Method 1: Adjusted equity method</td>	7	542622	Specific code	BCRM Financial Holdings (Ireland) DAC	75.00%	75.00%	75.00%		Dominant	75.00%	75.00% Included in the scope	1	Method 1: Adjusted equity method
(m)         (m) <td></td> <td>33613</td> <td>Specific code</td> <td>City Life Limited</td> <td>75.00%</td> <td>75.00%</td> <td>75.00%</td> <td></td> <td>Dominant</td> <td>75.00%</td> <td>75.00% Included in the scope</td> <td>1</td> <td>Method 1: Adjusted equity method</td>		33613	Specific code	City Life Limited	75.00%	75.00%	75.00%		Dominant	75.00%	75.00% Included in the scope	1	Method 1: Adjusted equity method
(E)         613400YCEMMQAMS5Y72         (E)         (nond)         (100.00)         (100.00)         (100.00)           (E)         73937         Sperifyc cold         commarket Civil and Public Sector Master trust dic)         100.005         100.005           (E)         535400C5X7AHNQE8722         UEI         Commarket Group Financial Services Limited         100.005         100.005           (E)         635400F5MFHC042         UEI         BF Financial Services Limited         100.005         100.005           (E)         635400F5MFHC042         UEI         BF Financial Services Limited         100.005         100.005           (E)         635400F2MFHNOL01         UEI         BF Financial Services Limited         100.005         100.005           (E)         635400F2MFHNOL02         UEI         Harves Financial Services Limited         100.005         100.005           (E)         635400F2MFHNOL02         UEI         Harves Financial Services Limited         100.005         100.005           (E)         635400F2MFHNOL01         UEI         Harves Financial Services Limited         100.005         100.005           (E)         635400F2MFHNOL01         UEI         Harves Financial Services Limited         100.005         100.005           (E)         635400F2MFF		497076	Specific code	Clearview Investments & Pensions Limited	100.00%	100.00%	100.00%		Dominant	100.00%	100.00% Included in the scope		Method 1: Adjusted equity method
(E)         72337         Specific code         Commarket Cuvil and Public Sector Master trust das         (00.005         (00.0		635400YCEMRA2M955K72	TEI	Conexim Advisors Limited	100.00%	100.00%	100.00%		Dominant	100.00%	100.00% Included in the scope		Method 1: Adjusted equity method
Image: Image         Image: Image		729337	Specific code	Cornmarket Civil and Public Sector Master trust dac	100.00%	100.00%	100.00%		Dominant	100.00%	100.00% Included in the scope	1	Method 1: Adjusted equity method
G8         03400FBR50.6kuRFR10         LEI         Cimantet insurance Services Limited         100.00%		635400GGXFZAHNQE8Y22	III	Cornmarket Group Financial Services Limited	100.00%	100.00%	100.00%		Dominant	100.00%	100.00% Included in the scope	1	Method 1: Adjusted equity method
Bit         213B00922YMNSTF44G47         LEI         BF handral Services Limited         100.00% <t< td=""><td></td><td>635400FBR5OL6NLRFR10</td><td>II</td><td>Cornmarket Insurance Services Limited</td><td>100.00%</td><td>100.00%</td><td>100.00%</td><td></td><td>Dominant</td><td>100.00%</td><td>100.00% Included in the scope</td><td>1</td><td>Method 1: Adjusted equity method</td></t<>		635400FBR5OL6NLRFR10	II	Cornmarket Insurance Services Limited	100.00%	100.00%	100.00%		Dominant	100.00%	100.00% Included in the scope	1	Method 1: Adjusted equity method
E         053400920EVTHISO42         LEI         Anvest Financial Services Limited         100.00%		2138009Z2YMNSZF44G47	E	EIS Financial Services Limited	100.00%	100.00%	100.00%		Dominant	100.00%	100.00% Included in the scope	1	Method 1: Adjusted equity method
E         035400KLDWFJHMMUU61         LEI         Harvest Tratteet Limited         100.00%         100.		6354009ZODEV7FHISO42	E	Harvest Financial Services Limited	100.00%	100.00%	100.00%		Dominant	100.00%	100.00% Included in the scope	1	Method 1: Adjusted equity method
E         659140         Specific code         IGAPT Limited         75.00% <t< td=""><td></td><td>635400KLDUXFJHMN1U61</td><td>E</td><td>Harvest Trustees Limited</td><td>100.00%</td><td>100.00%</td><td>100.00%</td><td></td><td>Dominant</td><td>100.00%</td><td>100.00% Included in the scope</td><td>1</td><td>Method 1: Adjusted equity method</td></t<>		635400KLDUXFJHMN1U61	E	Harvest Trustees Limited	100.00%	100.00%	100.00%		Dominant	100.00%	100.00% Included in the scope	1	Method 1: Adjusted equity method
E         66149         Specific code         LGWM Limited         100.00%		659140	Specific code	ILGAPT Limited	75.00%	75.00%	75.00%		Dominant	100.00%	100.00% Included in the scope	1	Method 1: Adjusted equity method
E         69868         Specific code         LHAMK Limited         100.00%		662149	Specific code	ILGWM Limited	100.00%	100.00%	100.00%		Dominant	100.00%	100.00% Included in the scope	1	Method 1: Adjusted equity method
US         035400YX0AF50H12X/22         LEI         Iona Financial Group, inc.         100.00%		699868	Specific code	ILHAWK Limited	100.00%	100.00%	100.00%		Dominant	100.00%	100.00% Included in the scope		Method 1: Adjusted equity method
Image:		635400YXOAFSOBHZXV22	TEI	llona Financial Group, Inc.	100.00%	100.00%	100.00%		Dominant	100.00%	100.00% Included in the scope		Method 1: Adjusted equity method
IE         035400.W5ckZ2TTW0K19         LEI         LP Pension Trustees Dac         75.00%<		716620	Specific code	ILP Master Trustee dac	100.00%	100.00%	100.00%		Dominant	100.00%	100.00% Included in the scope	1	Method 1: Adjusted equity method
IE         0354009Kk2LTCK6.WN73         LEI         Invesco Limited         75.00%		635400JW5GK2ZTTWOK19	E	ILP Pension Trustees Dac	75.00%	75.00%	75.00%		Dominant	75.00%	75.00% Included in the scope	1	Method 1: Adjusted equity method
IE         0354007UURKBKC00227         LEI         Invesco Trusteres Dac         75.00% <td></td> <td>6354009KK2LTCN6JWN73</td> <td>II</td> <td>Invesco Limited</td> <td>75.00%</td> <td>75.00%</td> <td>75.00%</td> <td></td> <td>Dominant</td> <td>75.00%</td> <td>75.00% Included in the scope</td> <td>1</td> <td>Method 1: Adjusted equity method</td>		6354009KK2LTCN6JWN73	II	Invesco Limited	75.00%	75.00%	75.00%		Dominant	75.00%	75.00% Included in the scope	1	Method 1: Adjusted equity method
IE         158762         Specific code         Insh Life Ark Dublin dac         100.00%         100.00%         100.00%           IE         63340058/KY1K09XGH57         LEI         Irish Life Associate Holdings Untimted Company         100.00%         100.00%           IE         VYV6330E6KVZYZFFW31         LEI         Irish Life Associate Foldings Untimted Company         100.00%         100.00%		6354007UUVRKBKCO0Z27	II	Invesco Trustees Dac	75.00%	75.00%	75.00%		Dominant	75.00%	75.00% Included in the scope	1	Method 1: Adjusted equity method
IE         635400BS/WKY1K09XGH57         LE1         Irsh Life Associate Holdings Unlimited Company         100.00%         100.00%           IE         YYV6530E6EW2Y12FFW31         LE1         Irsh Life Associate plc         100.00%         100.00%		158762	Specific code	Irish Life Ark Dublin dac	100.00%	100.00%	100.00%		Dominant	100.00%	100.00% Included in the scope	v	Method 1: Adjusted equity method
IE YYV6530E6EWZYIZFFW31 LEI Irish Life Assurance plc 100.00% 100.00%		635400BSMKY1K09XGH57	LEI	Irish Life Associate Holdings Unlimited Company	100.00%	100.00%	100.00%		Dominant	100.00%	100.00% Included in the scope	V	Method 1: Adjusted equity method
		YYV6S30E6EWZYI2FFW31	LEI	Irish Life Assurance plc	100.00%	100.00%	100.00%		Dominant	100.00%	100.00% Included in the scope	<u> </u>	Method 1: Full consolidation

NovCOO10COO30COO30COO4028E635400NV60DVERJD14LEIIrish Life Financial Services LimitedEe holding company as29E635400NV6NX5VX2PAHW47LEIIrish Life Group LimitedEe holding company as30IE635400NS6N28D2B086155LEIIrish Life Group Services LimitedEe holding company as31IE213800CAQ3LRQANL691LEIIrish Life Group Services LimitedEes undertaking as def32IE235607Specific codeIrish Life Trastee Services LimitedEes undertaking as def33IE235400AFP0RY5TCRD046LEIIrish Life Trastee Services LimitedEes undertaking as def34IE68621Specific codeIrish Life Trastee Services LimitedEes undertaking as def35IE68621Specific codeIrish Life Trastee Services LimitedEes undertaking as def36IE10470734Specific codeIrish Life Trastee Services LimitedEes undertaking as def36IE10470734Specific codeIrish Life Trastee Designated Activity CompanyEes undertaking as def37IE635400K0I18AZDMX039LEIPatform Capital Holdings LimitedEes undertaking as def38IE635400K0I18AZDMX039LEIPatform Capital Holdings LimitedEish holding company39IE635400VJENKUV94ZB87LEIVectore LimitedEish holding company36IE635400VJENKUV94ZB87LEIPatform Capital Holdings Limited<		Country	Identification code of the undertaking	Type of code of the ID of the undertaking	Legal Name of the undertaking	Type of undertaking	Legal form	Category (mutual/ non mutual)	Supervisory Authority
IE     633400NtVQODVERAJD14     LEI     Irsh Life Financial Services Limited       IE     633400X5/M2ZPAHW47     LEI     rish Life Group Limited       IE     633400K5/M2ZPAHW47     LEI     rish Life Group Limited       IE     633400K5/M2ZPAHW47     LEI     rish Life Group Limited       IE     213800K63BJ2B086T55     LEI     rish Life Group Services Limited       IE     213800K63BJ2B086T55     LEI     rish Life Haath Dac       IE     233400KF0RY 5TCRD046     LEI     rish Life Trustee Services Limited       IE     686621     Specific code     rish Life Trustee Services Limited       IE     686621     Specific code     Nultiply AL Limited       IE     721768     Specific code     Nultiply AL Limited       IE     635400K0R18AZDMX039     LEI     Platform Capital Holdings Limited       IE     635400K0R18AZDMX039     LEI     Vestorne Limited       IE     635400VG0K18AZDMX039     LEI     Platform Capital Holdings Limited       IE     635400VG0K0V942B87     LEI     Vestorne Limited       IE     635400VG0K0V40942B87     LEI     Vestorne Limited	Row			C0030	C0040	C0050	C0060	C0070	C0080
IE     633400NX6/MIZVZPAHW47     LEI     Iribi Life Group Services Limited       IE     633400ENG5B12B086755     LEI     rish Life Group Services Limited       IE     213800CK03LRQAANL691     LEI     rish Life Group Services Limited       IE     213800CK03LRQAANL691     LEI     rish Life Group Services Limited       IE     235967     Specific code     rish Life Trustee Services Limited       IE     686621     Specific code     rish Life Trustee Services Limited       IE     686621     Specific code     rish Life Wellbeing Limited       IE     686621     Specific code     Nutliply AI Limited       IF     721768     Specific code     Nutliply AI Limited       IE     633400VGN18AZDMX039     LEI     Partorm Capital Holdings Limited       IE     633400VGWKUV942B87     LEI     Partorm Capital Holdings Limited       IE     633400VGWKUV942B87     LEI     Partorm Capital Holdings Limited	28	Ш	635400NNVQODVERAJD14	ΓEI		ces undertaking as defined in Article 1 (53) of Delegated Regulation Company limited by shares or by guarantee or unlimited	r Company limited by shares or by guarantee or unlimited	Non-mutual	Non-mutual Central Bank of Ireland
IE     633400ENG5BJ2B086155     LEI     Irsh Life Group Services Limited       IE     213800CKQ3LRQAANL691     LEI     rish Life Health Dac       IE     259567     Specific code     rish Life Health Dac       IE     635400AFD6RY5TCRD046     LEI     rish Life Health Dac       IE     686621     Specific code     rish Life Wellbeing Unimted Company       IE     686621     Specific code     rish Life Wellbeing Limited       I     0470734     Specific code     Nuttiply ALLimited       IE     721768     Specific code     Nuttiply ALLimited       IE     633400VGN18AZDMX039     LEI     Platform Capital Holdings Limited       IE     633400VGN18AZDMX039     LEI     Platform Capital Holdings Limited       IE     633400VGN18AZDMX039     LEI     Platform Capital Holdings Limited	29	Ш	635400NX6YMZWZPAHW47	ΓEI		e holding company as defined in Article 212(1) (f) of Directive 2009 Company limited by shares or by guarantee or unlimited		Non-mutual N/A	N/A
IE     213800CKQ3LRQAANL691     LEI     LEI     Irsh Life Health Dac       IE     259567     Specific code     Irsh Life Trish Holdings Unlimited Company       IE     635400AFP0RY57CRD046     LEI     Irsh Life Trustee Services Limited       IE     635400AFP0RY57CRD046     LEI     Irsh Life Trustee Services Limited       IE     686621     Specific code     Irsh Life Trustee Services Limited       68     10470734     Specific code     Mutply Al Limited       71768     Specific code     Mutply Al Limited     Irstee       63<400AF18AZDMX039	30	Ш	635400ENG5BJ2BD86T55	ΓEI		ces undertaking as defined in Article 1 (53) of Delegated Regulation Company limited by shares or by guarantee or unlimited	r Company limited by shares or by guarantee or unlimited	Non-mutual	N/A
IE     29567     Specific code     Irish Life Irish Holdings Unlimited Company       IE     633400AFPORYSTCRD046     LEI     Irish Life Trustee Services Limited       IE     686621     Specific code     Irish Life Trustee Services Limited       OB     10470734     Specific code     Irish Life Witbing Limited       IE     721768     Specific code     Navgate Master Trustee Designated Activity Company       IE     635400KOR18AZDMX039     LEI     Platform Capital Holdings Limited       IE     635400KOV194ZB87     LEI     Vestore Limited       IE     651471     Specific code     Ngo Health Holdings Limited	31	Ш	213800CKQ3LRQAANL691	ΓEI	Irish Life Health Dac	Non life insurance undertaking	Company limited by shares or by guarantee or unlimited	Non-mutual	Non-mutual Central Bank of Ireland
IE     635400AFPORY5TCRD046     LEI     LEI     Irish Life Trustee Services Limited       IE     686621     Specific code     Irish Life Wellbeing Limited     I       GB     10470734     Specific code     Mutply AL Limited     I       IE     721768     Specific code     Navgate Master Trustee Designated Activity Company     I       IE     63540000R18AZDMX039     LEI     Platform Capital Holdings Limited     I       IE     635400VJGWKUV94ZB87     LEI     Vestore Limited     I       IE     651471     Specific code     Ngo Health Limited	32	Ш	259567	Specific code	Irish Life Irish Holdings Unlimited Company	Other	Company limited by shares or by guarantee or unlimited	Non-mutual	N/A
IE         866.21         Specific code         Irish Life Weilbeing Limited           GB         10470734         Specific code         Mutiply Al Limited           IE         721768         Specific code         Navigate Master Trustee Designated Activity Company           IE         035400K0R18AZDMX039         LEI         Platform Capital Holdings Limited           IE         035400VJGWKUV94ZB87         LEI         Vestone Limited           IE         651471         Specific code         Vestone Limited	33	ш	635400AFPORY5TCRD046	ΓEI	Irish Life Trustee Services Limited	Other	Company limited by shares or by guarantee or unlimited	Non-mutual N/A	N/A
GB         10470734         Specific code         Mutiply AI Limited           IE         721768         Specific code         Navigate Master Trustee Designated Activity Company           IE         635400K0R18AZDMX039         LEI         Platform Capital Holdings Limited           IE         635400K0R18AZDMX039         LEI         Vestore Limited           IE         635400K0R18AZDMX039         LEI         Vestore Limited           IE         635400K0R18AZDMX039         LEI         Vestore Limited	34	Ш	686621		Irish Life Wellbeing Limited	Other	Company limited by shares or by guarantee or unlimited	Non-mutual	N/A
IE         721768         Specific code         Navgate Master Trustee Designated Activity Company           IE         633400K0R18AZDMX039         LEI         Platform Capital Holdings Limited           IE         633400VJGWKUV942B87         LEI         Vestore Limited           IE         635400VJGWKUV942B87         LEI         Vestore Limited           IE         635407VJGWKUV942B87         LEI         Vestore Limited	35	GB	10470734			ces undertaking as defined in Article 1 (53) of Delegated Regulation Company limited by shares or by guarantee or unlimited	r Company limited by shares or by guarantee or unlimited	Non-mutual	Non-mutual Financial Conduct Authority
IE         633400K0818AZDMX039         LEI         Platform Capital Holdings Limited           IE         633400VJGWKKUY94ZB87         LEI         Vestore Limited           IE         635407JGWKKUY94ZB87         Specific code         Vgo Health Limited	36	ш	721768	Specific code	Navigate Master Trustee Designated Activity Company	Other	Company limited by shares or by guarantee or unlimited	Non-mutual N/A	N/A
IE         635400VJGWKKUV942B87         LEI         Vestore Limited           IE         651471         Specific code         Vigo Health Limited	37	ш	635400K0RI18AZDMXO39	ΓEI		cial holding company as defined in Article 212 (1)(h) of Directive 2 Company limited by shares or by guarantee or unlimited	Company limited by shares or by guarantee or unlimited	Non-mutual N/A	N/A
IE 651471 Specific code Vigo Health Limited	38	Ш	635400VJGWKKUV94ZB87	ΓEI	Vestone Limited	Other	Company limited by shares or by guarantee or unlimited	Non-mutual N/A	N/A
-	39	ш	651471		Vigo Health Limited	Credit institution, investment firm and financial institution	Company limited by shares or by guarantee or unlimited	Non-mutual	Non-mutual Central Bank of Ireland

							5	Criteria of influence			Inclusion in the scope of Group supervision	the scope pervision	Group solvency calculation
	Country	Identification code of the undertaking	Type of code of the ID of the undertaking	Legal Name of the undertaking	% capital share	% used for the establishment of consolidated accounts	% voting rights	Other criteria	Level of influence	Proportional share used for group solvency calculation	YES/NO	Date of decision if art. 214 is applied	Method used and under method 1, treatment of the undertaking
Row	C0010	C0020	C0030	C0040	C0180	C0190	C0200	C0210	C0220	C0230	C0240	C0250	C0260
28	ш	635400NNVQODVERAJD14	LEI	Irish Life Financial Services Limited	100.00%	100.00%	100.00%		Dominant	100.00%	100.00% Included in the scope	,	Method 1: Full consolidation
	ш	635400NX6YMZWZPAHW47	FE	Irish Life Group Limited	100.00%	100.00%	100.00%		Dominant	100.00%	100.00% Included in the scope		Method 1: Full consolidation
	ш	635400ENG5BJ2BD86T55	LEI	Irish Life Group Services Limited	100.00%	100.00%	100.00%		Dominant	100.00%	100.00% Included in the scope		Method 1: Full consolidation
	ш	213800CKQ3LRQAANL691	FEI	Irish Life Health Dac	100.00%	100.00%	100.00%		Dominant	100.00%	100.00% Included in the scope		Method 1: Full consolidation
	ш	259567	Specific code	Specific code Irish Life Irish Holdings Unlimited Company	100.00%	100.00%	100.00%		Dominant	100.00%	100.00% Included in the scope		Method 1: Adjusted equity method
	ш	635400AFPORY5TCRDO46	TEI	Irish Life Trustee Services Limited	100.00%	100.00%	100.00%		Dominant	100.00%	100.00% Included in the scope		Method 1: Adjusted equity method
	ш	686621	Specific code	Irish Life Wellbeing Limited	100.00%	100.00%	100.00%		Dominant	100.00%	100.00% Included in the scope		Method 1: Adjusted equity method
	GB	10470734	Specific code	Multiply Al Limited	49.70%	49.70%	49.70%		Significant	46.74%	46.74% Included in the scope		Method 1: Adjusted equity method
	ш	721768	Specific code	Navigate Master Trustee Designated Activity Company	100.00%	100.00%	100.00%		Dominant	100.00%	100.00% Included in the scope		Method 1: Adjusted equity method
	ш	635400K0RI18AZDMXO39	FE	Platform Capital Holdings Limited	100.00%	100.00%	100.00%		Dominant	100.00%	100.00% Included in the scope		Method 1: Adjusted equity method
	ш	635400VJGWKKUV94ZB87	LEI	Vestone Limited	100.00%	100.00%	100.00%		Dominant	100.00%	100.00% Included in the scope		Method 1: Adjusted equity method
39	ш	651471	Specific code	Specific code Vigo Health Limited	50.00%	50.00%	50.00%		Dominant	50.00%	50.00% Included in the scope	1	Method 1: Adjusted equity method





Irish Life Assurance plc is regulated by the Central Bank of Ireland.

ILA 17230 (REV 05-23)