

MAPS BALANCED SERIES R

Information is correct at 31 July 2021

FUND FACTS OBJECTIVE To achieve positive returns while managing the fund within its target risk level. SUSTAINABILITY Promotes environmental and social characteristics alongside other factors (Article 8 under SFDR) INVESTMENT STYLE Active & Passive Multi Strategy SIZE 3.7 billion

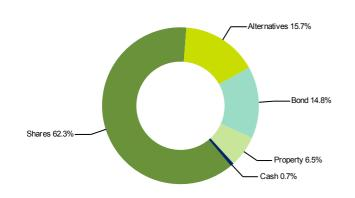
FUND DESCRIPTION

This fund is a mix of assets such as bonds, shares, property and externally managed specialist funds. It features several risk management strategies and may invest in cash from time to time. This is a medium risk fund, which aims to have a moderate allocation to high risk assets such as shares and property. The fund manager monitors and rebalances the fund regularly and may change the mix over time.

Warning: If you invest in this product you may lose some or all of the money you invest.

IRISH LIFE RISK LEVEL (IL) IL1 IL2 IL3 IL4 IL5 IL6 IL7 LOWER RISK HIGHER RISK

ASSET ALLOCATION

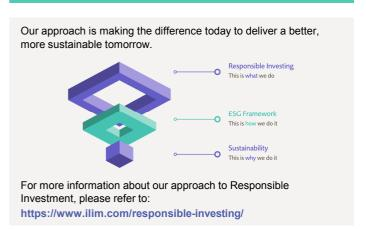


SHARES	62.3%
Global Shares	49.1%
Global Low Volatility Shares	13.2%
ALTERNATIVES	15.7%
BOND	14.8%
Emerging Market Bonds	8.4%
High Yield Bonds	4.4%
Corporate Bonds	2.0%
PROPERTY	6.5%
CASH	0.7%

TOP TEN SHARE HOLDINGS

STOCK NAME	% of FUND
APPLE INC	3.6%
MICROSOFT CORP	2.9%
ALPHABET INC	2.2%
AMAZON.COM INC	2.0%
FACEBOOK INC	1.0%
NVIDIA CORPORATION	0.9%
VISA INC	0.9%
TAIWAN SEMICONDUCTOR MANUFACTURING	0.8%
ADOBE INC	0.7%
ASML HOLDING NV	0.7%

RESPONSIBLE INVESTING



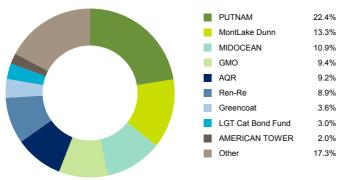
The assets in this fund may be used for the purposes of securities lending in order to earn an additional return for the fund. While securities lending increases the level of risk within the fund it also provides an opportunity to increase the investment return. External asset managers may change over time. Underlying funds or investments may be subject to incentive fees. Part of this fund may borrow to invest in property. Non euro currency exposures may be fully or partly hedged back to euro to reduce foreign currency risk. High Yield Bonds are sub-advised by an external manager.

This fund is provided by Irish Life Assurance plc and is managed by Irish Life Investment Managers Limited.

Warning: This fund may be affected by changes in currency exchange rates.

ALTERNATIVES LISTED BY MANAGER

RISK MANAGEMENT STRATEGIES





CALENDAR YEAR RETURN

	YTD
Fund	1.51%

PERFORMANCE AS AT 31/07/2021

	Since Launch	1 Month
Fund	1.51%	0.60%

Fund returns are quoted before taxes and after a standard annual management charge of 1.25%. The fund management charge and product charges will vary depending on the terms and conditions of your contract.

Launch Date (for the series used in the above performance illustration) = 23 Jun 2021; YTD = year to date; p.a. = per annum Source: Irish Life Investment Managers

Warning: Past performance is not a reliable guide to future performance.

Warning: The value of your investment may go down as well as up.

RESPONSIBLE INVESTING KEY CHARACTERISTICS

RESPONSIBLE INVESTMENT APPROACH

In line with the overall fund objective, the fund targets investment in strategies which help contribute to achieving its sustainability goals.

This involves selecting strategies which exclude or reduce exposure to companies with poorer sustainability characteristics and increasing exposure to companies with better sustainability characteristics. Sustainability characteristics are also considered in the selection of property and alternative funds.

OVERALL ESG RISK RATING

The Environmental, Social & Governance (ESG) Risk Rating measures the degree to which a company's economic value is at risk due to not considering ESG factors using a calculation of the company's unmanaged ESG risks.

Overall ESG Risk Rating Score*



ENVIRONMENTAL, SOCIAL & GOVERNANCE RISK SCORE

RISK SCORE*	FUND	MARKET BENCHMARK
Overall	20.0	21.9
Environmental	3.6	4.2
Social	9.0	9.8
Governance	7.3	7.7

*A lower score indicates a lower level of unmanaged ESG risk and potential risk to the economic value.

CARBON INTENSITY

Carbon intensity is a metric used to compare company emissions across industries. The absolute emissions is divided by total earnings with the figure expressed in tonnes of carbon dioxide equivalent per million USD of total earnings.


tCO2/Mil USD



FOSSIL FUEL

Fossil Fuel Involvement measures the percentage of earnings that companies get from thermal coal extraction, coal-based power generation, oil and gas production, oil and gas based power generation, and oil and gas related products and services.

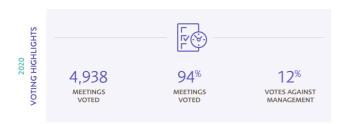
Weighted Average %



Note: ESG risk scores and carbon metrics are currently calculated for Shares only.

ACTIVE OWNERSHIP

We recognise and adhere to the principle of active ownership and exercise the right to vote on issues submitted for shareholder vote.



Our active engagement policy promotes constructive engagement with investee companies to promote strong corporate governance and effect positive change relating to identified environmental, social and governance issues



More information on our Voting and Engagement policy and activity is available here https://www.ilim.com/responsible-investing/active-ownership/

Information is correct as at 31 July 2021

Copyright © (2021) Sustainalytics. All rights reserved. This fact sheet contains information developed by Sustainalytics. Such information and data are proprietary of Sustainalytics and/or its third-party suppliers (Third Party Data) and are provided for informational purposes only. They do not constitute an endorsement of any product or project, nor an investment advice and are not warranted to be complete, timely, accurate or suitable for a particular purpose. Their use is subject to conditions available at https://www.sustainalytics.com/legal-disclaimers.

Irish Life Investment Managers are recognised internationally for their expertise, innovation and track record:

- -4 STAR AWARD IN THE IRISH LIFE PENSION FUND GRESB 2020
- -INVESTMENT MANAGER OF THE YEAR Irish Pensions Awards 2020
- -EXCELLENCE IN DC AWARDS Irish Pensions Awards 2020
- -PASSIVE MANAGER OF THE YEAR European Pensions Awards 2018

For more detailed information on all our Multi-Asset Portfolio funds, please click here: https://www.irishlife.ie/investments/maps-quarterly-update

To find out more about our fund range and to view the latest market and fund manager updates please visit: http://www.irishlife.ie